
HOW TO PRODUCE QUALITY SEEDBEDS IN YOUR HIGH RESIDUE FIELDS

Here's the one-pass second ary tillage tool for today's high acreage conservation tillage

The FC3600 Field Cultivator

GLENCOE® FC3600 FIELD CULTIVATOR

residue flow, with a rugged 6 bar main frame built to withstand years of hard use with high horsepower tractors



PRODUCING HIGHER YIELDS BEGINS WITH THE PROPER GROUNDWORK


GLENCOE® SS7200 & SS7400 SOIL SAVER®

For your primary tillage needs nothing prepares your seedbeo better than Glencoe SS7200 or SS7400 Soil Savers These one pass tillage tools feature a heavy-duty 6 x4 frame with the strength to stand up to high horsepower tractors and years of hard use


Our adjustable spring cushioned slicer gang is rock shaft mounted for optimum bearing and blade protection Choose heavy-duty rigid spring cushion or AutoReset Shanks with twisted shovels or

sweeps to match your conservation requirements For even more versatility Soil Savers have working widths that range from 6 to 21 feet

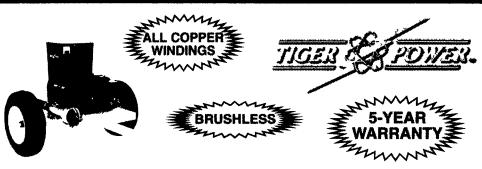
To get a closer look at the SS7200 and SS7400 Soil Savers contact your Glencoe dealer today Once you see how easy it is to build the optimum seedbed you'll wonder why you didn't purchase a Soil Saver sooner



Gléncoe



Generators



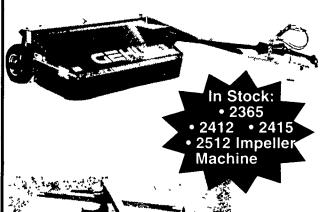
12 KW - 100 KW Units Available Buy Now, Don't Wait Til The Lights Go Out!

2109 Windrow Merger **IN STOCK**

Maximize the capacity of your fortune has saving with the Gehi 2109 Windrow Merger. The Windrow Merger combines multiple windrows that saving you time and money by making fewer tripe around the field. And it comes to you with all the great features and benefits you expect from Gehi ...



.. DISC CONDITIONERS



Conditioning Rolls

10'3" Cut **Conditioning Rolls** 11'7" Cut

Conditioning Rolls 11'10" Cut Impeller Conditioner

15'1" Cut **Conditioning Rolls** 17'9" Cut

Conditioning Rolls

TI ATT

• Three-point flotation support • Full-width skid shoes protect the cutterbar

• Simple drive system for more reliability • Easy change from windrow to swath Cutterbar is fastened to a heavy-duty tubular main frame

Lebanon Valley Implement Co., Inc. 700 E. Linden St., Richland, PA 17087 717-866-7518

PENTA VERTICAL



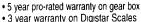


Vertical Mixers

Models 2400, 3000, 4100, 5600 6700, 8000 & 11000 Available

Call us for Demo and Pricing.





- Stainless steel conveyor trough
- Extra heavy duty frame
- 46 wide door
- 4 16 ply tires
- Epoxy paint
- Excellent Clean Out
- Made from North American Steel Easy loading with skid loader



Farmco Cattle Feeders

2-Wheel Models In Stock

> 16 ft. \$725

> 20 ft. \$785



Model 424 With Front Dolly Wheels 24 ft. Long

Sale Price **\$1,145**

Headlock Units Round' **Available** Bale **Feeders** 16 & 20 Also **Foot** Available [Models In Stock

Call For Prices On Different Sizes And Styles



EBANON VALLEY IMPLEM COMPANY, INC.

700 EAST LINDEN STREET, RICHLAND, PA 17087

Monday - Friday 7:30-5 Saturday 7:30-12

717-866-7518

EMAIL sales@lebanonvalleyimplement.com See our Equipment at: www.ironweb.com/lebanonvalley













