### Virginia Livestock **Auction Summary**

Richmond, Va. November 25, 2003

Report Supplied By USDA

NORTHERN VIRGINIA LIVESTOCK AUCTIONS — Summary including Fredericksburg, Front Royal, Rockingham, Shenandoah, Staunton and Winchester for Nov. 17-22. Feeder Cattle: 1897 (Steers 546; Holstein Steers 67; Heifer 640; Bulls 644).

Feeder Steers: Medium and Large 1: 200-300 lbs 116.00; 300-400 lbs 94.00-117.00; 400-500 lbs 90.00-110.00; 500-600 lbs 88.75-108.00; 600-700 lbs 90.00-104.75 few 81.00- 86.00; 700-800 lbs 90,00-107.50 few 82.50; 800-900 lbs 82.50; 900-1000 lbs 85.00- 95.50 few 75.00. Medium and Large 2: 300-400 lbs 90.00-116.00 few 78.00; 400-500 lbs 80.00- 94.50; 500-600 lbs 73.50-88.00; 600-700 lbs 73.00- 87.00; 700-800 lbs 75.00- 98.00; 800-900 lbs 78.00- 81.00. Medium and Large 3: 400-500 lbs 69.00; 500-600 lbs 59.00; 600-700 lbs 63.00. Small 1: 300-400 lbs 90,00-103.00 few 69.00- 70.00: 400-500 lbs 55.00- 70.00; 500-600 lbs 71.00.

Holstein Steers: Large 2-3; 200-300 lbs 85.00; 300-400 lbs 61.00- 83.50 ; 400-500 lbs 75.00; 500-600 lbs 66.75- 76.00; 600-700 lbs 72.50; 700-800 lbs 74.00; 800-900 lbs 50.00- 57.50; 1000-1100 lbs 55.00- 64.50.

Feeder Heifers: Medium and Large 1 200-300 lbs 93.00; 300-400 lbs 89.50-105.50 few 80.00- 81.00; 400-500 lbs 85.00-100.50 few 77.50- 82.00; 500-600 lbs 75.00- 91.75; 600-700 lbs 76.00- 92.00 few 71.00; 700-800 lbs 76.00-86.00; 800-900 lbs 79.50- 83.00. Medium and Large 2: 200-300 lbs 90.00- 92.00; 300-400 lbs 80.00- 90.50; 400-500 lbs 71.00- 88.00; 500-600 lbs 71.00- 81.00; 600-700 lbs 65.00- 76.00; 700-800 lbs 70.00- 75.00; 800-900 lbs 70.00-78.25. Medium and Large 3: 300-400 lbs 69.00; 400-500 lbs 63.00- 71.50; 600-700 lbs 49.00-57.00. Small 1: 200-300 lbs 73.00; 300-400 lbs 80.00- 84.00 few 58.00; 400-500 lbs 69.50- 71.00; 500-600 lbs 61.00- 76.00; 600-700 lbs 65.00; 700-800 lbs 58.00-65.00; 800-900 55.00.

Feeder Bulls: Medium and Large 1: 200-300 lbs 97.00-133.00: 300-400 lbs 93.00-120.00: 400-500 lbs 89.00-113.00 few 86.00; 500-600 lbs 85.00- 98.00; 600-700 lbs 65.00-83.00; 700-800 lbs 70.00- 77.00; 800-900 lbs 65.00- 69.00; 900-1000 lbs 61.50-65.50. Medium and Large 2: 200-300 lbs 86.00- 99.00; 300-400 lbs 86.50-96.00; 400-500 lbs 78.50-91.00; 500-600 lbs 70.00- 83.00; 600-700 lbs 69.50-75.50; 900-1000 lbs 49.50-56.00. Medium and Large 3: 500-600 lbs 68.00.

Feeder Bulls: Small 1: 400-500 lbs 58.00-75.00; 500-600 lbs 58.00- 71.00; 600-700 lbs 59.00- 66.50; 800-900 lbs 42.00- 51.00.

Slaughter Cattle: 672 (Heifers 3; Cows 612; Bulls 57).

Slaughter Heifers: Choice 2-3. 1000-1200 lhs 95.00- 98.00.

Slaughter Cows: Breakers 75-80% Lean 850-1200 lbs; 40.00- 54.00; 1200-1600 lbs: 44.00-56.00, High Yielding 48.00- 62.00. Boners 80-85% Lean: 800-1200 lbs 38.50- 53.75: 1200-2000 lbs 40.00- 53.75 few 60.00, High Yielding 42.00- 63.50. Lean 85-90%:850 lbs and under 37.00- 47.00; 850 lbs and over 35.00-48.00.

Slaughter Buils: YG 1-2: 1000-1500 lbs 45.50-56.00, High yielding 52.00- 59.75; 1500-2500 lbs 47.00- 58.75 few 61.00- 64.25, High Yielding 52.00-64.00

Cows Returned To Farms: 106 head.

1050-1600 lbs: Mostly Medium and Large 1. 4-10 years old bred 3-7 months 45.00-59.00 per cwt. 855-1490 lbs: Medium and Large 1 few 2: 6 years to aged bred 2-8 months 350.00-660.00

Cows With Calves At Side: 8 head. 775-1275 lbs: Medium and Large 1, 5 years to aged with calves 85-315 lbs 440.00-830.00 per pair. Calves Returned To Farm: 76 h

Holstein Bulls: 70-100 lbs 25.00- 95.00 per head; 100-200 lbs 69.00-108.00 per cwt.

Sheep: 231 (Slaughter Lambs 128; Feeder Lambs 86: Slaughter Ewes 17).

Slaughter Lambs: Old Crop Wooled Choice and Prime 1-2: 90-110 lbs 106.75; 110-130 lbs 100.50. Choice, Few Prime 2-3: 90-110 lbs 95.75-113.00: 110-130 lbs 105.25. Few Choice 1-2: 60-90 lbs 112.00. Feeder Lambs: Old Crop Wooled: Medium and Large 1-2: 40- 60 lbs 100.50; 60- 90 ibs 104.75-112.00; 90-110 ibs 104.50. Small and Medium 1-2: 60-90 lbs 107.50-116.00. Slaughter Ewes: Choice 2-4 40.50: Good 2-4 46.00 Utility 1-3 42.00.

Goat: 7 head, Bucks: 100-150 lbs 78.00 per head. Does: 70-100 lbs 65.00 per head.

#### Cattle On Feed 3 Percent Higher Washington, D.C.

November 21, 2003

Report Supplied By USDA/NASS Cattle and calves on feed for slaughter market in the United States for feedlots with capacity of 1,000 or more head totaled 11.0 million head on November 1, 2003. The inventory was 3 percent above November 1, 2002 but 7 percent below November 1, 2001.

Placements in feedlots during October totaled

2.78 million, 16 percent above 2002 and 3 percent above 2001. Net placements were 2.68 mil-

During October, placements of cattle and calves weighing less than 600 pounds were 1.02 million, 600-699 pounds were 796,000, 700-799 pounds were 508,000, and 800 pounds and greater were 454,000.

Marketings of fed cattle during October totaled 1.86 million, 6 percent below 2002 and 2 percent below 2001.

Other disappearance totaled 101,000 during October, 20 percent above 2002 and 49 percent above 2001.

## **Weekly Meat Production Under Federal Inspection**

WASHINGTON, D.C., Nov. 21 - (USDA-NASS) - Total red meat production under federal inspection for the week ending Saturday, Nov. 22, was estimated at 881.3 million lbs, according to the USDA's Agricultural Marketing Service. This was 1.6 percent lower than a week ago and 5.8 percent lower than a year ago. Cumulative meat production for the year to date was 1.2 percent lower compared to the previous year.

### **MEAT PRODUCTION (million pounds)**

	(excludes condemned)							
Week Ending	(1) Beef	Calf/Veal	Pork (2)	Lamb/Mutton	Totals (3)			
22-Nov-03	446.7	3.5	427.0	4.1	881.3			
15-Nov-03	442.4	3.4	4417.8	4.2	867.8			
Change:	1.0%	2.9%	2.2%	-2.4%	1.6%			
23-Nov-02	519.8	4.0	407.1	4.2	935.1			
Change:	-14.1%	-12.5%	4.9%	-2.4%	-5.8%			
2003 YTD:	23,572.4	163.4	17,489.9	170.7	41,396.4			
2002 YTd:	24,171.9	168.8	17,789.9	186.6	1,907.3			
Change:	-2.5%	-3.2%	0.6%	-8.5%	-1.2%			

- 1- Previous week estimates may be revised. Year ago data are actuals.
- 2- Excludes lard.
- 3- Totals may not add due to rounding. 2003 totals are subject to revision.

	,			
	LIVES	TOCK SLA	UGHTER (1	head)
Week Ending	Cattle	Calves/Veal	ers Hogs	Sheep/Lambs
22-Nov-03	607,000	18,000	2,141,000	59,000
15-Nov-03	601,000	18,000	2,097,000	60,000
Change:	1.0%	0.0%	2.1%	-1.7%
23-Nov-02	684,000	22,000	2,050,000	63,000
Change:	-11.3%	-18.2%	4.4%	-6.3%
2003 YTD:	31,598,000	876,000	88,417,000	2,537,000
2002 YTD:	31,784,000	905,000	88,555,000	2,772,000
Change:	-0.6%	-3.2%	-0.2%	-8.5%
***************************************	AV	ERAGE W	EIGHTS (1)	os.)
Week Ending	: LIVE:	Cattle Cal	ves/Vealers	Hogs Sheep/I

Week Ending: LIVE:		Cattle	Calves/Vealers	Hogs	Sheep/Lamb
22-Nov-03	Estimate	1236	316	269	139
15-Nov-03	Estimate	1233	308	269	138
23-Nov-02	Actual	1264	302	269	136
DR	ESSED:				
22-Nov-03	Estimate	740	196	200	70
15-Nov-03	Estimate	740	191	200	70
23-Nov-02	Actual	764	186	200	68

#### PERCENTAGE OF TOTAL SLAUGHTERED BY CLASS **HOGS**

İ	Wk.Ending	Steers	Heifers	Cows Bull	s/Stags Barrows/Gi	lts Sows	Boars/Stags
ı	08-Nov-03	45.4%	31.7%	20.7% 2.	1% 96.9%	2.8%	0.2%
	09-Nov-02	46.5%	34.0%	17.9% 1.	6% 96.6%	3.2%	0.2%

#### Confirmed Sales: 186,347; Week Ago: 102,659; Year Ago: 216,465 LIVE FOB BASIS SALES - Beef Breeds: SLAUGHTER STEERS: Head Weight Price Avg. Range Range Weight Price Count 98.00-102.00 Over 80% Choice 1,149 1175-1400 1,327 99.79 65-80% Choice 5,207 1000-1400 95.00-103.50 1,304 99.21 94.00-104.50 35-80% Choice 38,591 1085-1450 1,249 97.92 0-35% Choice 12,003 1075-1400 96.00-104.00 1,208 97.90 56,950 1000-1450 94.00-104.50 1,247 98.07 TOTAL all grades SLAUGHTER HEIFERS: 1,252 Over 80% Choice 911 1150-1380 99.00-101.00 99.69 65-80% Choice 3,313 1075-1300 95.45-100.00 1,175 98.86 35-65% Choice 40,371 975-1325 95.00-102.00 1,120 98.08 0-35% Choice 2,475 1060-1235 97.00- 98.25 1,126 97.95 TOTAL all grades 95.00-102.00 47,070 975-1380 1,127 98.16 **DELIVERED BASIS SALES - Beef Breeds:** SLAUGHTER STEERS: Over 80% Choice 747- 913 156.00-160.50 157.64 707-1350 65-80% Choice 6,974 155.00-160.00 845 157 59 35-65% Choice 12,596 678-1350 153.00-162.50 843 157.33 0-35% Choice 90 725- 750 152.00-153.00 738 152.50 TOTAL all grades 20,297 678-1350 152.00-162.50 843 157.41 SLAUGHTER HEIFERS: 158.00-160.00 159.75 Over 80% Choice 264 713-835 795 65-80% Choice 5,090 609-870 157.00-160.00 759 158.06 35-65% Choice 8,257 650-819 152.00-160.00 740 157.49 0-35% Choice TOTAL all grades 13,881 609-870 152.00-160.00 748 157.74 WEEKLY WEIGHTED AVERAGES: Avg. Weight Avg. Price This Week: Head Count Live Steer 1,247 98.07 56,950 1,127 98.16 Live Heifer 47,070 157.41 **Dressed Steer** 20,297 843 **Dressed Heifer** 13,881 748 157.74 <u>Same Period Last Week:</u> 29.286 1,267 100.57 Live Steer 19.016 1,153 100.56 Live Heifer 160.51 Dressed Steer 15.083 812 Dressed Heifer 17,624 724 159.55 <u>Same Period Last Year:</u> 66,059 Live Steer 1.267 71.24

62,854

25,954

18,774

1,162

852

778

Five-Area Weekly Average Direct Slaughter Cattle

St. Joseph, Mo., November 24, 2003 - USDA Market News Service

Sales in Texas/Oklahoma; Kansas; Nebraska;

Colorado; and Iowa/Minnesota Feedlots for

Week Ending Sunday, November 23, 2003

START WITH THE BEST! **POURED** CONCRETE WALLS You get about 40% more concrete for your dollar with a poured, solid concrete basement

A poured solid concrete basement weighs about 50 lbs. more per cubic foot! Far denser. What's more, poured solid concrete walls are monolithic ...there are no joints!

This is why laboratory tests show poured, solid concrete basements have many times the flexural and compressive strength to withstand the side and down pressures caused by earth, wind, water and building loads and the material density to resist water

Best of all, thanks to modern and efficient construction techniques, poured, solid concrete basements are competitively

# **Solid Concrete For:**

• Manure Pit Walls

as compared to a hollow core block

- Hog House Walls
- Barnyard Walls Chicken House Walls Retaining Walls
- House Foundation Walls
- Silage Pit Walls
- Cistern Walls
- Concrete Decks Concrete Pit Tops

# Balmer Bros.

**CONCRETE WORKS, INC.** Invest in Quality - It will last a lifetime. 243 Miller Road Akron, PA 17501 (717) 733-0353 6 30 Á M -3 30 P.M (717) 859-2074

Live Heifer

Dressed Steer


**Dressed Heifer** 




71.32


111.47

111.96









 Separators with stackers
Pumps
Flash Valves
Double Screen Spectators And many more waste handling products. Call for details.

Lessonseeminesonnessonnesonnessonnes



VAN DALE' Silo Unloaders

VAN DALL WASTE HANDLERS

**Manure Equipment** 





Silo Unloaders & Feeding Equipment



**Parts** 



Service