**EQUIPMENT** 

## TRACTOR **REPAIRS**

- We Have Experienced Ford Tractor Mechanics That Specialize In Ford Tractor Repairs -
- We <u>Specialize</u> In Any Size Ford Tractors And Have Since 1921
- We Specialize in Select-O-Speed Ford Transmissions
- Call For Quotes

1-800-309-FORD (3673)



# KELLER BROS.

**RD 7 Box 405** 

LEBANON, PA

Case IH 8830 SP Hydrostatic 12' Haybine Cummins Diesel, 1600 Hours, AC, New Tires, Excellent Condition \$15,000 OBO

## TRACTOR SERVICES

814/448-2260

John Deere Massey Ferguson **Our Specialty** Rebuilding Restoring

### **GLICK ENGINES**

717-656-4842 208 Forest Hill Rd . Northwest of Leola

## NOTICE **EXTENDED PARTS DEPARTMENT STORE HOURS EFFECTIVE MONDAY, APRIL 7, 2003**

To Better Serve You During The Busy Planting Season

APRIL – MAY – JUNE Mon., Tues., Thurs. & Fri. 7am-8pm Wed. 7am-6pm; Sat. 7am-3pm



Fax 717-626-0996

133 Rothsville Station Rd. P.O. Box 0395 Lititz, PA 17543-0395

(717) 626-4705 1-800-414-4705



Farm Plan

# **Set Your Sights** n Sunflower

The One To Own

**MAXIMIZE YOUR SEEDING PERFORMANCE WITH** A SUNFLOWER HIGH PERFORMANCE DRILL FROM **BINKLEY & HURST BROS. INC.** 



### **1000 SERIES DISKS**



- Narrow Transport
- 1-3/4" Axle Shafts
- 8-1/2" Spacing for Optimum Cutting/Conditioning
- "No-Grease" Lift System
- Self-Leveling Hitch
- 10' 35' Working Width

### **5000 SERIES CULTIVATORS**



- 5 Bar Frame 139" Front to Rear 5/8" x 1-3/4" Shanks - 190# Point Pressure
- Super-Strength Frame &
- Undercarriage Single Point Depth Stop
- **Heavy Hitches**
- \* 18' 37' Working Width

Ask About 3 Year Warranty!

Fax 717-626-0996

133 Rothsville Station Rd. P.O. Box 0395


Lititz, PA 17543-0395 (717) 626-4705 1-800-414-4705



## BINKLEY & HURST BROS. INC. - YOUR AUTHORIZED GEHLAGRI-LOADER DEALER Model AL-730 Telescopic Loader

**BINKLEY & HURST BROS. INC., YOUR** GEHL AGRI-LOADER DEALER Model AL-730 Telescopic Loader

Do More with Gehl's New Agri-Loader™ Telescopic Loader



Looking for a better way to attack trench silos? Agri-Loader™ is the answer In fact, it's the solution for all your material handling needs.

GEHL.

We stock and sell Gehl Silage Mill Attachments for all your loader needs.

With a Gehl, you don't cut, just loosen! Get a GEHL from Binkley & Hurst Bros.

Optional Attachments Available! Cleanly shave hard-packed bunkers



The "Bunker Buster" incorpo rates a spinning cylinder with a series of replaceable, mounted picks, the same tungsten-carbide picks used to mill asphalt and concrete roadways prior to resurfacing



The "Bunker Bucket's" heavyduty pics and large capacity bucket allow silage to be shaved, scooped and transferred in minutes

Optional front axle differential lock is controlled by a button on the end of the transmission selector.

From transmission and temperature to turning and leveling, the Gehl Agri-Loader

puts you in complete control. Quickly access conveniently placed switches and gauges for accurate results while confidently performing joystick maneuvers

middle for neutral and down for reverse. Choose from one of four speed ranges by simply twisting the transmission selector The unit will automatically shift up to the desired gear This feature gives you complete control and helps prevent needless wear on the trans

TRANSMISSION SELECTOR. Combines directional

and speed selector functions. Select up for forward,


JOYSTICK CONTROL. Allows you to operate with confidence by and attachment control with a single, multi-direc-




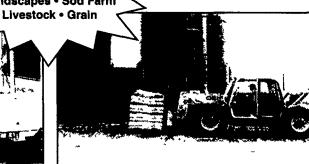




Maneuvering is easy with a tight 12'2" turning radius. Choose from hydra power 4-wheel, 2-wheel or 4-wheel crab-type steering.







- "Industry Exclusive" Maximum Bucket Capacity of 3 cu yd
- "Industry Exclusive" Breakout Force of 11,000 lb
- "Industry Exclusive" Maximum Forward Reach Capability of 16 ft 11 in
- "Industry Exclusive" Low Machine Height Profile
- "Industry Exclusive" 57 cu/ft Enclosed Cab with Heater and Lockable Storage Compartment
- "Industry Exclusive" 115 HP Turbo Diesel Engine
- "Industry Exclusive" Frame Leveling System, 20 Degrees Total
- . Maximum Lift Capacity of 7,000 lb
- Maximum Lift Capacity at Maximum Forward Reach of 3,000 lb
- Parallel Lift System
- · 4 Speed Powershift Transmission Capable of
- A Tight 146" Outside Turning Radius
- A Limited Slip Front Axle
- Internal Wet Disc Service Brakes with SAHR Park
- Side Mounted Engine for Greater Serviceability
- Common Lock Vandalism Package

133 Rothsville Station Rd. P.O. Box 0395 Lititz, PA 17543-0395 7) 626-4705 1-800-414-4705 Fax 717-626-0996

