THE GRAIN OF OUR ECONOMY:

Five-Area Weekly Average Direct Slaughter Cattle

St. Joseph. Mo.: December 16, 2002 – USDA Market News Service Sales in Texas/Oklahoma, Kansas Nebraska Colorado, and Iowa/Minnesota Leedlots for

Week Ending Sunday, December 15, 2002

Confirmed Sales 169 746 Week Ago 145 553 Year Ago 177 102 LIVE FOB BASIS SALES - Beef Breeds:

SEAUGHTER STE	SEAUGHTER STEERS					
	#Head	Wt Range	Price Range	Av. Wt	Av. Price	
Over 80% Choice	1 993	1175 1425	69 00-73 00	1 348	71 92	
65-80% Choice	5 528	1235-1425	70 00-74 25	1 354	72.40	
35-65% Choice	38 602	1100-1440	70 00 73 50	1 270	72 66	
0-35% Choice	1 692	1150-1350	71 00-73 00	1 227	72 39	
TOTAL all grades	47,815	1100-1440	69.00-74.24	1,282	72.59	
SLAUGHTER HEI						
Over 80% Choice	3 825	1175-1375	70 50-73 00	1,281	72 23	
65-80% Choice	7,789	1100-1425	70 00-73 50	1 229	72 46	
35-65℃ Choice	37 187	1025-1350	71 00-73 50	1 143	72 73	
0-35% Choice	55	1080-1150	72 00-73 00	1,149	72 02	
TOTAL all grades		1025-1425	70.00-73.50	1,167	72.65	
DRESSED DELIV		<u> ASIS - Beef l</u>	<u>Breeds:</u>			
SLAUGHTER STE						
Over 80% Choice	2 109	639-880	112 00-115 00	849	113 87	
65-80% Choice	16,030	740-960	112 00-116 00	874	114 04	
35 65% Choice	13,003	700-950	112 00-116 00	844	114 39	
0-35% Choice	45	918	113 00	918	113 00	
TOTAL all grades		693-960	112.00-116.00	860	114.17	
SLAUGHTER HEI	FERS					
Over 80% Choice	1,464	750-839	113 00-115 00	792	114 96	
65-80% Choice	7,186	680-925	112 00-115 00	785	114 43	
35-65% Choice	13 553	712-857	112 50-115 00	772	114 49	
0-35% Choice						
TOTAL all grades	22,203	680-925	112.00-115.00	777	114.50	
WEEKLY WEIG	GHTED	AVERAGE	<u>S</u> :			
	Н	ead Count	Av Weight	Av Price		
Live Steer		47,815	1,282	72 59		
Live Heifei		48,856	1,167	7:	2 65	
Dressed Steer		31,187	860	114	4 17	
Dressed Heiter		22,203	7 77	11.	4 50	
Week Ago Weighted Averages:						
Live Steer		44,089	1,270	7	3 42	
Live Heifei		37 409	1,173	7.	3 59	
Dressed Steer		24 797	852	111	5 49	
Dressed Heiter	Dressed Heiter		770	115 54		
Year Ago Weighted	l Average	:5:				
Live Steer		46,762	1 291	6.	2 78	
Live Heifer		35 759	1 162	6	3 00	

Southern & Eastern Direct Feeder Pigs

Columbia, S.C. December 13, 2002 Report Supplied by USD A

Southern And Lastern US Direct FOB Feeder Pig Report Weekly summary of prices FOB farm basis, week ended Dec 13 Receipts 55,122 last week 21,789 Compared to last week carly weaned pigs and 40-50 pound feeder pigs 2 4 00 higher Demand good for heavy offerings Rcceipts include 49,242 head shipped to Iowa and Central US Also receipts include an estimated 41% formulated

PIGS, FARLY WEANED 10 LB BASIS, estimated 50-54% lean value. Lot size 250 head or less 810 head, 24 00-34 00, wtd avg price 30.25; lot size 250-750 2,166 head, 28 00-34.08, wtd avg price 32.40, lot size 750 or more 27,250 head, 30 73-40 00 wtd avg price price 34.22 Total Composite: 30,226 head, 24 00-40 00, wtd avg. price 34 02

PIGS, 40 LB BASIS, estimated 50-54% lean value Lot size 250-750: 3,366 head. 40.00-46.50, wtd avg price 45 11; lot size 750 or more 6,965 head, 36.50-47 50, wtd. avg. price 45.33 Fotal Composite 10,331 head, 36 50-47.50, wtd avg. price 45 26.

PIGS, 45 I B BASIS, estimated 50-54% lean value Lot size 250 head or less. 160 head. 44 15, lot size 750 or more 9,400 head, 53 00-56 33, wtd avg price 54 02 Total Composite, 44 15-56 33, wtd avg price 53.86

PIGS, 50 LB BASIS, Fstimated 50-54% lean value: Lot size 250 head or less: 180 head, 42 00; lot size 750 or more: 2,000 head, 43 00-37.00, wtd. avg price 45.00. Total Composite 2,180 head, 42 00-47 00, wtd avg 44 75

PIGS, 55 LB BASIS, Estimated 50-54% lean value Lot size 750 or more: 2,825 head, 60.00-61 00, wtd avg price 60.58.

•rices are quoted on a per head basis "picked up" at the sellers farm in NC, SC, GA, TN, KY, AI, MS, AR, MO, TX, OK, KS, IN, OH, MI, PA, CO, UT, and

WY Prices do not include freight or broker fees. Many lots of 40-60 weight pigs sold with a 25-40 per pound slide Also, some lots of early weaned pigs have a 1 00 per pound sliding value adjusted from a 10 pound basis. Larly weaned pigs under

Estimated lean value is projected to base slaughter weights with normal confinement feeding conditions. This report does not cover any trades which include profit/loss share agreements or any other form of shared or retained ownership agreements

State Graded **Feeder Pig Sale**

Carlisle I ivestock Market, Inc. Sale Reported by PDA Friday, December 13, 2002 RFSULTS ON 1316 PIGS.

TREND COMPARED WITH THE LAST SALF, FFFDER PIGS WERE **FXTREMELY ACTIVE, 1281 HEAD OUT OF 1316 PIGS WNE TO SLAUGH-**TER FOR THE UPCOMING HOLIDAY DEMAND. ALL PIGS WERE SOI D BY THF HUNDRED WEIGHT.

US+N1-2: 20 HEAD 21-22 LBS. 206 00-232.00; 92 HEAD 25-29 LBS. 120.00-165.00, 42 HEAD 44-49 LBS. 101.00-122 00; 161 HEAD 50-69 LBS. 78.00-107.00, 97 HFAD 70-83 LBS. 68.00-81.00; 120 HEAD 98-120 IBS

US+N2: 20 HEAD 18-23 LBS. 200.00-221.00, 7 HEAD 28-30 IBS. 134 00-135 00, 135 HEAD 32-41 LBS. 114 00-127 00; 71 HEAD 44-49 LBS. 100.00-110.00, 80 HEAD 52-60 LBS. 76.00-101.00; 41 HEAD 65-69 LBS 66 00-83.00; 9 HEAD 71-79 LBS. 80.00, 27 HEAD 96 LBS. 58 00.

US+N2-3: 97 HEAD 27-45 LBS 100 00-131 00

AS IS. 64 HEAD 28 LBS 99 00, 31 HFAD 55-75 LBS 60.00-74 00, 16 HFAD 108 LBS, 48 00

BOARS 34 HEAD 20-57 LBS. 70.00-160 00.

NEXT STATE GRADED FEEDER PIG SALF JAN 10, 2003 RECEIVING 7-10:30 A M SALF TIME 1 P M

Eastern Corn Belt Direct Hogs Des Moines, Iowa December 17, 2002

Report Supplied By USD A FASTERN CORN BELT DIRECT DAILY HOGS, for Tuesday, Dec. 17 as of

CURRENT VOLUME TODAY Producer Sold Negotiated Actual 21,286, Other Market Formula 2,849, Swine or Pork Market Formula 33,710, Other Purhase Arrangement 16,485, Packer Sold (All purchase types) Actual today 246

NEGOTIATED PURCHASES (Including packer sold) BARROWS AND GILTS 17,805 head Compared to prior day's close, uneven, mostly 50 higher Base Market Hog, 185 lb Carcass Basis, Plant Delivered (9-1 1 inch backfat, 6 sq in loin/2 0 depth) Range \$37.50 - 44.75,

wtd avg \$42 16 5 Day rolling Average Market Hog (measurements based on slaughter data submitted) 194 68 lb carcass based, plant loin/2.23 inch loin depth) FFLI: 50.50%, price range: \$41.34 - 48.25

Purchase volume by state of origin: Alabama 1,197; Delaware 40; Georgia 982, Illinois 23,651, Indiana 18,526; Kentucky 1,738; Maryland 134, Michigan 6,014, Mississippi 1,201; New York 703; North Carolina 6,997; Ohio 9,994; Pennsylvania 3,480, South Carolina 801, Tennessee 1,667; Virginia 130, Wisconsin 2,780.

Eastern Cornbelt Direct Feeder Pig Weekly Springfield, Ill. December 13, 2002

Report Supplied By USDA
Eastern Corn Belt Direct Feeder Pig


Weekly Summary (includes pig prices on negotiated, contract and formula basis) — FEEDER PIGS Total receipts: 10,177, negotiated 20,821; last week 14,026 Trends: SEW 10 lb pigs traded steady and feeder pigs sold steady to 2.00 higher on a light test Trading activity was moderate for light to moderate offerings

‡FOB Eastern Cornbelt - Illinois, Indiana, Ohio, Michigan. Receipts: 6,677; last week 12.521

EARLY WFANED PIGS, 10 LB BASIS, estimated 50-54% lean value. Lot size 250-750 1,067 head, 32.95-33.60, wtd avg. price 33 30; lot size 750 or more: 5,430 head, 30.73-36.00, wtd avg. price 33 28. Total Composite: 6,467 head, 30 73-36 00, wtd. avg. price 33.28

PIGS, 50 LB BASIS, Estimated 50-54% lean value. Lot size under 250, 180 head, 42.00

. FOB prices quoted on per head basis "picked up" at sellers farm, prices do not include freight



40 563

31 797

HEAVY DUTY UBES

THURSDAY, DEC. 26 to TUESDAY, DEC. 31, 2002





Dressed Steer

Diessed Heifer

Drums (55 gal)

834

755

100.95

101.05

\$299.00 **Dieselall Plus 15W40 Blue Hydraulic Plus** \$245.00 **Universal Tractor Fluid** \$282.00


10% CASH & CARRY DISCOUNT

- WHILE SUPPLIES LAST



Pails (5 gal)

\$35.95 Dieselali Plus 15W40 **Blue Hydraulic Plus** \$27.19 **Universal Tractor Fluid \$32.95** 10% CASH & CARRY WHILE SUPPLIES LAST



Grease (case of 10 tubes)


Heavy Duty Lithium \$14.95

Pyroplex Red \$15.95 **Pyroplex Blue** \$25.95

10% CASH & CARRY DISCOUNT

WHILE SUPPLIES LAST





the state of the s



717-738-7350 50 WOODCORNER ROAD, LITITZ, PA 17543 PO Box 300, EPHRATA, PA 17522