
Pick Your Next Team Member From This Awesome Dingo® Crev



A Powerful Dingo Crew, Ready to Work for You

Now you can choose the Dingo that best meets your needs. All of our machines offer incredible hydraulic power, 360° visibility, great operator mobility, confined area maneuvering and a quick-attach system that lets you swap most attachments in under a minute.


The original Dingo 222 is our simple chain drive model. Its reliable air-cooled Kohler® gas engine brings you all the power you

need at a lower cost. Kohler has a two year warranty too.


Step up to the Dingo 322 and realize the benefit of 4-Paw™ independent 4 wheel drive coupled with dual gas tanks to power you throughout the day. Prefer diesel? There's the Dingo 320-D, also with 4-Paw drive, powered by a long life Kubota 20 hp engine that's backed by a solid 2 year warranty.

Then there's the Dingo TX 420. If you're looking for the power of a track drive, this one's been exclusively designed to excel under the demanding conditions you expect from Dingo. It's equipped with a powerful 4-pump hydraulic system that lets you simultaneously operate the loader, attachment, traction and auxiliary drives for increased operator efficiency, yet it's amazingly easy to operate.

SWAP MOST ATTACHMENTS IN UNDER ONE MINUTE







OVER 45 DIFFERENT ATTACHMENTS TO CHOOSE FROM

DISTRIBUTED BY

KERRY LAWN & GARDEN EQUIPMENT CENTER

5220 East Trindle Road Mechanicsburg, PA

717-697-3366

Serving Central Pennsylvania, Adams, Cumberland, Dauphin, Lebanon, Perry and York Counties

PHILADELPHIA TURF CO.

4049 Landisville Road Doylestown, PA

215-345-7200

Serving Eastern Pennsylvania, Southern New Jersey, New Castle County Delaware

- CALL FOR A FREE DEMO -

2815