

izes 10' to 17' Available





ns can be used in combination to make the s. Draw bars are available in 4' to 18' widths.



han the "Best Seller" Model 430 For The Larger Herd

el Capacity

de Kit Available To Increase The Capacity On All

etter Feeders"



ed Feedsaver Design on Schuler "Better 's" extends the elevator chain back under the pron. This keeps feed loss between the elevator or apron to an absolute minimum. Floor flights ped by chain lifters in order to clean apron of material that may be lost due to floor apron ack. Elevator chain sweeps across the bottom of n, keeping it clean.




The reliable standard of the industry



er Master

mounting holes for bolting unit securely to a cement pad

Open water encourages drinking... Fast and easy to clean



WaterMaster 90 Part No 16467

WaterMaster 54 Part No. 16542

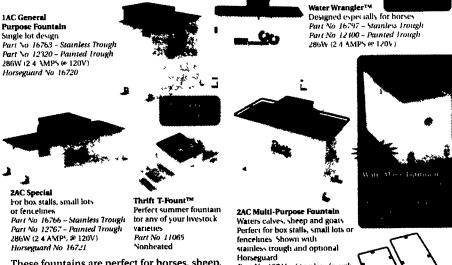
Kitchie Thrift's

Cool water in the summer & free-flowing in the winter.



Model CT1 One-Drink Part No. 16271

for unique applications



These fountains are perfect for horses, sheep, goats and exotics in small pens indoors or out.

Part No. 12295 - Painted Trough
Heavy-duty steel and galvanized steel construct
286W (2 4 AMPS @ 120V) tion with our powder-coated baked-on finish resist corrosion, even stainless steel hold downs.

Part No. 16741 - Stainless Trough Horseguard - Part No 16721

to protect your animal

Part No. 16720 for 140



RYDER SUPPLY

529 Falling Spring Road P.O. Box 219 Chambersburg, PA 17201-0219 Phone 717-263-9111