BUILDINGS AND **SUPPLIES**

\$ WHOLESALE \$ CANDA CARINA

1/2" to 8" 2 1 2 1 2 1 6 8"

Prime, secondary, structure pipe Farmers, Manufacturers, Fabrication Will Cut To Your Size Needs –

STEEL TUBING 2"x4" Rect 11/2" Sq 21/2" Sq 4"x4" Sq 3"x3" Sq 3"x2" Rect 20' to 24' Lengths/3/16" to 1/4" Thick

BRICKER'S PIPE YARD

717-261-0095

1970 Frank Road Chambersburg, PA 17201



35 RIDGE ROAD NEWVILLE, PA

BUILDING PRODUCTS

- Metal Roofing & Siding Sales
- Specializing in Custom Trim


PHONE 1-800-782-2712 -717-776-5951

Timberline

Pole Buildings

Producers of Quality Buildings for over 30 years. **Many Sizes & Options** Available

Free Estimates 800/842-0276



Join Our Team Of Satisfied Customers

Come visit us at the DE State Fair, Harrington, DE July 19 to 28th

20'x24'x8' \$5100 (1)16'x7' overhead door (1)3068 solid entry door



30'x40'x10' \$9000 (2)9'x8' overhead doors (1)3068 solid entry door



32'x40'x10' \$11,000 (2)9'x9' overhead doors (1)10'x10' slider

(1)3068 solid entry door

30'x48'x12' \$12,000 (2) 10'x 10' overheads

(1)10'x12' slider (1)3068 solid entry door

60'x150'x16' \$58,000

(2)20'x16' split sliders (2) 12'x 12' sliders (2)3068 solid entry

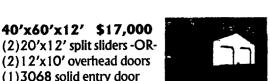


24'x32'x10' \$15,000

30'x40'x10' \$15,000 6/12 attic truss w/ 2nd floor (2)9'x8' overhead doors

(1)3068 entry door 18" eave overhangs

(1)3068 solid entry door



42'x96'x14' \$25,500 (2)20'x14' split sliders (1)3068 solid entry door

2-Story Coach w/ 2nd floor

(2)9'x8' overhead doors

(1)3068 solid entry door

18" overhangs



Call for your free estimate and brochures - TODAY !!

- * Custom pole buildings residential, agricultural, commercial, & equine
- Company-owned construction crews
- * Maintenance-free painted steel with 25 year warranty - your choice of color on roof, sides, and trim!




C B Structures, Inc., producers of

CONESTOGA

202 Orlan Road, New Holland PA 17557

www.conestogabuildings.com 1-800-544-9464

Light Up Your Home With A Tubular Skylight



Natural Light

- Bright, pure, healthy light
- · Little or no heat gain or loss
- fits all roof types
- 10", 13", 18" equals up to 1,000 watts of light
- 25 year warranty

Have us install or ask for the Do-It-Yourself Kit

Can be shipped UPS



265 E Meadow Valley Rd , Lititz, PA 17543

717-733-7160 • 717-627-6886 1-800-247-2107



VISA Financing Available MAE



40x60x12

- 1-12'w x 12'h sliding door
- 1-10'w x 10'h garage door
- 1-3' entry door

\$15,900

• 40x80x12

- 1-12'w x 12'h sliding door
- 1-10'w x 10'h garage door
- 1-3' entry door

\$20,900

• 50x96x14

- 1-14'w x 14'h sliding dooi
- 1-12'w x 12'h garage door
- 1-3' entry door

\$27.900

- 40# per sq. ft. snow load on trusses
- Financing Available
- Call for free literature or see us at www.pionrpole.gpg.com

Prices include tax, delivery, materials, and labor for construction.





Stock **Buildings**

24x24x8

- 1-16'w x 7'h insulated
- garage door
- 1-3' entry door

\$5,250

• 24x40x10

- 2-9'w x 8'h garage doors
- 1-3' entry door

\$7,900

30x32x10

- 2-9'w x 8'h garage doors • 1-3' entry door
- 30x40x10

• 1-3' entry door

• 2-9'w x 8'h garage doors

\$7,900

- \$8,900 30x64x10
- 1-10'w x 10'h sliding door • 1-3' entry door

\$12,900

Pioneer Pole Buildings,

716 South Rt. 183, Schuylkill Haven, PA 17972 Toll Free 1-888-448-2505 Fax 1-888-448-2515

- 25 year warranty Everlast painted steel (your choice of color on roof, sides, trim).
- Steel is G 100 painted and heat roll formed by Everlast Inc. the best known roofing made.