

Metal Roofing & Siding



Centurydrain® Roofing and Siding



Wheeling Channeldrain® Roofing and Siding



Wheeling 5-V Roofing



1-1/4" & 2-1/2" Corrigated Roofing & Siding

We've got you covered

We have it all - everything you need for your next building project, including an outstanding selection of good-looking, costefficient Wheeling roofing and siding. We have the profiles you want, and the toughness and durability you need. Give us a call. We've got you covered.


A.B. MARTIN ROOFING

Roofing - Siding & Supplies 150 Slate Road, Ephrata, PA 17522

717-445-6885 1-800-373-3703

M-F 7:00 AM-5:30 PM Sat. 7:00 AM-11 30 AM

Light Up Your Home With A Tubular Skylight



Natural Light

- Bright, pure, healthy light
- Little or no heat gain or loss
- Fits all roof types
- 10", 13", 18" equals up to 1,000 watts of light
- 25 year warranty

Have us install or ask for the Do-It-Yourself Kit.

Can be shipped UPS




265 E Meadow Valley Rd., Lititz, PA 17543 717-733-7160 • 717-627-6886 1-800-247-2107



VISA Financing Available MAC





1 Fulton View Road Quarryville, PA 1/566

1-800-529-1118 717-529-2629

ALL STEEL BUILDINGS 24x36 was \$8,900, sell \$3,900, 40x58 was \$13,900, sell \$5,900. 50x98 was \$24,900, sell \$10,900. New! Must Sell! 877-392-7806.


#3 Recycled pine boards, 3/4"x12", 10' to 14' lengths, good for farm use, 100 or more, \$1/ea. 717-764-8337

BARN FLOORING; new, kiln dried, T&G, Y-pine 2x8's for floors and stalls. Shirk Sawmill, 717-354-0192.

TIRED OF HIGH HEATING BILLS? THINKING OF BUILDING?

Build with a Structural Insulated Panel (SIP). Strong, Lightweight, Energy Efficient, R-Values Start at R-17 for a 3-1/2 Inch Panel

TIMBER RIDGE BUILDINGS 301/334-7934



INNOVATIVE BUILDING SYSTEMS



"Our Best Building"



- Engineered Steel Trussed arches
- Hot-dipped galvanized with 5 year warranty
- 10 oz Poly Cover with up to 15 year warranty
- . Building widths from 30' to 160'
- Professionally manufactured for your application
- Excellent natural light...a real energy saver
- Portable and expandable
- Many Options Available Doors, Vents, Fabric Colors, End Enclosures



"Economical Storage"

Rainbow Series BUILDINGS

30' x 60' Building . . . \$3042 50' x 78' Building . . . \$8229


- · Laminated Wood Arches with 15 year warranty
- · Building Structure rated at 41 lb. snow load
- 10 oz Poly Cover with up to 15 year warranty
- 30, 36, 38,40, 42, 44, or 50' width-any length
- Optional Side Rachets and Ridge Vents
- Manufactured continuously since 1995

We're Offering an Excellent Leasing Program! Call for Details.

We Cover

Available From: John Edward Weaver 1-570-672-2213

Sales Representative: **David Keener** 1-570-672-9886



Join Our Team Of **Satisfied Customers**

Call Today for an Estimate!

20'x24'x8' \$5100

- (1)16'x7' overhead door
- (1)3068 solid entry door

30'x40'x10' \$15,000

(2)9'x8' overhead doors

(1)3068 entry door

18" eave overhangs

6/12 attic truss w/ 2nd floor

40'x60'x12' \$17,000

(2)20'x12' split sliders -OR-

(2)12'x10' overhead doors

(1)3068 solid entry door



30'x40'x10' \$9000 (2)9'x8' overhead doors

(1)3068 solid entry door



32'x40'x10' \$11,000

> (2)9'x9' overhead doors (1)10'x10' slider

(1)3068 solid entry door

24'x32'x10' \$15,000 2-Story Coach w/ 2nd floor (2)9'x8' overhead doors (1)3068 solid entry door 18" overhangs

42'x96'x14' \$25,500

(2)20'x14' split sliders

(1)3068 solid entry door



\$12,000 (2) 10'x 10' overheads

30'x48'x12'

(1)10'x12' slider

(1)3068 solid entry door

60'x150'x16' \$58,000

(2)20'x16' split sliders

(2)12'x12' sliders

(2)3068 solid entry

Call for your free estimate and brochures - TODAY !!

- * Custom pole buildings residential, agricultural, commercial, & equine
- Company-owned construction crews
 - * Maintenance-free painted steel with 25 year warranty - your choice of



C B Structures, Inc., producers of

CONESTOGA Buildings

202 Orlan Road, New Holland PA 17557

www.conestogabuildings.com 1-800-544-9464

color on roof, sides, and trim!