Pa. Grain March 26, 2001 **Report Supplied By PDA**

COMPARED WITH LAST MON-DAY'S MARKET FOR EASTERN AND CENTRAL PENNSYLVANIA. CORN UNEVENLY STEADY WITH EXTREMES .10 LOWER TO .05 HIGHER, WHEAT .07 TO .09 LOWER, BARLEY AND OATS MOSTLY STEADY, SOYBEANS MOSTLY .05 SPOTS 10 LOWER, EAR CORN STEADY TO 2.00 LOWER. PRICES PAID DELIVERED TO DEALERS DOCK, ALL PRICES PER BUSHEL, EXCEPT EAR CORN PER TON. SOUTHEASTERN PENNSYLVANIA

CORN NO. 2-Y RANGE 2.15-2.35, AVERAGE 2.25, CONTRACT FOR HARVEST 2.31-2.44; WHEAT NO. 2 RANGE 2.37-2.62, AVERAGE 2.52, CONTRACT FOR HARVEST 2.46-2 58, BARLEY NO. 3 RANGE 1.60-180, AVERAGE 173, CONTRACT FOR HARVEST 1.30; OATS NO. 2 RANGE 1.40-1.60, FEW REPORTED 180, AVERAGE 1.55, SOYBEANS RANGE 4.17-4.30; AVERAGE 4.23, CONTRACT FOR HARVEST 4.12-4.28, FEW REPORTED GR. SOR-GHUM RANGE 2.02, AVERAGE 2.02, EAR CORN RANGE 56.00-66.00, AV-ERAGF 61 75.

SOUTH CENTRAL PENNSYLVANIA

CORN NO. 2-Y RANGE 2.05-2.20, AVERAGE 214; WHEAT NO. 2 RANGL 2.10-2.25, FEW REPORTED 2 50, AVERAGE 2.24, BARLEY NO 3 RANGE 1 25-1.40, AVERAGE 1.37;

OATS NO 2 RANGE 1.10-1.30, AVER-AGE 1 25; SOYBEANS NO 1 RANGE 3 76-4.05, FEW REPORTED 4.30, AV-ERAGE 4.01; EAR CORN RANGE 50 00-60 00, AVERAGE 56.71. EASTERN AND CENTRAL

PI NNSYLVANIA SUMMARY CORN NO. 2-Y RANGE 2 10-2.30, AVERAGE 2.22; WHEAT NO. 2 RANGE 2 30-2.63, AVERAGE 2 38; BARLFY NO 3 RANGE 1 50-1 80, AV-ERAGE 156, OATS NO 2 RANGE 1 35-1 70, AVERAGE 1.45, SOYBEANS NO 1 4 00-4.30, AVERAGE 4 13; EAR CORN RANGE 55.00-66 00, AVER-

AGE 60 45

WED

FRI

MAY 2

MAY 11

WESTERN PENNSYLVANIA CORN NO. 2 RANGE 1.91-2.25, AV-ERAGE 2.19; WHEAT NO. 2 RANGE 2.25-2.39. AVERAGE 2.32: BARLEY NO 3 RANGE 1.59, AVERAGE 1.59; OATS NO. 2 RANGE 1.20-1.44, AVER-AGE 1 32, SOYBEANS NO. 1 RANGE 3.97, AVERAGE 3.97; EAR CORN RANGE 50.00-70.00, AVERAGE 60.00

CENTRAL PENNSYLVANIA CORN NO 2-Y RANGE 2.15-2.30, AVERAGE 2.23; WHEAT NO. 2 RANGE 2.00-2.40, AVERAGE 2.20, BARLEY NO 3 RANGE 1.50-1 80, AV-ERAGE 1.68; OATS NO. 2 RANGE 1 35-1.70. AVERAGE 1.52. SOYBEANS RANGE 4.00-4.20, FEW REPORTED, 3.91, AVERAGE 4.10; EAR CORN RANGE 60.00-70.00, AVERAGE 63.33 **LEHIGH VALLEY AREA**

CORN NO. 2-Y RANGE 2.10-2.27, AVERAGE 2.19; WHEAT NO. 2 RANGE 2.50-2.63. AVERAGE 2.58: BARLEY NO. 3 RANGE 1.50-1.60; AV-ERAGE 1.55; OATS NO. 2 RANGE 1.40-1.70, AVERAGE 1.53; SOYBEANS NO 1 RANGE 400-4.15, AVERAGE 4.05; PER HUNDREDWEIGHT; FEW **REPORTED GR SORGHUM RANGE** 2.35-2 38, AVERAGE 2.36; EAR CORN RANGE 60.00-64.00, AVERAGE 62 25 **MONTH AGO**

CORN NO. 2-Y 2.22; WHEAT NO. 2 2.36; BARLEY NO. 3 1.52; OATS NO. 2 1.38; SOYBEANS NO. 1 4.22; EAR **CORN 60.45**

YEAR AGO CORN NO 2-Y 2.54; WHEAT NO. 2 2.32, BARLEY NO. 3 1 80; OATS NO. 2 1.60; SOYBEANS NO 1 496; EAR CORN 76.78.

NORTH CENTRAL OHIO (Prices FOB Truck)

CORN 1.84-1.90; WHEAT 2.12-2.30, OATS 1.25-1.50; SOYBEAN MEAL BULK 44% 152.10-153.00; BULK 48% 162.00-162.10

Daily National Grain Market Summary St. Joseph, MO March 28, 2001 **Report Supplied By USDA** Daily National Grain Market Summary

Declines were seen in grain and soybean bids, today. Concerns about weather and its impact on crop development pressure bids. Bids was lower for all commodities, Wheat 3 to 5 cents lower, Corn bids 2 to 4 cents lower, Sorghum 4 cents lower, and Soybeans 3 to 6 cents lower.

Trade was slow as traders await USDA's Prospective Planting report. Wheat bids lower with wet weather in the U.S. Corn and Wheat belts, continue to keep plant development behind normal. Corn prices was lower as lack of export interest and pre-report positioning drove bids lower. Soybeans also lower due to poor overnight trade and favorable harvest weather in South America. Also, the U.S. dollar traded higher on the day, giving reason for a slightly lower market.

EXPORT SALES: PURCHASER COMMODITY TONNAGE DELIV-ERY DATE Brazil Soft Red Winter 15,000 N/A CCC Guatemala Soybean Meal 10,000 April/May

THESE MAY NOT BE THE ONLY **EXPORT SALES THAT HAVE TRAN-**SPIRED, BUT THEY ARE THE ONLY SALES THAT COULD BE CON-FIRMED BY USDA GRAIN MARKET NEWS.

DATE CHANGE YEAR AGO TRUCK BIDS: 03/28/01 03/27/01 03/29/ 00 Wheat: Kansas City (HRW ORD) 2.74-2.84 dn 3 2.51 Minneapolis (DNS 14pct) 3.39 1/4 dn 3 1/4 3.42 1/2 Portland (SWW) 3.10-3.16 dn 5-4 2.80 St. Louis (SRW) 2.34 dn 3 2.32-2.33

Corn, US 2 Yellow: Kansas City 1.92-1.97 dn 2 2.10-2.12 Minneapolis 1.88 1/4 up 1/4 2.00 So. Iowa 1.92-1.98 dn 4-3 2.10-2.16 Omaha 1.86-1.89 dn 2 2.00-2.02 Soybeans, US 1 Yellow: Kansas City 4.39-4.42 dn 3 5.14-5.15 Minneapolis 4.26 ¾ dn 3 ½ 4.97 So. Iowa 4.33-4.39 dn 6-5 5.08-5.13 Cent. Il Processor 4.40 3/4-4.49 ¼ dn 6 ½-3 ½ 5.14-5.24 Minneapolis truck wheat - to arrive 20 days

FUTURES: Kansas City (May) Wheat 3.09 dn 2 3/4 2.76 Minneapolis (May) Wheat 3.19 1/4 dn 3 1/4 3.17 1/2 Chicago (May) Wheat 2.64 1/4 dn 2 3/4 2.51 1/4 Chicago (May) Corn 2.09 dn 1 1/4 2.27 Chicago (May) Soybeans 4.41 ³/₄ dn 3 ¹/₂ 5.29

EXPORT BIDS: Barge or rail, Port of New Orleans or North Texas Gulf.

Bids per bushel except sorghum per cwt. US 1 HRW Wheat, Ord Protein: 3.42-3.49 dn 3 ¼-1 ¾ 2.76-2.83 US 2 Soft Red Winter Wheat: 2.69 1/4-2.72 1/4 dn 1 34-34 2.55 14-2.56 14 US 2 Yellow Corn: 2.30 1/4-2.32 1/4 dn 2 3/4-1 3/4 2.36 US 2 Yellow Sorghum: Rail 4.22-4.33 dn 3-up 3 4.09-4.14 Barge 4.36-4.42 dn 3 4.18-4.21 US 1 Yellow Soybeans: 4.76 3/4-4.77 3/4 dn 5 1/2-4 1/2 5.38-5.40

Belleville Hav Belleville, Pa. **Report Supplied By Auction** Wednesday, March 28, 2001 Hay-Straw-Grain ALFALFA HAY: 50.00-135.00. MIXED HAY: 40.00-115.00. STRAW: 65.00-97.50.

Dewart Hay Dewart, Pa. **Report Supplied By Auction** Monday, March 26, 2001 HAY: 39 LOTS, 50.00-115.00. STRAW: 7 LOTS, 65.00-105.00. WOOD: 4 LOTS 50.00-60.00 LOAD. CORN: 7 LOTS, 70.00-80.00. OATS: 1 LOT AT 2.35 BU.

Kirkwood Hay Kirkwood, Pa. **Report Supplied By Auction**


Tuesday, March 27, 2001 126 LOTS. MIXED HAY: 1ST CUTTING 32.00-130.00, 2ND CUTTING 70.00-177.00. TIMOTHY: 35.00-162.00. ALFALFA: 1ST CUTTING 30.00-140.00, 2ND 90.00-175.00, 3RD 30.00-200 00, 4TH 120.00-200.00. CLOVER: 60.00. GRASS: 49.00-104.00. WHEAT STRAW: 105.00-135.00. BARLEY STRAW: 70.00-145.00. RYE STRAW: 70.00-125.00. CORN FODDER: 30.00. SALE DAY TUES. 10 A.M.


Livestock Cooperative Auction Market Of North Jersey Hackettstown, N.J. **Report Supplied by Auction** Tuesday, March 27, 2001 Hay-Straw-Grain ALFALFA: 4 LOTS, 1.90-4.00 BALE. MIXED HAY: 35 LOTS, .50-2.60 BALE.

TIMOTHY: 6 LOTS, 1.00-2.40 BALE. GRASS: 4 LOTS, 1.10-2.10 BALE. MULCH: 3 LOTS, .50-.60 BALE. OAT STRAW: 1 LOT AT 1.00 BALE. WHEAT STRAW: 3 LOTS, 1.90-2.60 BALE.

RYE STRAW: 3 LOTS, 2.00-2.50 BALE. SHELLED CORN: 2 LOTS, 2.00-2.50.

61 LOTS TOTAL.






WINROSS, HESS, FARM TRAC & TOYS

EQUIPPED FOR AN AUCTION AT YOUR PLACE OR OURS

TRACTORS, FARM EQ & SUPPLIES



6 30 PM

9 00 AM

ALAN DIFFENBACH AUCT. -AU2258-L