### **LOADERS**

TWOODS DUAL

7 Models to choose from.

Whether your tractor has two wheel or four wheel drive and falls within the 11 to 200 HP range Woods has a DUAL loader to fit your needs.

Fast-D-Tach attaches to your tractor in minutes.

Available in tractor matching colors


2" " 1 mar" -

### REAR SCRAPER BLADES


The second secon

Model RB750 & RB850 **Heavy Duty Rear Blades** 

- 1.84 & 96 inch working widths
- 2. Reversible high carbon steel curved cutting edge
- 3. Manual angle, offset and tilt features (optional hydraulic adjustment)
- 4. Rated up to 100 HP (10,000 lb. max weight)



### BACKHOES



### Woods Ground Breakers™

6 1/2 ft., 7 ft. & 9 ft. 3 HOOK-UP OPTIONS Skidsteer • 3-Point Hitch • Subframe

Quality, performance & versatility describe the Woods family of backhoes Multi-function Control Valve design provides for a smooth operation. These backhoes are a proven leader in the agricultural & commercial industries For more information, see your

## XT Series Single Spindle **ROTARY CUTTERS**



- 48 to 84 inch cutting width
- Tip Speeds to 16,162 RPM
- Shear pin shock protection standard.
- Choice of Tailwheel (solid core or


### It mows more grass. It reduces downtime. It's available right now.



Zero-turn radius capability. Greater riding comfort. Easier operating controls. We've even designed an expanded fuel tank to keep you going longer. What more could we possibly add?

Come in and test drive one

### **PUT A BAT IN YOUR BARN BATWING 3180 - 3 SPINDLE MOWER**



The Woods model 3180 is the toughest Batwing® mower we've ever built A "clean deck" design that resists cut material build-up, innovative Intra-Drive™ gearboxes engineered and built by Woods, and the fastest blade speeds of any mower in its class. The 3180 Batwing® cuts through brush, up to three inches in diameter. A blade overlap of over six inches, and you have a mower that delivers a quality cut, without streaking From its heavygauge deckplate to its heavy-duty drivelines, we build the 3180 to last What's more, they come complete with a 36-month gearbox warranty

# Products That Make A Winning Team...



**BELMONT FARM** 

Glyndon, MD

410-833-9091

### **ERB & HENRY** EQUIP. INC. New Berlinville, PA 610-367-2169

**GRUMELLI'S FARM** SERVICE

B. EQUIP., INC. Cresson, PA Waynesboro, PA 814-886-4183 717-762-3193

BHM FARM EQUIP. Annville, PA 717-867-2211

**ECKROTH BROS.** FARM EQUIP. New Ringgold, PA 570-943-2131

Orefield, Pa 610-366-2095

人名 李日本日 经上部分额外的的工作工人 知知 2.

Quarryville, PA 717-786-7318

**HINES EQUIPMENT** 

Bellwood, PA 814-742-8171

HOOBER, INC. Intercourse, PA 717-768-8231

HOOBER, INC. McAlisterville, PA 570-463-2191

**KELLER'S FARM** MACHINERY, INC. Quakertown, PA 215-536-4046

**LAWN & GOLF SUPPLY** Phoenixville, PA

610-933-5801

M.M. WEAVER & SONS, INC Leola, PA

717-656-2321

**MARSHALL MACHINERY** Honesdale, PA 570-729-7117

**MESSICK'S** Elizabethtown, PA 717-367-1319

Abbottstown, PA 717-259-6617

**MIFFLINBURG FARM** SUPPLY, INC. Mifflinburg, PA

570-966-3114

MORRIS INT'L., INC. Everett, PA 814-652-6101

**MEYERS** Greencastle, PA 717-597-2176

**NICHOLS FARM** EQUIP. Bloomsburg, PA 570-784-7731

D.W. OGG EQUIPMENT CO. Frederick, MD 301-473-4250 or Westminster, MD

410-848-4585

**PIKEVILLE** EQUIP. INC. Oley, PA 610-987-6277

**PIPERSVILLE GARDEN CENTER** Pipersville, PA 215-766-0414

> **READING KUBOTA** Rt. 61 North Reading, PA 610-926-2441

**REIFF FARM SERVICE** Shippensburg, PA 717-532-8601

**TRACTOR PARTS** CO. Bloomsburg, PA 570-784-0250

C.H. WALTZ SONS, INC. Williamsport, PA 570-435-2921

**WARREN COUNTY** SERVICE CENTER Blairstown, NJ 908-362-6916

> **WENGERS OF** MYERSTOWN Myerstown, PA 717-866-2135

**WERTZ FARM & POWER EQUIPMENT** Glen Rock, PA 717-235-0111

YORK CO. FARM IND., INC. Emigsville, PA 717-764-6412

**ZIMMERMAN FARM SERVICE** Bethel, PA 717-933-4114

