AS YOU HARVEST

When you talk about transport, wider is <u>NOT</u> better! Move from planting position to transport in SECONDS, from your tractor seat! KINZE gives you the only swing frame planter on the market today!

BINKLEY & HURST BROS. INC. HAS THE ANSWERS TO YOUR PLANTER NEEDS - INCLUDING A SPECIAL TIME-LIN **DISCOUNT ORDERING PROGRAM!**

Don't Settle For Less! Buy The Best!

at makes a KINZE 3000 Planter stand head & shoulders above the competitive crowd? Let's count the ways...

- 1. The deepast manufacturer's discounts in company history! HUGE SAVINGS!
- 2. The traditional easy access, superior servicability and incomparable narrow transport! *6, 8, 12, 16 row planters travel roadways at 11'6".
- 3. The new 3000 Series row unit has stood the test in rough & rocky no-til challenges this spring. *You can purchase your new KINZE planter with utmost confidence.
- 4. Resale value on 2000 Series planters is climbing consistently year-to-year. *The demand for the best in used planters memis now is a great time to traite up!
- 5. Service after the sale is our guaranteel We put our name and reputation on the line to keep your planter running!


Twin-Line®Planters 🦠

.from the field to the road in seconds

KINZE's Exclusive Rotating In-Line Transport: the only system that offers you narrow transport on large planters equipped with narrow row Interplant® or fertilizer options As narrow as most tractor

The unique, patented hydraulic "lift & rotate" system features a rugged, heavy-duty stainless steel clad center post (on both 3500 and 3600 models) which rotates on large tapered bearings seated at the base of the post. (Model 3400 uses a parallel linkage system with dual lift cylinders)

- UHMW plastic pads glide up and down against the smoothly machined surface. Absolutely no lubrication is required. (3500 and 3600)
- A self-contained counter-balance valve in the lift cylinder provides additional safety when the planter is in the raised position. The planter will not lower without hydraulic pressure from the tractor. (3400 and 3500)
- A Spring-loaded latch/hook secures the planter while it's in the fully raised position by locking the toolbar in place. (3600)







For Expert Planter Sales & Technical Service Always See BINKLEY & HURST BROS. Inc.



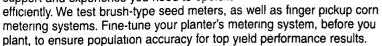
Configurations Available from 4x30" thru 31x15" Rows PRECISION + SIMPLICITY = **KINZE 3000 SERIES PLANTERS**

- Ask about our 10" & 20" capability -


Now is an excellent time to let us up-time your used planter for spring...

...with a complete checkup _________ on your planter's seed metering systems.

We offer the most accurate, full-service seed meter test facility around. Plus, the parts, service support and experience you need to operate



See us today! We do Case IH - New Idea - John Deere - Kinze A Binkley & Hurst Up-Time Pays Big Dividends! Make Your Appointment Now! Call 1-800-414-4705







The Best In Planters ~ Now Even Better!

ECISION &

The New KINZE® EVOLUTION SERIES Row Unit.

Totally redesigned for longer life, simplified adjustments and smoother, more dependable operation.

NEW! Load-equalizing depth/gauge wheels for consistent seed placement, even in heavy residue or rugged planting conditions.

NEW! Seed hopper design with 18% more capacity (1.9 bu).

KINZE 3000

4-Row & 6-Row

KINZE

6-Row & 8-Row 11'6" Transport KINZE **3600**

12-Row & 16-Row 11'6" Transport

LIQ./DRY FERT * INSECTICIDE * INTERPLANT 15" CORN or BEANS

133 Rothsville Station Rd. P.O. Box 0395, Lititz, PA 17543-0395 (717) 626-4705 • 1-800-414-4705 Fax 717-626-0996

www.binkleyhurst.com

