SOUTHEASTERN PENNSYLVANIA CORN NO 2-Y RANGE 2 45-2 59, AVERAGE 2.50, CONTRACT FOR HAR-VEST 2.59-2.69; WHEAT NO. 2 RANGE 2 60-2 77, AVERAGE 2.65, CONTRACT FOR HARVEST 2 60-2.77; BARLEY NO 3 RANGE 1.60-1.85, AVERAGE 177, CONTRACT FOR HARVEST 1 40; OATS NO. 2 RANGE 1.40-1.75, AVERAGE 1.58; SOYBEANS RANGE 4.65-4.78, FEW REPORTED 4.90, AVERAGE 4.75, CONTRACT FOR HARVEST, 4.97-FEW REPORTED GR. SORGHUM RANGE 2.34, AVERAGE 2.34, CONTRACT FOR HARVEST, 2.49; EAR CORN RANGE 74 00-85 00, AVERAGE

Southern Cross

Water pumping windmills

Since 1871

SOUTH CENTRAL PENNSYLVANIA

CORN NO 2-Y RANGE 2.40-2.50, FEW REPORTED 2.59, AVERAGE 2.46, WHEAT NO 2 RÁNGE 2.25-2.60, AVERAGE 2.34; BARLEY NO 3 RANGE 1.50-1.70, AVERAGE 1.53, OATS NO 2 RANGE 1.40-1.65, AVERAGE 1.55; SOYBEANS NO 1 RANGE 4.40-4.76, AVERAGE 4.59; EARCORN RANGE 75 00-85 00, AVERAGE 79 71

RANGE 75 00-85 00, AVERAGE 79 71

EASTERN AND CENTRAL

PENNSYLVANIA SUMMARY

CORN NO 2-Y RANGE 2 40-2 59,

AVERAGE 2 48; WHEAT NO 2 RANGE
2.40-2.77, AVERAGE 2.51; BARLEY NO
3 RANGE 1 50-1 85, AVERAGE 1 66,

OATS NO. 2 RANGE 1.40-1.70, AVERAGE 1 56; SOYBEANS NO 1 RANGE
4 45-4 78 AVERAGE 4 65- EAR CORN 4 45-4 78, AVERAGE 4.65; EAR CORN RANGE 70.00-85.00, AVERAGE 77.50

WESTERN PENNSYLVANIA CORN NO. 2 RANGE 2.10-2.40, AVERAGE 2.23; WHEAT NO 2 RANGE 2 40-2 41, AVERAGE 2 40, BARLEY NO. 3 RANGE 1.65, AVERAGE 1 65, OATS NO. 2 RANGE 1.35-1.53, AVER-AGE 144, SOYBEANS NO 1 RANGE 2.30-2.45, AVERAGE 2.35; BARLEY NO 3 RANGE 150-1.90, AVERAGE 1.63, OATS NO 2 RANGE 1.30-1.70, AVER-

OATS NO 2 RANGE 1.30-1.70, AVERAGE 153, SOYBEANS 450-469, AVERAGE 456, EARCORN RANGE 75 00-80 00, AVERAGE 76 67.

LEHIGH VALLEY AREA
CORN NO 2-Y RANGE 2 46-2 52
AVERAGE 2.50; WHEAT NO 2 RANGE 2 55-2 77, AVERAGE 2 67, BARLEY NO 3 RANGE 1 65-1 80, AVERAGE 1 73; OATS NO 2 RANGE 1.60-1 65, AVERAGE 1 62, SOYBEANS NO. 1 RANGE 4 41-4 70, AVERAGE 4 68: PER HUN-

4.41-4 70, AVERAGE 4 68; PER HUN-DREDWEIGHT FEW REPORTED GR. SORGHUM 2 RANGE 2 70, AVERAGE 2 70, EARCORN RANGE 70 00-75 00, AVERAGE 72.00

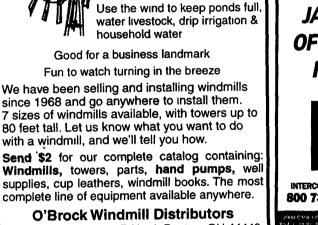
MONTH AGO
CORN NO 2-Y 2 39; WHEAT NO 2
2 35, BARLEY NO. 3 1.61; OATS NO 2
1 51; SOYBEANS NO 1 4 35; EAR-

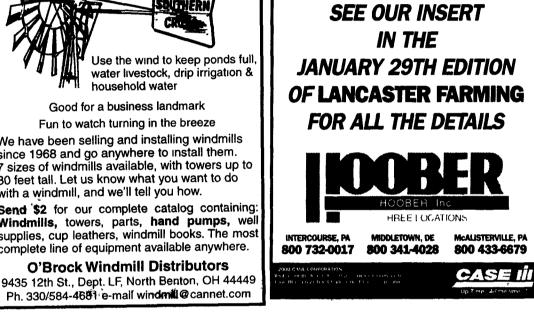
4.40, AVERAGE 4.40, EARCORN RANGE 75.00, AVERAGE 75.00 CENTRAL PENNSYLVANIA CORN NO 2-Y RANGE 240-250 AVERAGE 2.46; WHEAT NO 2 RANGE


CORN 72 72

HOOBER'S SPRING BARGAIN DAYS **ARE COMING**

JANUARY 31 - FEBRUARY 4 SEE OUR INSERT







duction at a competitive price with local technical service support. The complete package, which features Chore-Time's exclusive GALV-A-WELD* (galvanized after welding) cages, also includes

- Chore-Time's famous ULTRAFLO Cage Feeding System—the leader in outstanding results and reliability
- Chore-Time's ULTRA-LIFT" XL Egg Collection System—the standard of the industry for gentleness and efficiency

Store Hours: Monday-Friday 7:30 am to 4:30 pm 24 Hour-7 Day Repair Service

 Chore-Time Cage House Ventilation and Cooling Systems-excellent performance at a competitive price

So, join the producers who have already benefited from using Chore-Time Cage Systems Improve your egg production with Chore-Time's complete cage systems package. Call today for more information



Northeast Agri Systems, Inc. Flyway Business Park 139A West Airport Road

Littz, PA 17543 1-800-673-2580 Ph: 717-569-2702 Delmarva Office 305 University Ave. Federalsburg, Md. 1-800-735-6361 410-754-9434



LI ADERSHIP

CHORE-TIME

Dedicated to PRODUCT

Lancaster Farming, Saturday, January 22, 2000-A7

YEAR AGO
CORN NO 2-Y 2 43, WHEAT NO 2
2 72; BARLEY NO 3 1.63, OATS NO 2
147; SOYBEANS NO 1 5.15, EAR-

NORTH CENTRAL OHIO

(Prices FOB Truck)
CORN 1 98-2 02, WHEAT 2 09-2 28,
OATS 1.50; SOYBEAN MEAL BULK
44% 149 50-154 50, BULK 48% 158 50-

Regional Hay JANUARY 18, 2000

Eastern Pa.
HAY & STRAW MARKET FOR EASTERN PA - (ALL HAY GOOD GRADE AND BETTER, PRICES PAID BY DEALERS AT THE FARM & PER TON) HAY STEADY TO 10 00 LOWER, STRAW STEADY

STRAW STEADY
ALFALFA 90 00-130 00, MIXED
HAY 100 00-140 00, FEW REPORTED,
160, TIMOTHY 100 00-166 00, STRAW
70 00-80.00; MULCH 40 00-50 00
SUMMARY OF LANCASTER CO
HAY AUCTIONS - FOR WEEK END'S
01-14-00 PRICES PER TON- LOADS
238 HAY, 90 STRAW & 11 EARCORN
ALFALFA 110 00-187 00. MIXED

ALFALFA 110 00-187 00, MIXED HAY 112 00-175 00, TIMOTHY 112 00-177 00, STRAW 80 00-105 00, EAR-CORN 90.00-109.00

SUMMARY OF CENTRAL PA HAY ACTIONS - FOR WEEK END'S 01-14-00 PRICES PER TON LOADS

84 HAY 64 STRAW & 23 EARCORN ALFALFA 105 00-160 00, MIXED HAY 90 00-150 00, TIMOTHY 100 00-147 50, STRAW 60 00-97 50, EARCORN 70 00-100 00

National Grain Market St. Joseph, MO Wed Jan 19, 2000

USDA-MO Dept Ag Market News Daily National Grain Market Summary Wheat and corn bids finished slightly higher, supported by weather and lack of farmer selling. Soybean bids fell moderately lower as traders corrected recent sharp uptums. Wheat 2 to 4 cents higher. Com steady to 1 cent higher. Sorghum 1 cent higher. Soybeans 1 to 6 cents lower. Rains are forecast in soft red winter wheat areas over the next few days, however, not much accumulation is expected in the Plains region. Export sales were absent again today. Argentine sources cut their crop estimate to around 14.1 million metric tons. Com bids were slightly higher on good overnight export sales to Japan and Taiwan. Chinese competition has limited US gains in com bids. So. Korea is reported to have bought another 6 million bushels overnight from China. Soybean bid fell moderately lower after five consecutive days of higher

trends. Traders thought the market was oversold and made corrections. Soybean meal and oil prices were lower which put pressure on crush margins. Export demand continues slow this week. Brazil continues to receive some rain but many areas remain

EXPORT SALES: PURCHASER COM-MODITY TONNAGE DELIVERY DATE Taiwan Com 54,000 Feb/Mar Japan Com 105,664 2000 MY Mexico Sorghum 100,000 2000 MY

Totals: Com 159,664 tonnes. Sorghum 100,000 tonner

DATE CHANGE YEAR AGO TRUCK BIDS: 01/19/00 01/18/00 01/20/99 Wheat: Kansas City (HRW ORD) 2.61-2.62 Up 2 2.93-2.94 Minneapolis (DNS 14pct) 3.39 1/2 Up 4 1/2 3.67 1/2 Portland (SW) 2.94-2.95 Up 3-2 3.05-3.08 St. Louis (SRW) 2.44-2.45 Up 2-3 2.36-2.51

Com, US 2 Yellow: Kansas City 2.06-2.08 Up 1 2.07-2.08 Minneapolis 1.83 3/4 Up 3/4 1.88 So. Iowa 2.06 Unch 2.10-2.15 Omaha 1.89-1.91 Up 1 1.95-1.96 Soybeans, US 1 Yellow: Kansas City 4.81-4.83 Dn 6-4 5.23 Minneapolis No Bids 5.03 So. Iowa 4.84 Dn 1 5.17-5.19 Cent. Il Processors 4.86-4.95 Dn 1 1/4

FUTURES: Kansas City (Mar) Wheat 2.93 1/2 Up 1 1/2 3.07 3/4 Minneapolis (Mar) Wheat 3.27 1/2 Up 4 1/2 3.55 1/2 Chicago (Mar) Wheat 2.66 Up 1 1/2 2.70 1/2 Chicago (Mar) Com 2.20 3/4 Up 3/4 2.15 Chicago (Mar) Soybeans 5.01 Dn 1 1/4 5.28

EXPORT BIDS: Barge or rail, Port of New Orleans or North Texas Gulf. US 1 HRW Wheat, Ord Protein: 2.89 1/2-2.97 1/2 Up 1 1/2-1/2 3.33 3/4-3.37 3/4 US 2 Soft Red Winter Wheat: 2.75-2.76 Up 1 1/2-2 1/2 2.74 1/2 US 2 Yellow Com: 2.37 3/4-2.39 3/4 Up 3/4 2.44-2.45 US 2 Yellow Sorghum: Rail 4.07-4.12 Up 2-1 4.05-4.14 Barge 4.25 Up 4 4.29-4.30 US 1 Yellow Soybeans: 5.28 Dn 1 1/4-2 1/4 5.62

New Holland Horses

New Holland Sales Stables Report Supplied by Auction Monday, January 17, 2000 TOTAL HEAD HORSES AND MULES 171. MARKET STEADY. WORK HORSES 700.00-1125.00. DRIVING HORSES 475.00-1150.00.

RIDING HORSES 550.00-1575.00. REGISTERED RIDING 900.00-

BETTER RIDING 1200.00-1725.00. PONIES 225.00-450.00. LARGE PONIES 375.00-560.00. COLTS 400.00-610.00.



McElwee's Livestock

me of Shippensburg Cownet **3 Locations To Serve You**

> Newburg Mon. 9-4, Thurs. 9-2 (717) 423-6869

Woodsboro, MD Tues. 10-2

(301) 845-6232 3

Chambersburg

Wed. 9-3 (717) 267-3321

Receiving All Cows, Bulls, Steers, Calves **Call For Daily Price Quotes**