We Look Forward To Seeing You!

RYDER SUPPLY

529 Falling Spring Road P.O. Box 219 Chambersburg, PA 17201-0219 Phone 717-263-9111

n Electric-Free Fountain rom Ritchie

You Water's Worth it!

Our unique disc-shaped closure could make the Ritchie Thrifty King the most versatile fountain on the market Unlike a ball closure, our disc "tips" The higher water level means livestock don't have to lean in so far to drink That makes drinking easier for smaller amounts animals and with our tapered opening, it's easier for larger animals too Water both from the same unit

Ritchie®
Ritchie Industries, Inc





A rotocast polyethylene body features thick urethane ınsulatıon Each 72" unit has 6

recessed 'heavy web anchors



The 144" model holds a maximum of 52 gallons of water and will flush/drain clear in 60 seconds1 Large 3" drains are located at each end The complete fountain will fill in 78 seconds a 50 PSI A single 72" model will water 125 head of dairy stock or 250 head of beef cattle These capacities double with the 144" model

Ritchia Has and Dependable Water Delivery for Horses.

In any climate, you get safe dependable water delivery from the electric Water Wrangler or electric-free Thrifty King fountains from Ritchie Designed to help protect your valuable livestock corners and edges are rounded and smooth


Plus all ou to infairs have a nonmetatic float and value with 30 years of time tested reliability and proven in also families or correspondent to Safety and dependiculty as एक स्थापन है। इस स्थापन को प्रतिकास करा



MORE MILK BY SUPPLYING MORE WATER WITH LESS WATER WASTE



Landscape Equipment




Box Blades, Rock Rakes, Till & Angle Blades (Most Sizes Available)

Rotary Tillers



Wide Range Models to fit tractors

Goldoni Tractors



Europe's Premier Tractor Horsepower Range 20-70, 4 WD Standard Quality you can see at a glance.





Handles your hay gently and reduces your raking time.

Hay Tedders



Working Width - 10'x17' Fast, even spreading and gentle with your hay



ligh speed for fast, efficient cutting. Available in 7', 8' or 9' models

Finishing & Rotary Mowers



For a smooth cut, look for the Panorama mowers, 4' to 7' available

Post Drivers & Diggers



Make your hard fencing job easy with a Panorama at digger or driver.

Broadcast Seeder/ Fertilizer Spreaders




If you need to spread seed or fertilizer, this will do it

CUT FEEDING TIME WITH AVERLINE SILAGE CART


Be Sure To Consider Weaverline Silage Cart

Feeding is Right At Your Fingertips mproves Dairy Feeding You Will Enjoy Feeding Cows With The Easy Quiet & Fast Weaverline Cart... Many Sizes Available

- ★ 20% Larger Than the "Best Seller" Model 430
- **★ Larger Size For The Larger** Herd
- ★ Full 36 Bushel Capacity
- **★ Extension Side Kit Available** To Increase The Capacity On **All Models**



4 SIZES AVAILABLE - 420 - 424 - 430 - 436 م 400س



- BALE ELEVATORS
- CONVEYORS
- PORTABLE ELEVATORS



Pound For Pound, Dollar For Dollar MY-D HAN-D Gives You More **WE HAVE AUGERS & SINGLE CHAIN IN STOCK!**