REAR DISCHARGE FINISHING MOWER

One of Bush Hog's growing line of Finishing Mowers, the RDTH Series Mowers are available in a choice of 60 or 72-inch cutting widths. Cutting heights from 1-1/2" to 6-1/2", in 1/2" increments. Blades overlap 1-1/2" for a cleaner cut, and the spindle design is

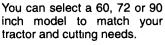
field proven for dependability. All models feature rugged, 7-gauge steel deck construction and high blade tip speeds for finer cutting action. The heavy duty gearbox has a 2-year limited warranty, and a the rear discharge design provides an even discharge and distribution of material. RDTH mowers attach with a

handy 3-point, Category I hitch, and are recommended for 15 to 40 horsepower tractors depending upon models selected.

BUSH HOG

THESE LAWN CARE MOWERS MAKE **GRASS CUTTING A PLEASURE**

With Bush Hog's ATH Air Tunnel Finishing Mowers, cutting large lawns is fast and easy. Adjustments are minimal and simple to perform, and these mowers give you all the features you'll need to tackle heavy grass and uneven terrain. Heavy, 7gauge steel deck plate, floating top linkage and lower link allow uniform cutting. High blade tip speeds and 1-1/2 or 2-1/4 inch blade overlap assure clean cutting. The high volume discharge chute flexes to allow mowing in heavier or damper conditions.



Come in and learn more about how Bush Hog's ATH Mowers can take the chore out of cutting big lawns.

BUSH HOG

YOUR BEST CHOICE FOR ALL MEDIUM DUTY CUTTING JOBS.

Bush Hog's 280 Series Rotary Cutters are proven winners for cutting pastures, and all general purpose cutting jobs. These rugged mowers feature a one-piece formed deck construction and a cutting capacity of 2-inch diameter. A round blade holder and slip clutch are standard

equipment. Free-swinging, uplift steel blades with high tip speed assure a clean cut, and rugged construction throughout means added durability. The Bush Hog 280 cutters are available in 5, 6 or 7-foot cutting widths.

NEW FOR 1998...BUSH HOG[®] QUICK-ATTACH **FRONT END LOADERS**

SONOR Eight new models loaded with the features that customers want .. for ease of use, performance and dependability • Fits two and four-wheel drive tractors from 12 to 130 PTO horsepower - over 1500 tractor/loader combinations

- Six colors to match tractors
- Lift capacities from 725 to 4,635 lbs
- . Lift heights from 76 to 152 inches
- <u>Standard</u> quick attach
- system for attachments Optional hydraulic self -leveling - levels in both raising

and lowering cycles Mounting kits are custom designed for each tractor

to provide a low profile appearance and


excellent operator visibility

BUSH HOG

YOUR KEY TO **HIGH-YIELD SEEDBEDS**


RTS-Series Rotary Tillers From Bush Hog are available in 38, 50, 62 or 74-inch widths with an offset range of 6 to 12 inches. These rugged chain drive tillers are ideal for home garden work or the demands of professional nurserymen.

Come in and see how these economical tools give you faster, more economical seedbeds.



BUSH HOG

BACKHOES DESIGNED FOR PERFORMANCE AND COMFORT



Bush Hog Series 62 Backhoes feature a larger operator platform with a walk through design. The control console is only 7-1/2 inches at the operator's knee. Boom and dipperstick are heavy duty, with reinforcing plates at all high stress points for long life. These backhoes are available in digging depths of 7, 8 and 9-feet. All new hydraulic control valves provide smoother operation with 40% less lever effort. Valves located under the platform to reduce heat and noise on the operator.

BUSH HOG

CANNS-BILCO DIST. 610-966-3733 Alburtis, Pa

CHAMBERSBURG FARM SERVICE hambersburg, Pa

Building the Legend. SEE YOUR LOCAL BUSH HOG DEALER

KELLER'S FARM MACHINERY, INC. Quakertown, PA 215-536-4046

MESSICK FARM EQUIPMENT CO. Abbottstown, PA

STOLTZFUS FARM SERVICE 610-593-2407 Cochranville, PA

BUSH HOG

UMBERGER'S OF FONTANA Lebanon, PA 717-867-5161

DUNKLE & GRIEB, INC. Centre Hall, PA 814-364-1421

FARMER'S EQUIPMENT & SUPPLY CO., INC. 717-862-3967 Airville, PA

FIELD'S IMPLEMENT STORE

Eighty Four, PA 412-222-1154

HINES EQUIPMENT

814-886-4183 Cresson, PA 814-742-8171 Bellwood, PA

GROWER'S EQUIPMENT CENTER, INC.

717-677-7133 Biglerville, PA

A. L. HERR & BROS. Quarryville, PA 717-786-3521

ABC GROFF New Holland, PA 717-354-4191

1

MILLER EQUIPMENT CO.

Bechtelsville, PA 610-845-2911

NICHOLS FARM EQUIPMENT

Bloomsburg, PA 570-784-7731

NORTH-EAST DISTRIBUTORS & EQUIP.

570-222-9020 West Clifford, PA

ROVENDALE AG & BARN EQ

570-538-9564 Watsontown, PA

SCHEFFEL EQUIPMENT CO. 814-445-6500 Somerset, PA

SMITH'S FARM EQUIPMENT

570-567-3562 Newport, PA CHARLES S. SNYDER, INC. 570-386-5945 Tamaqua, PA STANLEY'S FARM SERVICE

570-648-2088 Klingerstown, PA

C.H. WALTZ SONS, INC. Williamsport, PA 570-435-2921

C. J. WONSIDLER BROS.

Quakertown, PA 215-536-1935 New Tripoli, PA 610-767-7611 Oley, PA 610-987-6257

PEACH COUNTRY FORD TRACTOR

Richwood, NJ 609-589-3953

RODIO TRACTOR SALES Hammonton, NJ 809-561-0141

FRANK RYMON & SONS

Washington, NJ 908-689-1464

LESLIE G. FOGG, INC, 609-935-5145 Bridgeton, NJ