Lancaster County's NEWEST SKID LOADER DEALER

Although we have just begun marketing new John Deere Skid Steer Loaders, these products are not strangers to us. We began selling and servicing skid steers in 1973. Now, we are pleased to offer a complete line of John Deere Skid Steers and Attachments for the agricultural and commercial customer. Call today and ask for Jerry Barger.

A Power To Reckon With

John Deere skid steers are powered by John Deere diesel engines And that means better overall performance, quiet operation, and unsurpassed reliability

^{\$}16,500 \$49,500

\$4,750


• 3375 17-horsepower, 3-cylinder diesel engine SAE operating load – 700 pounds In Stock!

• 8875 61-horsepower, 3-cylinder diesel engine, SAE operating diesel engine SAE operating load - 2,352 pounds In Stock!

Attachments In Stock Now!



• BACKHOES. The Pro 911 (shown) has an exclusive dipper arm that lets you extend reach from its standard 9-feet to 11-feet High-capacity cylinders, beefy boom, and dipperstick The heavy-duty Pro 900 has an industrial-style boom and 9-foot digging depth Both fit 6675 through 8875 The medium-duty 800 has an 8 5-foot digging depth Fits 4475 through 7775



Lanc	aster
Rt. 283 8	& Rt. 772
Mon-Fri.	7:00-5:30

Sat. 7:00-4:00

Lebanon 30 Evergreen Rd. Mon-Fri. 7:30-5:00 Sat. 7:30-Noon

WE SHIP UPS DAILY

JOHN DEERE

TRACTORS

New Holland L250 18HP, Gas Skid Loader JD 510 Loader/Backhoe Brouwer FF 621 Forklift, Ford Diesel,	\$5,995 \$11,000
4 Wheel Drive	^{\$} 19,500
IHC 886 90 HP	^{\$} 11,900
MF 2705 120 HP, Cab	^{\$} 13,500
Deutz 7145 140 HP, Cab	^{\$} 17,500
Steiger ST210 Wildcat, w/Duals, 3 Pt	\$23,500
JD 5400 60 HP, w/Schwartz Loader	^{\$} 22,000
JD 2555 65 HP, MFWD w/JD 245 Loader	^{\$} 24,900
JD 2750 75 HP, MFWD Cab w/Westendorf	
Loader	°29,000
JD 7200 95 HP, Cab, 885 Hrs	\$39,500
JD 4230 100 HP, Year Round Cab	^{\$} 14,900
JD 4320 115 HP, WFE, Canopy	^{\$} 13,900
JD 7800 140 HP, Cab, Power Shift, 2250 Hrs	\$52,500
JD 7800 140HP, Cab, MFWD, Power Shift	°64,500
JD 8450 185 HP, 3 pt Hitch, PTO,	
Duals	*37,900

PLANTING EQUIPMENT

JD 7000 6R30, Conservation Planter, Insect, Monitor \$6,65	50
JD 7000 6R30, Conservation Planter, Liquid Fert, Insect \$5,65	3 5
JD 1240 4R, Planter, Dry Fert, Insect *7	50
JD 752 10 Ft , No-til, Drill \$14,90)0
JD 750 No-Til Drill, 30 ft , Hitch, Markers Liq Fert \$46,00)Ò

FORAGE EQUIP.

JD 716 Forage Wagon	³4,250
JD 5720 S-P Forage Harvester, 4 Wh! Drive, 2300 hrs	^{\$} 54,000
NH 1890 S-P Forage Harvester, w/3R30 Hay P/U	\$21,000
JD 3970 Pull-Type Forage Harvester NH 890 Harvester w/3R30, Hay P/U	^{\$} 14,500 \$2,500
NH 890 Harvester w/3R30, Hay P/U	\$2,500

HAY EQUIPMENT

0% TIL DECEMBE	R 1, 1998
Gehl 412 Hay Rake, Like New	^{\$} 1,995
JD 337 Baler w/JD 30 Ejector	\$6,300
JD 327 Baler w/JD 30 Ejector	\$5,750

USED COMBINES 0%TIL SEPTEMBER 1, 1999

Your 21st Century

Customer-Driven Dealer

JD 4400 Diesel Gear 1976 2975 Hours JD 6600 Diesel, Hydro 1974, 3880 Hours JD 4420 Diesel, Gear, 1980, 3130 Hours JD 7720 Diesel, Hydro 1981 4350 Hours JD 4425 Diesel Gear, 1986 3500 Hours JD 9500 Diesel, Chopper 1989 4360 Hours JD 9500 Diesel, Chopper, 1990

- 3280 Hours JD 9500 Diesel Chopper 1992
- 2875 Hours
- JD 9500 Diesel, Chopper, 1993, 2000 Hours
- JD 9600 Diesel Rear Whl Drive, 1996, 900 Hours

TILLAGE EQUIPMENT

JD 220 18 Ft , Center-Fold Disk JD 1635 12 Ft , Plowing Disk JD 1630 12 Ft , Plowing Disk IHC 475 12 Ft Disk Harrow SOLD Brillion HFCS 20 Ft Field Cultivator Unverferth 16 Ft Wing Fold Perfecta IHC 45 12 Ft Field Cultivator JD 710 5-Tooth Mulch Tiller White 508 5B18 Semi-Mtd Plow JD 2600 4B18 Semi-Mtd Plow JD 825 3B16 Roll-Over Plow JD F145H 4B16 Semi-Mtd Plow Brillion BRH 630 Min-Til Cultivator Brillion BRH 440 Min-Til Cultivator White 324 6R Cultivator

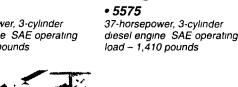


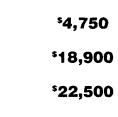
load – 1,670 pounds

In Stock!









\$56,500

\$71,500 \$83,500

\$135,500

\$5,500

\$3,900

\$3,100

^{\$}2,150

\$7,500

\$2,700

\$1,550

\$4,950

\$3,900

\$3,400

^{\$}2,195

·4,450

\$3,150

\$600

°675

MISC. EQUIP.

JD 1600 12 Ft Hydro-Swing JD 1219 9 Ft Mower-Conditioner JD 1219 9 Ft Mower-Conditioner JD 1209 9 Ft Mower-Conditioner Gehl 2170 9 Ft Mower-Conditioner NH 499 12 Ft , Hydro-Swing NH 499 12 Ft Hydro-Swing New Holland 411 10 Ft ESOLD

9,900 \$5,750 ^{\$}3,950 \$2,995 \$2.495 \$7,450 °8,795 \$3,900

JD 27 Flail Mower, 14 Ft

JD 1508 Wing-Fold Cutter, 15 Ft

AC 20 Ft , Wing-Fold, Cutter

JD 450 Hydra-Push Speader w/end gate

Kill Bros Bin Wagon w/Auger

Gehl 315 "Scavenger" Spreader

\$3,500 \$6,000 \$6,800 \$3,500 \$1,950 \$4,195

 BALE SPEAR. Lifts and easily carries round bales up to 5 feet wide Tapered design reduces drag resistance on removal from bale Fits 4475 through 8875

 Steel tracks improve performance in delicate or poor traction areas Fit 4475 through 8875 Skid Steers

JOHN DEERE



Bros.,

2710 Mt. Joy Rd. Manheim, PA 17545 Mon.-Fri. 7:00-5:30; Sat. 7:00-4:00 717-653-2340 1-800-524-3276

30 Evergreen Rd. Lebanon, PA 17042 Mon.-Fri. 7:30-5:00; Sat. 7:30-Noon 1-800-327-6524 717-228-2650