
C18-Lancaster Farming, Saturday. March 21, 1998 ×XXXXXXXXXXXXXXXXXXXXXXXX


CIH 7140 Magnum Creeper, MFD. Duals, RADAR, 4 Rem., New Cond., 215 Hrs. \$71,900 301-845-8894


940 Gehl Self-Unloading Forage Wagon, 12 Ton Tandem **Axle Running** Gear, \$2,500 814-422-8776 Centre Co.

Binkley & Hurst Bros., Inc. Introduces **The New Husky Farm**

Equipment Slim Line Narrow Width Transport Manure Tanker







IN STOCK - READY TO HAUL

5000 Gallon Top Fill, Narrow Transport Width 10'8" with 28Lx26 Tires, 1000 RPM PTO, Long Extended Tongue

Call Today and Ask for Merv 1-800-414-4705

133 Rothsville Station Rd. P.O. Box 0395, Lititz, PA 17543-0395 (717) 626-4705 1-800-414-4705

Farm Plan Fax 717-626-0996



You Can Go Through All The Motions Of Farming, But If You Skimp When It Comes To Maximum Performance In Planting, You May As Well Forget About Record Breaking Profit Making Yields.

Binkley & Hurst Bros., Inc. Offers KINZE® Planters With

More Choices! Better Answers!

"The Ability To Reduce Complex and Difficult Tasks to a Simplicity of Function and Design."

KINZE® Seed Meters: the most dependable, accurage metering in the The KINZE® Row Unit.

Perfect for corn, soybeans, milo/grain sorghum or cotton! Seeds are mechanically singulated, using Finger Pickup (for corn) and KINZE's patented Brush-Type Meters to elimi-nate unncessary seed waste as well as the pumps, adjust-ments and added headaches of air and vacuum systems



Pull Type Planters Superior planting accuracy in narrow rows with KINZE®! Place every seed with precise depth control and exact spac-ing in 15-18 or 19 Interplant rows using KINZE's patent-ed push units and Brush-Type Seed Meters Add the front mounted Double-Frame* option and choose solid or skip

Positive seed-to-soil contact! The ideal envi-ronment for earliest possible seeding emergence. The options to handle a vari-

ety of cropping practices! And, the dependability you expect with quality workmanship and components Double row bearings in the gauge wheels and closing wheels 50% more load capaci-

Reinforced row unit shank

Rugged reliable, reinforced paral-lel linkage <u>Standard</u>, quick-adjustable down force springs and closing wheels

We Sell Complete Replacement Row Units At Our Parts Dept



Easy-assess, end-mounted seed transmissions make ra changes simple Precision cut plated sprockets Rates eve 3% or less Spring-loaded contact drive tires smoo



KINZE® 2500/2600 Twin-Line® Planters For today's more sophisticated diversified producers KINZE's exclusive rotating in line transport as narrow as 11 2 (13 4 on wide row models)

Choose Interplant or liquid/dry fertilizer options

Host of Replacement Planter Parts and Accessories for Many Older Planters, All Types Of Openers & Closers, Box Toppers For Increased Capacity.

Binkley & Hurst offers a

Call Your Planter Specialist, Binkley & Hurst Bros. Today Or Stop In And See Our Sales & Parts Department With A Good Supply Of Replacement Parts In Stock.



Kinze Planters Applicator System For

Adaptability to Smart Box® Electronic Metering of Granular Pesticides.

Binkley & Hurst Bros.

Is Your Authorized

Scienco® Smart Box®

Dealer.

Lock N' Load® Also

Available. Up Time

Service For After Sale

Support. Corn Meter

and Monitor Test

Center And Complete

Overhaul Certified

Planter Service.

Prepare Your Planter For Spring. Call Today Right now! Before you plant! We can offer you the most accurate, full-**Great Harvests** service corn meter test facility around With the Start Here. parts, service support and experience you need to operate efficiently. Let us show you how we can test your corn meters and finetune your planter to ensure the kind of seed-to-soil placement and population accuracy you want for your

SPRING WILL BE HERE SOON! Now Is The Time To Have Binkley & Hurst Bros.

We've Got Your **PARTS** See Binkley & Hurst For All Your Planter **Parts Needs:**

John Deere Case IH At Discount Kinze **Prices** Monosem Kınze-New Idea

today! KINZE - JOHN DEERE - NEW IDEA - KINZE HAVE YOUR CORN PLANTER READY FOR SPRING! Now Testing KINZE • JOHN DEERE • CASE IH • NEW IDEA Computerized Testing Afeans Afare I or Your Afone)! FINGER | ROW UNIT | PLANTER WE REPAIR

best harvest results.

AFTER ROW UNIT IS REPAIRED WE TEST RUN EACH ROW UNIT ON OUR
COMPUTERIZED TEST STAND TO MAKE SURE
EACH UNIT IS PLANTING TO MAXIMUM EFFICIENCY - THEN WE GIVE YOU A READ-OUT OF EACH ROW UNITS' PLANTING ACCUPACY

DEERT . NEM IDEY . KINSE . JOHN DEERE

KLEY-HURS'

Fax 717-626-0996

133 Rothsville Station Rd. P.O. Box 0395 Lititz, PA 17543-0395 (717) 626-4705 1-800-414-4705

