
Binkley & Hurst Bros. &

A Winning Combination with "The Ability to Reduce Complex and Difficult Tasks to a Simplicity of Function and Design."



KINZE® Seed Meters: the most dependable, accurate metering in the field today!

Perfect for corn, soybeans, milo/grain sorghum or cotton! Seeds are mechanically singulated, using Finger Pickup (for corn) and KINZE's patented Brush-Type Meters to eliminate unnecessary seed waste as well as the pumps, adjustments and added headaches of air and vacuum

2000 Pull Type Planters (4 Row N thru 8 Row N)



Positive seed-to-soil contact! The ideal environment for earliest possible seeding emergence. The options to handle a variety of cropping practices! And, the dependability you expect with quality workmanship and components.

Double row bearings in the gauge wheels and closing wheels 50% more load capacity.

Reinforced row unit shank assemblies. Rugged, reliable, reinforced parallel linkage. Standard, quick-adjustable down force springs and closing wheels.



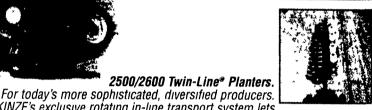




Easy-access, end-mounted seed transmission make rate changes simple. Precision-cut, plated sprockets. Rates every 3% or less Spring-loaded contact drive tires smooth engage/disengage of the drive and reduce residue, rock and mud problems.







Superior planting accuracy in narrow rows with KINZE®!
Place every seed with precise depth control and exact
spacing, in 15", 18" or 19" Interplant® rows, using KINZE's
patented push units and Brush-Type Seed Meters. Add the
front-mounted Double Frame® option and choose solid or
skip Interplant® rows, plus liquid or dry fertilizer! 2700 Front Folding Planters.

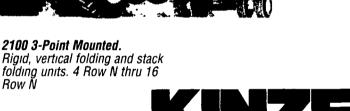
Interplant®!

40' and 60' planting widths! 20" and 30" row spacings! Narrow 14-ft. width transport. Excellent clearance, stability and maneuverability! Plus, the residue management options you're looking for Choose from 16 Row 30",. 24 Row 20", 24 Row 30" or 36 Row 20"



2100 3-Point Mounted.

KINZE's exclusive rotating in-line transport system lets you transport as narrow as 11'2" (13'4" on wide row models). Choose Interplant® or liquid/dry fertilizer options 6 Row N thru 16 Row N





Make It Your Planter Choice!



IT'S NOT TOO EARLY TO THINK ABOUT YOUR PLANTER NEEDS NOW

- * Maybe it's time to consider trading your tired or outgrown planter while new planters are still available
- * If a new planter is not in your budget for this season, now is certainly prime time to have Binkley & Hurst help you bring your current planter to maximum performance.

We've Got Your PARTS - See BINKLEY & HURST For All Your Planter Parts Needs:

John Deere

Case IH

Kinze

Monosem

Kinze-New Idea

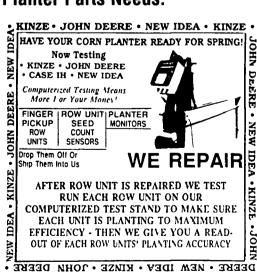
Great Harvests Start Here.



Diagnostic Corn Meter TEST CENTER

Remove Guess Work Performance Call Binkley & Hurst Bros Service Dept Today Drop Them Off or Ship Them In To Us

Note: Planter parts discounts are in effect at Binkley & Hurst Bros. for a limited time only.



Note: Our corn meter and planter monitor test center, processes hundreds of units annually. Increase the proficiency of your planter by having yours tested before Spring planting.

Note: Planter uptime evaluation and service has proven to enhance crop stand establishment and all but eliminate costly and aggravating down time in planting season.

133 Rothsville Station Rd. P.O. Box 0395 Lititz, PA 17543-0395

(717) 626-4705 1-800-414-4705 Fax 717-626-0996



Recommendation! Schedule your uptime evaluation or meter/monitor test with BINKLEY & HURST BROS. TODAY! 1-800-414-4705