<u>30x36x10 Garage</u>

(1) 3'0"x6'8" steel entry door

Painted steel sides, roof and trim

doors

Fully erected

42x96x14

(2) 9'x8' insulated raised panel overhead





SMUCKER CONSTRUCTION

AGRICULTURAL - RESIDENTIAL SPECIALIZING IN POLE BUILDINGS **DAN SMUCKER**

7 135 CHURCHTOWN HOLE 2 NARVON, PA 17555 FAX 717-768-3264 & 3 PRINCEPPORT OF THE PROPERTY OF T

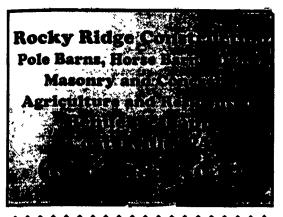
For over **JU** years...Telmark

Lease financing for the farm and rural marketplace

 New Buildings • New & used Equipment

Vehicles

800-451-3322 http://www.telmark.com





For All Your Building Needs

- Custom Orders, Minimum 7.000 Board Feet
- Buying Standing Timber and Logs

CALL 1-800-326-9542

LEWISBURG, PA Monday - Friday 7 AM To 5 PM

29 ga. Roofing or Siding \$.70 to \$1.20 Per Lin Ft.

Brown Lt. Gray

Black White

Dark Green

Lt. Stone

Galvanized

This is a trailer Load of Misc. Length and Colors Mostly Good Prime Material

Was Mis-Cut or Overrun –

265 Meadow Valley Rd., Lititz, Pa.

Call or Stop In, Make Deal

717-626-9674 • 800-582-9956

717-627-6892 - Fax

Mailing Address: P.O. Box 956, Ephrata, PA 17522

\$ WHOLE\$ALE \$

Prime, secondary, structure pipe Farmers, Manufacturers, Fabrication Will Cut To Your Size Needs — STEEL TUBING

11/2" Sq. 2"x2" Sq. 21/2" Sq. 4"x4" Sq. 3"x3" Sq.

3"x2" Rect. 20' to 24' Lengths/1/4" to 1/4" Thick

BRICKER'S PIPE YARD

717-261-0095

1970 Frank Road Chambersburg, PA 17201

2"x4" Rect.

Be IN BEFORE It Snows.

\$ 139.95 **≲**Financing**⊰** Μo



24 x 30 Oxford INCLUDES FREE FOUNDATION

Single Story, 2-Car with Foundation \$79/Mo

800-722-0466

Mo.


Sturdy Built Mfg.

Greenhouse Buildings

"Poly-Covered Engineered Structures"

- Calf & Heifer Facilities
- Freestall Barns
- **Machine Sheds**
- Round Bale Storage Units

Complete packages. Including erection.



POTOMAC VALLEY SUPPLY (301) 223-6877

Mon - Fri. 7:30 - 5:00 ask for Bob

STEEL BUILDINGS **Factory Direct Prices**

Industrial - Commercial - Agricultural

In Stock Metal Building Supplies: Girts, Purlins, Sheeting, Etc.

Scenic Ridge Construction 48 Queen Road Gordonville, PA 17529

Contact Elam or Carl Phone: (717) 768-7522 Fax: (717) 768-8522



E BUILDING SPECIALS



24x24x8 Garage

- (2) 9'x7' insulated raised panel overhead
- (1) 3'0"x6'8" steel entry door
- Fully erected
- · Painted steel sides, roof and trim

<u>32x56x12</u>

- \$11,700.00 (2) 16'x12' split sliding doors (centered in
- (1) 3'0"x6'8" steel entry door
- Painted steel sides and trim
- Plain galvalume roof
- Fully erected

Conestoga Buildings Inc.

 Painted steel sides and trim Plain galvalume roof FINANCING AVAILABLE 1-800-544-9464

Free Color Brochure

• (2) 20'x14' split sliding doors (centered in

• (1) 3'0"x6'8" steel entry door

\$22.500.00

\$8,200.00

BUY FACTORY DIRECT



SUPER HEAVY STEEL **BUILDINGS!**

- Equipment storage
- Workshops
- Hay and animal shelter
- 100% made in the U.S.A
- 20 year warranty
- Do-it-yourself/ easy, fast construction

Available models:


25x32 (2 left)

30x44 (3 left) 50x100 (2 left)

40x62 (4 left) 55x200 (2 left)

Factory Direct 800/825-5059





- Horsebarns
 Riding Arenas
 Livestock Facilities • Implement Sheds • Storage Buildings • Garages
- ★ Quality Built, Custom Engineered; Agricultural, Commercial and Residential Buildings.
- ★ 20 Yr. Painted Steel Siding & Trims With A Large Selection Of Colors.
- ★ TI-II, Cedar Board & Batten And Vinyl Siding Also Available. ★ Custom Designed Dutch Doors & Horse Stalls.

Call Us For A Free Estimate - Fully Insured KW Construction

Bethel, PA 19507 (717) 865-0825 1-800-664-3154

