


96" Cut; 120 HP Center Gearbox; 90 HP Outboar Gearboxes; Pan Blade Carners; Updraft Blades; Ca 4 Driveline; Silip Clutch Protection; Lift or Pull Type; 340 or 1000 RPM; Replaceable Skid Shoet Rated for 2" Diameter Material; Safety Deflector



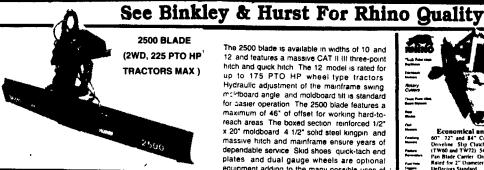
Check For Sizes In Stock



9 Foot7 In Stock

Versatile Blade! 7' or 2' Moldboards Rated for

Moldboard Rated for 95 PTO HP Maximum; Hydraulic or Manual Mainframe Swing, Moldboard Pivot, and Moldboard Tilt; 30° Maximum Offict; 3" Kingpin; Cat L. II Three-Point Hitch and Ouick Coupler, 3/8"x17" Moldboard: 1/2"x6" Replaceable Cutting Edge; \$17-983 Lbs.; End Plates, Skid Shoes, Gauge Wheel



Also **Rhino Batwing Cutter** With 180 HPO 50. P Gear **SR15**

Heavy-Duty Features! 15' Cut; 540 or 1000 RPA; Cut 5 Main Drivellan; Cut 4 or 5 Wing Dri lans; Pan Blade Carsion; 6' Blade Overlag; Mechanimi Level-Lift A: 10-Gauge Donk; 1/4"a10'A" Side Stiets; Pull Surival Clevin His

The 2500 blade is available in widths of 10 and 12 and features a massive CAT II III three-point hitch and quick hitch The 12 model is rated for up to 175 PTO HP wheel type tractors Hydraulic adjustment of the mainframe swing mointhoard angle and moldboard tilt is standard for pasier operation. The 2500 blade features a maximum of 46" of offset for working hard-toreach areas. The boxed section reinforced 1/2" x 20" moldboard 4 1/2" solid steel kingpin and massive hitch and mainframe ensure years of dependable service. Skid shoes quick-tach end plates and dual gauge wheels are optional equipment adding to the many possible uses of the 2500 blade





A Heavy-Duty Blade for Heavy-Duty Work!

8' or 10' Moldboard Rated for 190 and 160 PTO HP Tractors, Respectively; Hydraulic or Manual Mainframe Swing, Moldboard Pivot, and Moldboard Tilt; 37" Maximum Office; 4" Kingpin; CAT II, III Three-Point Hitch and Quick Coupler, 1/2"x18" Moldboard; 1/2"x6" Replaceable Cutting Edge; 1447-1618 Lba; End Plates, Skid Shoes, Gauge Wheel Optional.

IN STOCK AT BINKLEY & HURST NOW!



NKLEY-HURS]

- BROS.INC. -

Medium-Duty Blade at an Economical Price! 7' or 8' Moldboard; Rated for 85 FIU HP Tractors Maximum; Manual Mainfranae Swing, Moliboard Pivot, and Moldboard Tilt; 30° Maximum Offset; 2% "Kingpin; CAT I-II Three-Point Hitch; 3/8"x17" Reinforced Moldboard; 1/2"x5" Replaceable Cutting Edge; 628-678 Lbs. (Approx.)

133 Rothsville Station Rd.

Lititz, PA 17543

(717) 626-4705

1-400-414-4705

5'-6' and 7' Models Quality

A Tough and Economical Cutter!

Shear Bolt or Slip Clutch Protect tion; 60 HP Gearbox; Pan Blade Carrier; Updraft Blades; CAT I Three-Point Hitch: 10-Gauge Rated for 1" Diameter Material: Safety Deflectors Standard.



The Industry Standard In Medium-Duty


900 9 Foot In Stock

A Very Tough and Versatile Blade! 7' or 8' Moldboards Rated for 125 PTO HP Maximum; 9° l'Aoldboard Rated for 95 PTO HP Maximum; manual Mainframe Swing. Moldboard Pivot, and Moldboard Tilt; 30" Offset Maximum; 36 "No-Wrench" Adjustments; 3" Kingpin; CAT I, II Three Point Hitch and Quick Coupler, 3/8x17" Moldboard; 1/2"x6" Replaceable Cut-ting Edge; 779-882 Lba.; End Plates, Skid Shoes, Gauge Wheels Optional.

CASE H

Binkley & Hurst Hay & Forage Bonanza

Now's a great time to buy Case IH hay and forage equipment from Binkley & Hurst Bros. in Lititz. For a limited time Case IH is offering 0% financing for 36 months on all NEW Case IH hay and forage equipment. Invest today in one of the industry's most productive lines of balers, mower conditioners, windrowers, and forage processing systems. Your Case IH dealer provides expert service, genuine Case IH parts, and now, 0% financing for 36 months from Case Credit. So visit Binkley & Hurst, in Little for this limited time offer.



Financing for 36 months on all new **Case IH hay and** forage equipment

Timing: August 1, 1997 through September 30, 1997

Eligible New Hay and Forage Machines

- Pull Type Windrowers
- S.P. Windrowers & Heads Rale Accumulators • Forage Marvestors & Monds
- Mouver Conditioners

15 Foot High Speed Disc Mower Get A Super Deal Now! We Are Ready To Deliver A Quality Diesel Powered Disc Mower with Air Conditioned Cab



Farm Plan.

· Designed for easy maintenance and serviceability And, you get more than just a high-capacity windrower. We are committed to providing you with genuine Case IH parts, professional and reliable service support, and flexible financing.

70.010(1) 1077-027

See the 8850 windrower today! In Stock at Binkley & Hurst Bros.

The Cutting Edge Case IH 8850 Self-Propelled Windrower

New standards for high-volume huy producers. First of its kind self propelled rotary disc machine Proven, reliable 152-HP, six cylinder Case IH diesel engine

15'3' non stop cutting in the highest crops Up to 40% higher ground speeds means more acres per hour

Convenient, easy to operate Deluxe cab for the ultimate in operator comfort
 Conveniently located controls for on-the-go adjustments

Unobstructed view for increased maneuverability and full header visibility

See Binkley & Hurst Bros.

for New Case IH Quality

Hay Tools In Stock

(1) 8520 Square Balers With or Without

(2) 8430 Round Baler, 47" Width x 51"

(3) Economy Model 8330 9 Foot Mower

riunger Speed, ini

Buy Yours Now!

Conditioner

Throwers, Tractor Pull or Horse Drawn

Models In Stock, 92 Stroke Per Min.

Diameter, Hard Core Tight Wrap Can

Finish Off Bale At 30" Dia. If Desired

Case IH 600 Forage Blowers In Stock!

(5) 8850 15 Foot Self Propelled Diesel Cab

(6) 8360 Center Pivot Swing Frame 12 Foot

Disc Mower Conditioner

"NEW"

From Case IH and Binkley & Hurst Bros. Inc. Binkley & Hurst Bros. Inc. Has A New Case IH Round Silage Baler In Stock For Immediate Delivery! Exercise Your Haying Options And



Reduce drydown time by haying in the 50-60% moisture range Handle high-moisture or dry crop with ease with

the 77-inch wide pick up head Reduce time changing twine balls with the new high-capacity twine box Endless belts with no laces to break or wear out

for increased reliability Speciafically designed and built to handle high-moisture crop for nutritious bales up to 2,400 lbs
 Variable chamber provides the flexibility to choose

a bale size from 30 to 60 inches Optional bale elector and bale shape match your operational needs
Standard gauge wheels reduce the possibility of

pick-up damange in uneven terrain addition to productive balers, we are committed to providing you with a value-priced, genuine Case IH parts, professional and reliable service and flexible

For a hedge against the weather, stop in for the details on the 8435 Silage Special!

New Case IH Wet Hay (Or Dry) Square Baler In Stock at Binkley & Hurst Bros. For A Super Preseason Deal **Top Productivity** Wet or Dry



New Case IH High Moisture Square Baler. We Have A Baler in Stock For You. Bale Wet OR Dry Up To 1000 Lbs. 31.5"x34.4"

CASE IH 8575 Mid-Size Center-Line Baler

Heavy-duty construction for high capacity baling Consistent bale weight and density regardless

of varying manure conditions Slow-speed, long-stroke plunger for smoother

Extra wide pick-up for increased capacity with less leaf loss

Large transport payload. Build to provide the dependability you require and expect. Standard double-tie

Super Quality -Super Price On Hard Core Baler

In Stock Ready To Bale

- New Case IH Round

Baler Model 8430

47" Wide and Variable

Dia. 31" to

51" Hard Core

Step Up To

Quality Today -

Ask For Landis

knotters for improved tying performance and less twine breakage Deluxe electronic monitors to track baling **functions** Optional bale ejector

and roller chute for easy removal of highmoisture silage bales.

And, you get more than a high-production baler. You can count on us for genuine, value-priced parts, professional and reliable service support, and flexible financing.

For increased baler productivity, see the 8575 baler at your CASE IH dealer todayl

In Stock at Binkley & Hurst Bros. NOW!

11000(1 SW1001)

BINKLEY & HURST BROS., INC.

133 Rothsville Station Rd. P.O. Box 0395, Lititz, PA 17543-0395 Located 1/2 Mile North of Rothsville

(717) 626-4705

1-800-414-4705 Fax 717-626-0996