

Lancaster Graded Sow And Boar Sale

Lancaster, Pa. Report Supplied by USDA For Tuesday, Aug. 13, 1996 TOTAL HOGS: 218.

GRADE 1-3: 14 HEAD 323-376 LBS. 51.50-51.75; 13 HEAD 431-432 LBS. 51.00; 27 HEAD 480-486 LBS. 54.75-55.35; 28 HEAD 520-523 LBS. 56.75; 32 HEAD 567-639 LBS.

54.75-54.85. MEDIUM US#1-2: 32 HEAD 355-421

LBS. 46.75-47.75. BOARS: 16 HEAD 524 LBS. 42.00; 7 HEAD 236 LBS. 41.00.

State Graded Feeder Pig Sale

Carilsie Livestock Market, Inc. Friday, August 9, 1996 RESULTS ON 1169 PIGS. TREND:

COMPARED TO JULY 26 SALE, PIGS WERE 5.00-10.00 LOWER. ALL PIGS ARE FROM QUALIFIED OR MONITORED HERDS; THEY WERE WEIGHED ON ARRIVAL AND SOLD BY THE HUNDREDWEIGHT.

US#1&2: 894 HEAD. 60 HEAD 36-39 LBS. 88.00; 145 HRAD 41-49 LBS. 71.00-89.00; 418 HEAD 51-59 LBS. 65.00-83.00; 163 HEAD 61-69 LBS. 65.00-73.00; 108 HEAD 71-79 LBS. 64.00-68.00

US#2: 216 HEAD. 11 HEAD 24-29 LBS. 80.00; 17 HBAD 38-39 LBS. 75.00; 112 HEAD 40-49 LBS. 68.00-78.00: 53 HEAD 52-59 LBS. 67.00-76.00; 14 HEAD 65-69 LBS. 65.00; 9 HEAD 74-109 LBS. 50.00-55.00.

US#2-3: 30 HEAD. 23 HEAD 27-39 LBS. 65.00-70.00; 7 HEAD 40-110 LBS.

30.00-50.00. AS IS: 29 HRAD. 29 HEAD 42-90 LBS.

5.00-15.00. NEXT STATE GRADED FEEDER PIG SALES FRIDAY, AUG. 23 AND SEPT. 13. RECEIVING FROM 7 A.M.-11 A.M.

SALE 1:30 P.M. SHARPI

Hatfield Direct Hatfield, Pa.

Reports Supplied by Packer For Monday, August 12, 1996 And Wednesday, August 14, 1996 MONDAY

TOTAL HOGS: 6138. LAST WEEK: 6250. TREND: COMPARED TO LAST MON-

DAY .50 HIGHER. 55.5%-56.4% 216-269 LBS. BASE

62.00. 56.5%-58.4% 216-269 LBS.

62.83-63.67 58.5%-60.4% 216-269 LBS.

64.50-65.34. FEW 216-269 LBS. 66.17.

GOOD'S RECEIVING MONDAY CASH: 61.75. WEIGHT AND GRADE AVAILABLE. WEDNESDAY

TOTAL HOGS: 6194. LAST WEEK: 6102. TREND: COMPARED TO LAST WED-NESDAY: 1.42 LOWER.

55.5%-56.4% 216-269 LBS.: BASE: 56.5%-58.4% 216-269 LBS .:

61.58-62.42.

58.5%-60.4% 216-269 LBS.: 63.25-64.09. FEW 216-269 LBS.: 64.92.

GOOD'S RECEIVING WEDNESDAY: NO SALE; WEIGHT AND GRADE AVAILABLE.

Middleburg Hog Report Middleburg, Pa.

August 12 and 13, 1996 Report supplied by PDA

266 HEAD. BARROWS AND GILTS **STEADY TO STRONG. US#1-2 220-260** LBS. 61.50-63.00; #1&3 230-270 LBS. 58.25-61.50.

SOWS: US#1-3 340-650 LBS. 46.00-54.50.

BOARS: FEW ALL WEIGHTS 34.50-37.25

FEEDER PIGS: 137 HEAD. US#1-3 20-40 LBS. 22.00-31.00 HEAD.



Good's Hay

Leola, Pa. Wed., August 14, 1996 Report Supplied by Auction TOTAL LOADS: 55. MIXED HAY: 72.00-215. CORN: 150.00-169.00. STRAW: 42.00-112.00. TIMOTHY: 30.00-200.00.

GRASS: 82.00-145.00.

OAT HAY: 83.00.

ALFALFA: 107.00.

OATS: 2.25 BU.

Regional Hay August 12, 1996

Eastern, Pa.
HAY & STRAW MARKET FOR EASTERN PA - (ALL HAY NO. 2 AND BETTER. PRICES PAID BY DEALERS AT THE FARM & PER TON.) HAY AND STRAW STEADY TO STRONG.

ALFALFA 85.00-110.00; MIXED HAY 75.00-115.00; TIMOTHY 75.00-115.00; STRAW 45.00-70.00; MULCH 25.00-35.00.

SUMMARY OF LANCASTER CO. HAY AUCTIONS FOR WEEK ENDING 08/09/96. PRICES PER TON: LOADS: 131 HAY, 34 STRAW **29 BAR CORN.**

ALFALFA 90.00-140.00; MIXED HAY 70.00-150.00; TIMOTHY 80.00-152.00; STRAW 55.00-100.00; BAR CORN 155.00-175.00

SUMMARY OF CENTRAL PA HAY AUCTIONS FOR WEEK ENDING 08/09/96. PRICES PER TON: LOADS: 57 HAY, 13 STRAW & 37 EAR CORN. **ALFALFA 84.00-132.50; MIXED HAY** 60.00-126.00; STRAW 40.00-60.00; EAR CORN 140.00-185.00.

Westminster Hay Westminster, Md.

Tuesday, August 13, 1996 Report Supplied by Auction

25 LOADS. ALFALFA: 1.70-2.90 BALE. TIMOTHY: 57.50, 2.60 BALE, 18.00 LARGE ROUND.

MIXED HAY: 2.00-2.70 BALE. GRASS: 1.25-2.10 BALE. STRAW: .75-1.50 BALE.

Grain Market

Wheat bids continued lower today, pressured by slow export business. Com bids remain mixed with overnight export sales offering support and weakness in wheat pit, weighing on bids. Soybean bids turned higher on active fund buying after Tuesday's loss. Wheat 2 to 8 cents lower. Com mixed, 5 cents higher to 17 cents lower. Sorghum steady to 4 cents lower. Soybeans 3 to 8 cents higher. Export News: Commodity Tonnage Del date Morocco Corn 50,000 Oct/Nov Totals: Corn 50,000 tonnes. Date Change Year ago Truck Bids: 08/14/96 08/13/96 08/16/95 Wheat: Kansas City (HRW, ORD) 4.95-4.96 dn 4 4.59-4.64 Minneapolis (DNS, 14%) 5.02 dn 8 1/4 4.67 Portland (SW) 4.96-4.99 dn 2-5 4.57-4.61 St. Louis (SRW) 4.58-4.61 dn 5 3.89-3.91 Corn, US 2 Yellow: Kansas City 5.08 up 5 2.85-2.88 Minneapolis 4.49 3/4 dn 15 1/4 2.46 1/4 Southern Iowa 4.51-4.75 dn 17-10 2.63-2.67 Omaha 4:87-4.98 up 4-5 2.69-2.71 Soybeans, US 1 Yellow: Kanss City 8.17 up 8 6.05-6.06 Minneapolis 8.05 up 8 5.55 Southern Iowa 8.15-8.21 up 6-8 5.76-5.79 Cent IL Processors 8.27-8.39 dn 2-up 3 5.94-6.03 Futures Close: Kansas City (Sept) Wheat 4.81 dn 4 4.49 Minneapolis (Sept) Wheat 4.67 dn 3 1/4 4.37 Chicago (Sept) Wheat 4.56 dn 4 1/4 4.23 3/4 Chicago (Sept) Corn 3.77 3/4 up 4 3/4 2.81 1/4 Chicago (Dec) Com 3.49 unch 2.79 1/2 Chicago (Nov) Soybeans 7.89 up 8 6.00 Export Bids: Barge or rail, Port of New Orleans or North Texas Gulf. US 1 HRW Wheat, Ord. Protein: 5.24 dn 4 4.91 US 2 SRW Wheat: 4.78-4.81 dn 3 1/4 4.40 3/4-4.44 3/4 US 2 Yellow Com: 5.17 3/4 up 4 3/4 3.21 1/4-3.22 1/4 US 2 Yellow Sorghum: Rail 7.34 unch 5.29 Barge 7.09-7.13 dn 4-unch 5.56-5.59 US 1 Yellow Soybeans: 8.41-8.42 up 7-8 6.40-6.41

National

ST. JOSEPH, MO **AUGUST 14, 1996**

August 12, 1996
Report supplied by PDA
COMPARED WITH LAST MON-DAY'S MARKET SOUTHEASTERN, CENTRAL, AND SOUTH CENTRAL PA: CORN AND WHEAT STEADY TO .25 HIGHER, BARLEY STEADY TO .20 HIGHER, OATS AND EAR CORN STEADY TO STRONG, SOYBEANS STEADY TO .30 HIGHER, PRICES PAID DELIVERED TO DEALERS DOCK: ALL PRICES PER BUSHEL, EXCEPT EARCORN PER

Pa. Grain

SOUTHEASTERN PENNSYLVANIA CORN NO. 2-Y RANGE 5.00-5.43, AVERAGE 5.17, CONTRACT FOR HARVEST 3.21-3.45; WHEAT NO. 2 RANGE 4.50-5.03, AVERAGE 4.75; BARLEY NO. 3 RANGE 3.10-3.60, AVERAGE 3.34; OATS NO. 2 RANGE 2.00-2.50, AVERAGE 2.26; SOYBEANS RANGE 7.25-7.94, MOSTLY 7.40-7.94, AVERAGE 7.55, CONTRACT FOR HARVEST 7.24-7.44; FEW REPORTED GRAIN SORGHUM #2 RANGE 4.88, AVERAGE 4.88, CONTRACT FOR HARVEST 3.19; EAR CORN RANGE 141.00-165.00, AVERAGE 151.64. SOUTH CENTRAL

PENNSYLVANIA

CORN NO. 2-Y RANGE 5.00-5.25, FEW REPORTED 5.45, AVERAGE 5.23; WHEAT NO. 2 RANGE 4.20-4.60, AVERAGE 4.40; BARLEY NO. 3 RANGE 3.20-3.60, AVERAGE 3.36; OATS NO. 2 RANGE 2.15-2.40 FEW REPORTED 1.95, AVERAGE 2.21; SOY-BEANS RANGE 7.15-7.65, AVERAGE 7.49; EAR CORN RANGE 125.00-150.00, **AVERAGE 136.43.**

SOUTHEASTERN, CENTRAL & SOUTH CENTRAL SUMMARY

CORN NO. 2-Y RANGE 5.00-5.45, AVERAGE 5.28; WHEAT NO. 2 RANGE 4.20-5.03, AVERAGE 4.58; BARLEY NO. 3 RANGE 3.00-3.60; AVERAGE 3.31; OATS NO. 2 RANGE 2.00-2.50, AVERAGE 2.21; SOYBEANS NO. 1 RANGE 7.15-7.80, AVERAGE 7.47; EAR CORN RANGE 125.00-165.00, AVER-AGE 144.38.

CENTRAL PENNSYLVANIA

CORN NO. 2-Y RANGE 4.95-5.50, **AVERAGE 5.19; WHEAT NO. 2 RANGE** 4.10-4.70, AVERAGE 4.34; BARLEY NO. 3 RANGE 3.00-3.60, AVERAGE 3.23; OATS NO. 2 RANGE 2.00-2.35, AVERAGE 2.16; SOYBEANS NO. 1 RANGE 6.95-7.50, AVERAGE 7.27; EAR CORN RANGE 126.00-145.00, AVER-

WESTERN PENNSYLVANIA

CORN NO. 2-Y RANGE 4.93-5.28, **AVERAGE 5.15; WHEAT NO. 2 RANGE** 4.30-4.50, AVERAGE 4.40; BARLEY NO. 3 RANGE 3.26-3.40, AVERAGE 3.33; OATS NO. 2 RANGE 2.00-2.40, AVERAGE 2.26; SOYBEANS RANGE FEW REPORTED 7.35, AVERAGE 7.35, EAR CORN RANGE FEW REPORTED 130.00-140.00, AVERAGE 135.00.

MONTH AGO CORN NO. 2-Y 5.57; WHEAT NO. 2 4.64; BARLEY NO. 3 3.19; OATS NO. 2 2.45; SOYBEANS NO. 1 7.87; EAR

CORN 150.00. YEAR AGO

CORN NO. 2-Y 3.09; WHEAT NO. 2 3.86; BARLEY NO. 3 1.66; OATS NO. 2 1.42; SOYBEANS NO. 1 5.69; EAR CORN 84.59.

Forney Longenecker

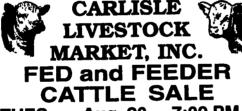
Vice President/Financial Consultant Commodities

SMITH BARNEY 717-295-8914 800-441-1997

A Member of Travelers Group T


SMITH BARNEY INC. 29 East King Street Suite 200


Lancaster, PA 17602-2852



Aug. 20 TUES.

Evenings Jim (717)249-2359





Lancaster Stockyard 717-397-5136 1147 Lititz, Pike, Lancaster, PA

OFFER ALL CATTLE & HOG FEEDERS TWO MARKETING DAYS

Monday

9 AM:

Goats, Slaughter Calves, Sheep/Lamb **Small Calves**

9:30 AM: Bulls, Heifers, Steers, Cows

1 PM:

Wednesday

6 AM-NOON

Hog Receiving

FEEDER CATTLE SALE 3RD WEDNESDAY

OF EACH MONTH **GRADED SOW SALE**

2nd & 4th TUESDAY, EACH MONTH Recieving - 6 A.M. - 11 A.M.

STEVAL SOLBID VILLE STEVEN STE FEEDER PICE DIRECTOR STATE

PENNFIELD **GRAIN BANK**

PENNFIELD'S HAGERSTOWN **GRAIN ELEVATOR**

(Clear Spring) IS NOW READY TO RECEIVE WET SHELL CORN.

Prices Week Of 08/19/96 \$5.91 Bu. Corn Soybeans \$8.15 Bu. Barley \$3.70 Bu.

No Storage Charges **Prices Updated** Weekly

Grain Bank Balance Shown On Each Invoice No Hidden Charges

For every ton of qualifying dairy feed purchased you will receive one ton of grain back hauled at no charge

Call 1-800-732-0467 pennfield feeds

Four Sections

Ida's Notebook.....B 7 All Gardens.....B16

Grazing GazetteC 4 Poultry Pointers...... C 5 **DEPARTMENTS** Editorial A10 Farm Calendar......A10 Futures A16 Mailbox Markets.....B17

COLUMNS

Sale ReportsB21 Public Auction Register......B23 Classified Ads....... C 5 HOME AND YOUTH

Home On The Range B 6 Cook's Question Corner B 8 Kid's KornerB10 Farm Women Societies......B12 You Ask, You Answer......B24

Homestead Notes B 4

FEATURES
Morrison Cove A17
Bidders Generous A23
Shippensburg FairA24, A38
Kutztown Swine A24
No-Till Vegetables A25
Bedford Dairy Show A26
South Central Show A28
Paso Finos A30
Central Western Dairy A30
Hay Winners A32
USDA Deputy Secretary A36
What's New? A37
Walnut RidgeB 4
Bedford AuctionB 7
Achievement DaysB 9
Huntingdon Dairy PrincessB 9
Selective MutismB11
Bedford Dairy PrincessB13
Ag Progress ContrastsB14
DAIRY

Holstein Field Day...... A22

Lancaster DHIA.....B17