

# HAMILTON EQUIPMENT, Inc. WHOLESALE DISTRIBUTORS


PHONE 717-733-7951 P.O. Box 478, EPHRATA, PA 17522

For Your Nearest Dealer Please Call Us!

# FARM LUND INC.

### Round Bale Wrapper and Mover

"Two machines in one" This three point hitch, hydraulic bale wrapper not only wraps bales fast but can be used to move the bales to the barn or feed lot. A one man operation at its' best for feeding high quality balage.



### **GENERAL SPECIFICATIONS**

Horsepower requirement - 65+ • 2 sets of hydraulic remotes required Round bale width - 39" to 60" • Round bale diameter - 54" to 60" Wrapping time - approximately 2 minutes

## ////**/-**JF-/ **CR Rotary Tedder Rake**

#### 100% good clean raking

The CR Rotary Tedder Rake provides effective windrowing of two swaths up to 7°. It also rindrows spread crop into one rell-shaped and stable swath.

#### Unique swath rollers


JF's patented swath rollers form a perfect swath for baler or forage harvesters

Adjusting from spreading to raking is quick & easy simply change the position of the rake tines by using a spring loaded pin.




Working width, raking Working width, spreading Transport width Working speed, max. Power consumption Weight Tire dimension Number of rake tines

9'10" 10'6" 8'10" 10 MPH 16 HP 715 lbs. 400x8-4 2x8



### 12 ton LOW PROFILE **RUNNING GEAR**





Spring loaded lift assist on the tongue is a standard feature of the 12 ton gears. A short turning radius permits tight turns. Built-in steering stops prevent damage from over steering

### **Valuable Dependability**

- Automotive type steering with adjustable solid steel tie rods
- ♦ Heavy duty spindle and hub assembly for long service life
- ♦ Wide 84" tire tread width for added stability and maximum safety
- ♦ Bolster stakes adjust from 38" to 42"



Straight heavy duty spindles lower the gear, allowing an overall lowering of the center of gravity of the grain box. We recommend using this gear with our 365 bushel box.

- Adjustable reach pole for 86" to 128" wheel base Extra long reach pole is available for 132" to 174" wheel
- ♦ Extendable tongue is self locking when backing up for easy hook ups.
- Available in your choice of green and yellow trim or red with off-white trim.

estheld grain augers are built right from the ground up. They're designed and engineered to be tough durable and dependable by people whose only business is augers

Westfield offers a choice of several electric gas or PTO drive styles (SD Model shown) in lengths from 26 to 71 feet and diameters of 6 7 8 and 10 inches

Our new MK Series in 8 10 and 13 inch models feature a simple PTO driven internal mechanical drive – powering both the main auger and intake swing hopper – plus a labour-saving hydraulic lift – to make light work of grain handling chores

When you buy Westfield you know you re getting the best auger your money can buy See your Westfield dealer

