

Ag-Chem's Line-Up for 1996

500 Pull-Type Sprayer




- 500 Gal. Pull Type Sprayer
- 45 Ft. Fully Hydraulic or 47 1/2 Ft. Manual Suspension
- Single or Tandem Axle
- Strong Durable Channel Frame Construction
- Other Options Available

SK400 Skid-Mounted Sprayer




- 400 or 500 Gal. Poly Tank
- 45 Ft. or 60 Ft. Heavy Duty Fully Hydraulic or 47 1/2 Ft. Manual Suspension Boom
- Variety of Pump Options Available
- Manual or Automatic Control Systems Available

750 Pull-Type Sprayer



- 750 Gal. Tandem Axle Pull-Type Sprayer
- 45 or 60 Ft. Fully Hydraulic Self-Leveling Boom
- 150 Series High Performance Ace Centrifugal Pump
- Automated or Manual Sprayer Control System
- Quick TeeJet® Diaphragm Check Valve Plumbing
- Other Options Available

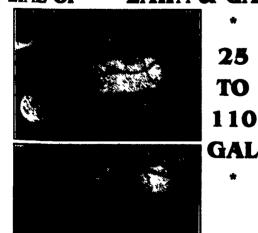
3-Point Hitch Sprayer





- 250 Gal. Poly Tank with S.S. Agitation
- 3-Section Manual or Electric Control Kits
- 47 1/2 Ft. Suspension Boom with Hydraulic Level Available
- Quick TeeJet• Diaphragm No-Drip Nozzle Bodies

SEE OUR NEW

LINE OF LAWN & GARDEN SPRAYERS





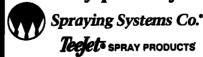




SML & LPFM MOUNTED TANKS

- 360 or 500 Gal. Kits
- Full Length Formed Steel Saddles
- 3x5" Structural Mounting Tubes
- Deep Sumps With Stainless Steel Sprayer Tubes

We carry parts by ...









Hypro

BANU.

DELAVAN.

FOR MORE INFORMATION & A NEW 1996 PARTS CATALOG



CALL TOLL FREE: 1-800-760-8800

Serving the Farming Industry for Over 30 Years 1188 Enterprise Rd., East Petersburg, PA 17520

