E PA & NJ Poultry ATLANTA, GA JUNE 12, 1995

Prices were mixed, ranging lower on the final majority price but slightly higher on the weighted average compared to last week. Offerings from production areas were fully adequate to ample and processing plants have been booked full into late month. Demand light as finished sales were seasonally slow. Undertone barely steady.

HEAVY TYPE HENS (7 POUNDS AND UP) * FINAL PRICE, CENTS PER LB., GENERALLY FOR SLAUGH-TER THE WEEK OF 12-JUN-95 RANGE MAJORITY WTD AVG AT FARM BUY-ER LOADING 8.5-15 CENTS/LB. 8.5-9 9.82 AT FARM PRODUCER LOADING TOO FEW TO REPORT FOB PLANT TOO FEW TO REPORT * WEIGHTS UNDER 7 LBS. SUBJECT TO DIS-COUNT

PREPARED: 12-JUN-95 10:48 AM E Ш

For additional information, please call (404) 347-4121.

Belleville Poultry

Belleville, Pa. Wednesday, June 14, 1995 **Report supplied by Auction** Geese: 4.00-5.00 ea. Turkeys: none. Guineas: none. Roosters: 2.75-4.00 ea. Bantams: 2.25-2.75 ca. Heavy hens: 2.75-3.50 ca. Silkies: 3.50 ca. Muscovy hens: 5.00-5.75 ea. Mixed ducks: 1.75-4.00 ca. Muscovy Drakes: 10.00-11.00 ca. Guinea pigs: 2.00-5.00 ea. Barn pigeons: 2.25 ca. Fancy birds: 2.25-3.00 ca. Japanese quail: 1.00 ca. Peacocks: 25.00 ea. Rabbits: under 4 lbs. .90-3.50 ea., 4-6 lbs. 4.40-6.60 ea., over 6 lbs. 7.25-10.00 ea.

North Atlantic Shell Eggs Thursday, June 15, 1995 **Report Supplied by USDA**

MARKET COMMENT: THE MARK-ET TONE WAS STEADY TO FIRM. DEMAND COVERED THE FULL RANGE, AND WAS MOSTLY MOD-ERATE WITH SPECIALS STILL ENTIC-ING BUYERS. SUPPLIES OF ALL SIZES WERE BARELY ADEQUATE TO OCCASIONALLY FULLY ADEQUATE AND HEDL WITH CONFIDENCE, AND MEDIUMS WERE SOMETIMES LONG. WHITE EGG SUPPLIES REMAINED TIGHT IN AREAS OF NEW ENGLAND. BREAKING STOCK SUPPLIES WERE

ADEQUATE, AND SPOT OFFERINGS WERE AT HIGHER PRICES. A EXTRA LARGE .61-.68, LARGE .59-.66, MEDIUM .47-.49.

Hackettstown

Poultry & Egg Hackettstown, N.J. **Report Supplied by Auction** Tuesday, June 13, 1995

Report Supplied by Auction HEAVY FOWL .35-1.10. LEGHORN FOWL 1.25. GEESE .15-.60. BANTAMS .90. ROOSTERS 1.30-1.50. BUNNIES EACH .60. DUCKS 1.25-2.25. RABBITS .65-1.50. PIGEONS 2.40-3.00. GUINEAS 3.40.

EGGS: WHITE EXTRA LARGE & JUMBO .62-.70, LARGE .28-.65, MEDIUM .22-.38, SMALL .15-.16. BROWN EXTRA LARGE & JUMBO .48-.68, LARGE .30-.50, MEDIUM .20-30.

Pa. Grain June 12, 1995 **Report supplied by PDA**

COMPARED WITH LAST MON-DAY'S MARKET FOR SOUTHEASTERN, CENTRAL, AND SOUTH CENTRAL PA: CORN STEADY TO STRONG, WHEAT STEADY TO WEAK, BARLEY STEADY TO .10 LOWER, OATS MOSTLY STEADY, SOYBEANS UNEVEN, MOSTLY STEADY TO STRONG, EAR CORN STEADY TO 4.00 HIGHER.

SOUTHEASTERN PENNSYLVANIA CORN NO. 2-Y RANGE 2.80-3.11, AVERAGE 2.97, CONTRACT FOR HARVEST 2.71-2.96; WHEAT NO. 2 RANGE 3.60-4.10, AVERAGE 3.81, CONTRACT FOR HARVEST 3.50-3.70; BARLEY NO. 3 RANGE 1.50-1.80, AVERAGE 1.63, CONTRACT FOR HARVEST 1.45-1.70; OATS NO. 2 RANGE 1.50-1.80, AVERAGE 1.66, CONTRACT FOR HARVEST FEW **REPORTED 1.50; SOYBEANS NO. 1** RANGE 5.50-5.85, AVERAGE 5.72, CONTRACT FOR HARVEST 5.69-5.85; FEW REPORTED GR. SORGHUM #2 RANGE 2.50, AVERAGE 2.50, CON-TRACT FOR HARVEST 2.40; FEW REPORTED PER HUNDREDWEIGHT BUCKWHEAT CONTRACT FOR HARVEST 10.90; EAR CORN RANGE

78.00-92.00, AVERAGE 84.12. SOUTH CENTRAL PENNSYLVANIA

CORN NO. 2-Y RANGE 2.70-2.95, AVERAGE 2.85; WHEAT NO. 2 RANGE 3.20-3.50, FEW REPORTED 3.90, AVERAGE 3.40; BARLEY NO. 3 RANGE 1.40-1.65, AVERAGE 1 52-

OATS NO. 2 RANGE 1.40-1.70, AVER-AGE 1.52; SOYBEANS NO. 1 RANGE 5.30-5.70, AVERAGE 5.50; BAR CORN RANGE 70.00-85.00, AVERAGE 77.28. SOUTHEASTERN, CENTRAL &

SOUTH CENTRAL SUMMARY CORN NO. 2-Y RANGE 2.65-3.11 AVERAGE 2.89; WHEAT NO. 2 RANGE 3.20-4.10, AVERAGE 3.61; BARLEY NO. 3 RANGE 1.40-1.90, AVERAGE 1.62; OATS NO. 2 RANGE 1.40-1.80, AVERAGE 1.63; SOYBEANS NO. 1 RANGE 5.30-5.85, AVERAGE 5.62; EAR CORN RANGE 65.00-92.00, AVERAGE 79.31.

CENTRAL PENNSYLVANIA CORN NO. 2-Y RANGE 2.65-3.05, AVERAGE 2.80; WHEAT NO. 2 RANGE FEW REPORTED 3.30-4.00, AVERAGE 3.52; BARLEY NO. 3 RANGE 1.55-1.90, AVERAGE 1.72; OATS NO. 2 RANGE 1.50-1.80, AVERAGE 1.66; SOYBEANS NO. 1 RANGE 5.30-5.75, AVERAGE 5.53; EAR CORN RANGE 65.00-72.00, AVERAGE 68.83.

WESTERN PENNSYLVANIA CORN NO. 2-Y RANGE 2.44-2.83 FEW REPORTED 2.95, AVERAGE 2.63: WHEAT NO. 2 RANGE 3.37-3.70, AVERAGE 3.56; BARLEY NO. 3 RANGE FEW REPORTED 1.40-1.71, AVERAGE 1.55; OATS NO. 2 KANGE 1.50-1.85, AVERAGE 1.64; SOYBEANS NO. 1 CONTRACT FOR HARVEST 5.45-5.50, AVERAGE 5.48; EAR CORN RANGE 54.00-65.00, AVERAGE 59.50.

MONTH AGO CORN NO. 2-Y 2.74; WHEAT NO. 2 3.53; BARLEY NO. 3 1.73; OATS NO. 2 1.62; SOYBEANS NO. 1 5.48; EAR CORN 74.75.

YEAR AGO

CORN NO. 2-Y 3.10; WHEAT NO. 2 3.32; BARLEY NO. 3 2.13; OATS NO. 2 1.64; SOYBEANS NO. 1 6.71; EAR CORN 88.75.

National **Grain Market**

Manure Pits

Retaining Walls

ST. JOSEPH, MO JUNE 14, 1995 Grain and soybean bids climbed sharply

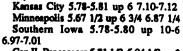
ported by good export demand, fund buying and crop concerns. Wheat 10 to 16 cents higher. Com 5 to 7 cents higher. Sorghum 9 to 12 cents higher. Soybeans 3 to 10 cents higher. Another day of active fund buying in wheat pits and bids continued sharply higher. Export inspections for the week and year to date were larger than expected. Foreign sales have been good this week with Japan, Egypt, Africa, and The Philippines all in the market. Some weakness was noted due to continued harvest pressure. Com bids took another giant step forward in reaction to very good export inspection numbers for the year. Taiwan, South Korea and Malaysia have bought substantial amounts of US com this week. Most of the com crop is in the ground as "Mother Nature" has been good to us this week. However, some traders are concerned that recent wet conditions could have a negative affect on root development if temperatures begin to climb too high. Stronger soybean meal, oil and corn demand pushed soybean bids sharply higher again today. Additional fund buying on the board was also a plus factor. There hasn't been much in the way of export interest so far this week, limiting gains. Export demand:

higher for the second consecutive day, sup-

Purchaser Commodity Tonnage Del date

- Cyprus EEP Barley 24,750 Oct Totals: Barley 24,750 tonnes. Date Change Year ago
- Truck bids: 06/14/95 06/13/95 06/15/94 Wheat:
- Kansas City (HRW, ORD) 4.33 up 16 3.62-3.63
- Minneapolis (DNS, 14%) 4.73 up 11 4.16 3/4
- Portland (SW) 4.55-4.60 up 10-13 3.73-3.77
- St. Louis (SRW) 3.73-3.76 up 11 3.29-3.32

Com, US 2 Yellow: Kansas City 2.82-2.83 up 6-5 2.88-2.90 Minneapolis 2.67 1/4 up 5 2.69 Southern Iowa 2.75-2.77 up 7 2.73-2.77 Omaha 2.68-2.69 up 5 2.74-2.77 Soybeans, US 1 Yellow:



- Cen IL Processors 5.81 1/2-5.94 1/2 up 3 3/4-5 3/4 7.04 1/2-7.15 1/4 **Futures** Close
- Kansas City (July) Wheat 4.05 3/4 up 8 1/4 3.47
- Kansas City (Sept) Wheat 3.98 1/4 up 6 N/A
- Minneapolis (July) Wheat 4.13 up 11 3.56 3/4
- Chicago (July) Wheat 3.86 3/4 up 7 3/4 3.40 1/2
- Chicago (July) Com 2.76 1/4 up 5 2.80 Chicago (July) Soybeans 5.85 1/2 up 5 3/4 7.05 1/4
- Export Bids: Barge or rail, Port of New Orleans or North Texas Gulf. US 1 HRW Wheat, Ord. Protein:
- 4.50 1/4 up 16 3.93
- US 2 SRW Wheat:

3.99 3/4-4.01 3/4 up 8 3/4-9 3/4 3.51 1/2-3.53 1/2

US 2 Yellow Com:


3.06 1/4-3.07 3/4 up 6-6 1/2 2.97-2.98 US 2 Yellow Sorghum:

- Rail 5.18 up 9 5.00 Barge 5.34-5.36 up 12-11 4.96
- US 1 Yellow Soybeans:

6.14 1/2-6.15 1/2 up 6 3/4 7.23-7.23 1/4

- Source: USDA-Missouri Department of
- Ag Market News, St Joseph, MO Belinda Bird 816 238 0678 14:55c






FEEDERS

11:00 A.M.

GOATS





Over 60 years of prompt payment and dependable service.

> Tel. 717-626-5466 FAX 717-627-3599

Buyers and Haulers of Leghorn, Medium, and Heavy Fowl.

Now using carts for the most efficient means of moving sperit fowl.

