

HERD SEEDER CO., INC.

500 and 600 gallon TANDEM AXLE **HPT SERIES SPRAYERS**



Reliable Sprayers

- ♦500 or 600 gallon elliptical polyethylene tank with baffle and deep sump for complete drainage.
- Jet agitation for thorough mixing and excellent chemical suspension.
- Large 16" fillwell with 4" center cap.
- ♦ Adjustable wheel spacings of 60", 70", or 80" centers. (120" optional)
- ♦ Walking tandem axle trailer with ground clearance settings of 23" or 29", three too be too 29", three ton hubs and spindles and 15" x 10" wheels.
- Large front mounted step, platform, and safety rail for easy filling.
- ♦ Three section boom control.
- ♦2½ gai clean water tank for safety
- Available with 28', 30', 40', 45' or 60' heavy duty truss booms with boom skids, 3/4" boom plumbing, and diaphram check nozzles. **DBFT** Flotation boom mount is standard on truss booms

Available with 60' or 80' wheeled booms with ¾" boom plumbing, diaphragm check nozzles, and 4.80x12" boom carrier wheels with built in suspension.

Pump Packages

- Demco single or double piston pump with electric shut-off.
- Hypro belt driven centrifugal pump. Hypro gear driven centrifugal pump.
- ♦ Ace hydraulic driven centrifugal pump.



Available With Hydraulic Fold Booms

so you can get the one of your choice.

The GT-77 (shown right) has been

promoted from a garden tractor/


seeder (shown) to a farm seeder.

tion tires, and an assortment of vehi-

cles, to get the seeding done when ground is wet and soft Why not have

fun while doing your seeding?

Making hard work easy



SHAVER POST DRIVERS

 Set each post in seconds • Crank or hydraulic base plate for plumb-true driving • Front or 3-point mounting • Square post capacity of 7 1/8" to 10 7/8" with a maximum post length of 10' • Drives steel, wood or even a railroad




Midwest Ind., Inc., Ida Grove, Iowa 51445

For fuel economy and better incorporation put a "Buster-Bar" on your chisel plow, disk, field cultivator or plow. The NEW design provides easy adjustment for working or transport positions. The 7/8" diameter teeth bust clods before they dry and harden. Mounted to wing section to fold with unit.


If you prefer to dig... dig with these!

Affordably priced, Shaver diggers give you:

- PTO assembly shield protection from the
- Totally enclosed gearbox
- Straddle-mounted, tapered roller bearings for extra strength
- Replaceable cutting teeth and points
- 3 models to choose from.



Shaver Post-Hole Diggers give you the power you need to dig holes to the depth and diameter you want — quickly and efficiently.



For Your Nearest Dealer Please Contact

WHOLESALE DISTRIBUTORS 717-733-7951 PHONE