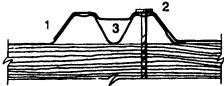
TIRED OF LEAKING **ROOFING? USE**

WHEELING Channeldrain **ROOFING & SIDING**

Exclusive drain channel guards against wind, rain and snow...assures dryness. Wide overlap: Increases strength and

- leak protection at each joint. 2. Wide nailing surface: Makes nailing easier and faster.
- 3. Drain channel: the exclusive leakproof system that prevents capillary action; stays weather tight. This Wheeling feature has insured "dry barns" for thousands of farmers over the past 50 years.



Painted - Galvanized

Large Inventory In Stock • Doors • Windows • Paint • Nails • Trim - Screws • Soffit • Fascia Spouting • Door Track • Side Rails •

> 12 Colors in Stock More Available In 3-10 Days

A.B. Martin Roofing

Roofing • Siding & Supplies 150 Slate Road, Ephrata, PA 17522 (717) 445-6885 (717) 354-5076 -

STEEL BUILDINGS

EASY TO ERECT

(2 Left) 25x40 (3 Left) 32x42

(1 Left) 40x60 (2 Left) 50x100

!!! FACTORY CLEARANCE !!! !!! 40% OFF !!!

American Steel Arch Inc.

Manufactured in Pittsburgh, PA

FACTORY DIRECT

1-800-942-1234 **NATIONWIDE**

METAL BUILDINGS

Commercial • Industrial • Agricultural



Barns and Riding Arenas Mini Storage **Sports Complexes**

Warehouses / Office

· - Buildings

Your Building Delivered in **ONLY FOUR WEEKS**

Call For Monthly Specials (610)690-2977

P & B CONSTRUCTION

"Let Us Assist You In The Design Of Your Next Building Project.





Timber Tech Engineering, Inc.

CONSULTANT ENGINEERS 256 W. Franklin Street Womelsdorf; PA 19567

(610) 589-4589 (610) 589-5384 FAX

BUILDING & FACILITIES PLANNING

* ALLWOOD STRUCTURES * POLE BUILDINGS



LOFT BUILDING

24x32x8 \$ 9,550

\$13,800

\$19,100

24x40x8 \$11,100

30x40x8

32x64x8

STANDARD BÜILDINGS

4,800 24x32x8 \$ 6,000 24x40x8 \$ 7,500 30x40x8

\$11,800 32x64x10 \$17,300

40x80x12 ERECTED PRICES (Includes slider and service door)

We specialize in: Horse Barns, Riding Arenas, Garages, Machine Sheds or Custom Built To Your Specifications

CALL FOR FREE ESTIMATE AND BROCHURE

1-800-247-0241

H. SCHWARTZ & SONS, INC.



STALLS, PENS, FEEDERS, FENCING,

BUILD YOUR OWN AND SAVE BEST PRICES ON NEW AND USED PIPE 302-656-0276 or 215-331-4240 LIGHTNIN Mate Installation on mailed all toll free: 800 532-0990

POLE BUILDINGS Custom built to your specifications 800/842-0276

POLE **BUILDINGS**

"KOHLER & KOHLER" WE SPECIALIZE IN POLE CONSTRUCTION



We're Building Our Business On **Customer Satisfaction And Quality** Construction. We Are Prepared To Meet Your Building Needs At **Saving Prices**

> **Please Call For Your Free Estimates** (717) 252-2874

Fiberglass Panels

Flat sheets and rolls, A and B grade. Excellent for parlors: packing houses, etc. Water resistant. Also large volume of corrugated and skylight panels. Delivery Arrangements Available

> Mark's Fiberglas Sales

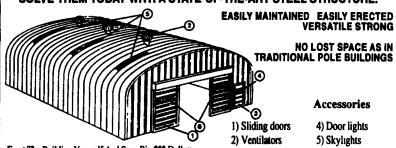
DuBois, PA

(814) 583-5931 (814) 583-7667

STORAGE PROBLEMS???

AT LAST, THE ANSWER!!!

SOLVE THEM TODAY WITH A STATE-OF-THE-ART STEEL STRUCTURE.



Erect The Building Yourself And Save Big \$\$\$ Dollars

3) Service doors

5) Skylights 6) Sliding door lights

Call or Write Today For FREE Details and Brochures ₹ 800-854-5568 or 717-927-8222

"Meeting Tomorrow's Building Needs Today" BLUE MOUNTAIN STRUCTURES


RD #1, Box 571, BROGUE, PENNSYLVANIA 17309

Route 41 Atglen, Pa. 19310

800-964-1550 610-593-3500 fax 593-2510

... LOCATION ... 20 miles East of Lancaster, PA on RT 41 or 20 miles North of Wilmington, Deleware

Post & Frame Building Materials Metal Roofing our Specialty



- 20 yr. warranty 26 & 29 Gauge

• Trusses

- Window Doors
- Insulation Overhead Garage Doors Electric Openers

Ask About Special Pricing On Close Out Colors