## Binkley & Hurst Winter Time Hay Tool Sale



- (1) Case IH Model 8340 9' Mower Conditioner w/Oil Bath Drive & Auto. Roll Separation Features In Case Of Plugging.
- (2) Case IH 8530 Square Baler With Thrower, Good Capacity With Up To 100 Stroke Per Minute Plunger Speed, Inline Model Which Eliminates Side Draft Let's Deal Now!
- (3) 8520 Square Balers With or Without Throwers, Tractor Pull Or Horse Drawn Models In Stock, 92 Stroke Per Min. Plunger Speed, Inline Balers Pull Easier, Buy Yours Now!

Factory Discount Programs Are Better For Year End, And Binkley & Hurst Also Has A Better Deal To Make It Worth Your While For Year End Inventory!

New Case IH 1840 Diesel Uniloader In Stock With Winter Cab Enclosure. Ready For Delivery.

BINKLEY & HURST BROS. Sells Cabs and Cab Enclosure Kits - Get Ready For Winter by Seeing Binkley & Hurst Bros. Today!

🖦 1835C, 1840, 1845C 👫 🍽



Of A Dealer Who Tries Harder.

PTO

Horsepower

100

112

Model

5230

5240

5250

Gear\*

Selection

16F/12R

16F/12R\*

16F/12R\*

16F/12R<sup>rt</sup>



Make Binkley & Hurst Your Case IH Dealer & Reap The Benefits

5200 Series

Features

PFC Hydraulics.

A New Case IH Magnum 7210 130 HP All Wheel Drive With A

All New Case IH Forage

Harvester In Stock With

Metal Detector, Special

New In Cab Controls On

Joy Stick Lever

8750 FORAGL

HARVESTER

Diameter, Hard Core Tight Wrap Can

Finish Off Bale At 30" Dia. If Desired

Frame Mower Conditioner With 12 Foot

(4) 8430 Round Baler, 47" Width x 51"

(5) Case IH Model 8360 Center Pivot Swing

(6) Economy Model 8330 9 Foot Mower

Conditioner 12 Foot Cut

(7) Case IH 600 Forage Blowers In Stock!

(8) Small Round Baler Model 8420 39" Wide x

(10) Large Square Baler Model 8570 31"x34"

5'x6' With Variable Size Dia.

(12) 8545 Square Baler Heavy Duty Model

100 Stroke Per Min.

(11) Large Mesh Wrap Round Baler Model 8465

With Hyd. Pickup, Inline Model With

30" to 54" Variable Height Hard Core (9) 8312 Pull Type Swing Frame Disc Mower

Bale Size With Centralized Lube System

Conditioner

Or Without...

12 Foot Heavy Duty Hydraulic Blade In Stock Ready For Work



Built For Excavating, Ideal For Snow Removal

Come To

Binkley &

**Hurst Bros.** 

For A Good

**Tractor With** 

Service

After

Model Case IH 1350 Grinder Mixer With Hyd. Swing And Lift Unloading Augers With Self Contained Hyd. System CASE IH 1350




- Flotation Tires
- 150 Bushel
- Scales IN STOCK! Vertical Extension and 6' Horizontal Extension With Approx. 22 Foot Reach Height

See Binkley & Hurst Soon!

**CASE IH 7500** MOLDBOARD PLOW With Vari-Width On-The-Go Adjusts From 14" to 22" - 4 and






One Only, Collector Series Case IH Magnum 7220 155 HP Anniversary Model Celebrating The Production Of Over 50,000 Case IH High Quality Magnum Tractors Built Since August 1994.

Because of Sales Of Approx 100 New Case IH Magnum Tractors, Our Dealership Was Able To Obtain This Special Edition Model! Buy A Limited Edition Model Now!

Don't Miss This One! Purchase Before Year End And Save 10% IN STOCK! Case IH 8465, Mesh Wrap Round Baler In Stock. Call For Details And Side.



Discount With Good Financing Terms Available. We Have One New



CASE IH 950 **CYCLO®** AIR **PLANTER** 

Let's Make A Deal Today!

Quality New Case IH Drills

> **GET EVEN STANDS**



We Have (1) 16x7 Case IH 5300 With Double Disc Openers, Press Wheels, Grass Seeder, Soybean Package, Seed View Cups, and Fertilizer Attachment

(1) 20x6 Soybean Special Drill With Press Wheels Several 24x6 5300 Soybean Special Drills With Grass Seeders

See Binkley & Hurst Now For A Quality Case IH Grain Drill Now!

#### STRAIGHT TALK ABOUT FASTER BALING

Uniquely Designed Case International Balers Put Crop Quality Into Every Bale






This Baler Can Save Thousands Of Dollars With Increased Milk Production In Greatly Reduced Heat Loss Obtained With Our Direct Feed Crop Flow System (Unbiased Testing Has Proven The Facts)

> Your Best Buy in Balers ... From Binkley & Hurst Bros., inc.

### The Baler That Works!



### WHY STRAIGHT IS BETTER THAN SIDEWAYS . . .

- Transport width ranges from 7'11" to only 8'88" on our 8550 Model Conventional balers are generally 1-foot wider in transport
- No need to widen our baler out once you're in the field or narrowing when leaving the field The conventional baler must be narrowed and widened Reduced time and effort means money
- and sillors means money

  Never a need to pick up bales when opening a field and
  cropping them on the ground you can even leave the
  bale thrower on and drop the back chute Since the
  bales and tractor straddles the windrow, the bales
  dropped on the ground from previous rounds never
  interferes with the operation

  Gauge wheels are monated on bath sides (a bath
- Gauge wheels are mounted on both sides for better performance Not so with conventional balers
- performance Not so with conventional balers
  Our pickup is half the height of conventional belers
  This means less leaves are lost because less travel
  distance up and over the pickup is required. An optional hydraulic pickup lift is even available
  Conventional balers use high maintenance cross feeders
  or sweep arms to move hay to the chamber. Our baler
  feeds hay from the pickup straight into the chamber
  by the use of a simple stuffer mechanism Leaves don't
  fall to the bottom of the chamber and later fall out the
  back. Due to our design, leaves are placed evenly back Due to our design, leaves are placed evenly throughout the bale — the leaves are not given time to settle to the bottom
- Due to our design, our plunger stroke distance is 25-30% less than conventional balers Example John Deers 327, 337, 347 and 467 Models = 30' stroke. Case IH 8520 = 216' stroke and a high of 23' on our 8550 The result Less wear, less side to side stress forces and less measure.
- The clearance of our needles from the ground far ex ceeds conventional balers due to the high position of our chamber This translates to less breakage and bending of the needles due to hitting high places in the
- We have equal balar weight distribution on both carrying wheels for easier handling and less side pull on hills
- The distance from the end of our bale chamber to the thrower belts is enough so that the thrower doesn't fight the bale, 1e, the bale is not still wedged in the chamber when the thrower first contacts the bale
  - seeh #11 Our bale edges are sharp and corners are square on all types of hay excellent when stackers are used or hay is hauled by truck.

    Proven and reliable Desring type knotters on all center line balers

# BINKLEY & H

Located 1/2 Mile North of Rothsville

1-800-487-2978

#### ılti-disc Wet Clutch, The Sale! 7700 lbs Hitch Lift Capacity at 24" Standard Synchronized Transmission Optional Powershift Available Standard Powershift Transmission

133 Rothsville Station Rd., Lititz, PA 17543

(717) 626-4705