

How Does Your Herd Compare?

STATE, COLLEGE (Centre Co.) — These data are calculated using information pulled from Pennsylvania DHIA's mainframe computer each week. It is a one-week summary representing approximately onefourth of the herds on test, as they are tested monthly.

These data are valuable from a business management standpoint and can be used for comparing your operations to the averages from about one-fourth of the herds across the state.

DHIA Averages for all herds processed between 01/30/94 and 02/06/94

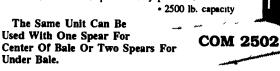


3 PT 2502 DOUBLE SPEAR Small diameter spear for easy penetration

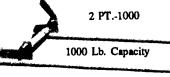
The Same Unit Can Be Used With One Spear For Center Of Bale Or Two Spears For Under Bale,



- Heavy duty structure designed to fit any 3 pt. hitch or loader boom with one or two cylinders
- · Small diameter spear for easy penetration

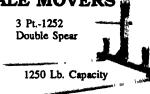


STANDARD DUTY BALE MOVERS 3 POINT HITCH BALE MOVERS




721000000

221666680



The Same Unit Can Be Used With One Spear For Center Of Bale Or Two Spears For Under Bale.

LOADER BUCKET MOUNTED BALE MOVERS PLF-4000 FRONT END



SSL-2500 SINGLE SPEAR BALE MOVER

· Mounts to loader bucket in minutes

 Complete binder

• 1500 lb. capacity

7215000000

7210000000

7210000000

Wicestano



HAY BALE **FEEDERS**

- Feed big round & red. bales or stacks
- % " formed steel channel and 1" sch. 40 pipe, all welded
- 14 ga. sheet metal around bottom helps reduce hay loss

Additional Information And Your Nearest Dealer

721000000

Mon. Thru Fri. Sat. 7 to 11

295 Woodoorner Rd. Lititz, PA 17643 1 Mile West of Ephrata 717-738-7365

7210000000 7210000000 7210000000 7210000000

Number of Herds Processed	1,054
Number of Cows Processed	62,191
Number of Cows Per Herd	59. 0
Milk Per Cow (Lbs)	18,475
%-Fat	3.69
Fat Per Cow (Lbs)	682
%-Protein	3.20
Protein Per Cow (Lbs)	592
Average Days in Milk Per Cow	318
Average Days in Milk Per Cow *Value for CWT Milk(\$)	12.81
*Value for CWT Grain(\$)	8.01
*Value for CWT Hay(\$)	4.24
*Value for CWT Silage(\$)	1.49
*Value for Pasture Per Day(\$)	.29
*Value for Milk Per Cow Per	
Year(\$)	2,367
*Feed Consumed Per Cow Per	_,,,,,,
Year(Lbs)	
A: Grain	7,142
B: Hay	2,170
C: Silage	15,022
D: Day Pasture	57
*Feed Cost Per Cow Per Year(\$)	3,
A: Grain	572
B: Hay	92
	225
C: Silage D: Pasture	16
_ ,	10
*Total Feed Cost Per Cow Per	006
Year(\$)	906
*Income Over Feed Costs Per	. 461
Year(\$)	1,461
*Grain to Milk Ratio	1:2.5
*Feed Cost Per CWT Milk(\$)	4.90
Avg Level For 959 SCC Herds	360,544
*Member-generated figures	

Average Farm Feed Costs For Handy Reference

To help farmers across the state to have handy reference of commodity input costs in their feeding operations for DHIA record sheets or to develop livestock feed cost data, here's this week's average costs of various ingredients as compiled from regional reports across the state of Pennsylvania. Remember these are averages so you will need to adjust your figures up or down according to your location and the quality of your crop. Corn, No. 2y - 3.13 bu. 5.60 cwt. Wheat, No. 2 - 3.70 bu. 6.17

Barley, No. 3 - 2.42 bu. 5.17

Oats, No. 2 - 1.67 bu. 5.21 cwt. Soybeans, No. 1 - 6.65 bu. 11.11

Ear Corn - old 63.00 ton 3.15

Ear Corn - new 87.31 ton 4.37. Alfalfa Hay - 115.00 ton 5.75

Mixed Hay - 112.50 ton 5.63

Timothy Hay - 117.00 ton 5.85

VEGETABLE GROWING MACHINERY





DISCOUNTED PRICES ON PHOTO **DEGRADEABLE PLASTIC**



RAISED BED MULCH

FREE 1994 CATALOG EQUIPMENT MFG. BY RAIN-FLO IRR.

SPECIALIZING IN: Plastic mulch, drip & overhead irrigation, lay flat, pumps, etc.




RAIN-FLO IRRIGATION

884 Center Church Rd., East Earl, PA 17519 (717) 445-6976

ROHRER'S QUALITY SEEDS

FOR OVER 75 YEARS

- Arrow Alfalfa
- Apollo Supreme Alfalfa
- Agressor Alfalfa
- Alfagraze Alfalfa
- Redland III Red Clover
- Ladino Clover
- Birdsfoot Trefoil
- Toro Timothy
- Climax Timothy
- Crown Orchard Grass
- Pennlate Orchard Grass
- Reeds Canary Grass
- Cert. Palaton Reeds Canary Grass
- Perennial Ryegrass
- Bastion Perennial Ryegrass
- Highland Pasture Mix
- Horse Pasture Mixture
- Triple Purpose Hay & Pasture Mixture
- Waterway Grass Mix
- Special Hay Mixture
- Hairy Vetch



- Cert Ogle Oats
- Cert Hercules Oats

Soybeans

- Agri Pro 3220
- Agri Pro 4510
- Rohrer Brand 3750
- Rohrer Brand 3775
- Rohrer Brand 3850
- Rohrer Brand 4010

HOLLAND EXTRA BALER - BINDER

TWINE

Saturday 7:30 A.M.-Noon

P.L. ROHRER & BRO., INC.

SMOKETOWN, PA

Monday-Friday 7:30 A.M.-5 P.M.

PHONE: 717-299-2571