Fax (717) 866-7237 701 E. LINDEN ST. RICHLAND, PA 17087



"The Symbol Of Quality In Engineered Timber"




PH: (717) 866-6581






Quality Products and Materials for over 35 years. We will design a new building or match an existing one.



Glu-Lam Posts




Universal Arches For Holding Pen




Gothic Arches To Match An Existing Building



Corn Crib Arches For Large Volume Grain Or Implement Storage



Roof Trusses Being Set With Our Crane



Laminated Beams For A Free Stall Interior



We Specialize in Farm Building Rafters



"BEST WISHES" To Those Involved In

Supplying REAL Dairy Products

