# 1993 Pennsylvania Machinery Custom Rates

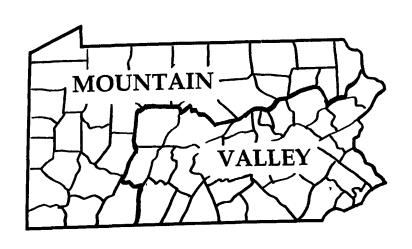
### MACHINERY CUSTOM RATES

By Heather Buckley Agricultural Statistician


The custom rates shown are averages from voluntary reports by custom operators throughout Pennsylvania. Most of the rates are stated per acre, cwt., ton, bale, or bushel rather than per hour to reduce the variation due to machinery size. Individual rates vary due to differences in working conditions, services performed, or even the operator's eagerness to do custom work. Therefore, the average rates shown should not be considered absolute indications of fair charges.

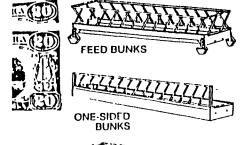
Average rates are shown separately for two regions of the state, labeled "Mountain" and "Valley". The differences in rates between regions reflect differences in terrain, soils and alternative opportunities for the labor and equipment used. Figures labeled "The State" represent the straight average of all reports used regardless of geographic location.

Custom rates are slightly higher this year. Of the 68 rates reported, 60 percent have increased, 21 percent have decreased, and the remaining 19 percent are the same as last year. The overall average is up 2 percent from the previous year. This percentage increase was computed by adding the rates for all jobs, regardless of basis of charge, and dividing by last year's comparable total.



# S.I. FEEDERS





FEED BUNKS







**\$25.00 REBATE** On all other bunks including 4' and 12' Mini Bunks and Feed-a-bag Feeders.



DIRECTLY FROM S. I. FEEDERS OR FEED A BAG FEEDER. DEDUCT THE REBATE FROM YOUR PURCHASE PRICE!

REBATES ARE IN EFFECT MARCH 1, 1993 TO JUNE 25, 1993

Mfg. The Leader By In Feeders!

For further details, contact your nearest \$1 dealer or the address below

**DISTRIBUTED BY:** 



# **CUMMINGS** and **BRICKER**, Inc.

Wholesale Distributors

PO Box 928 100-120 Lehigh Ave Batavia, New York 14021-0928 716/343-5411 FAX 716/343-0346

Branch 100 Stover Drive Carlisle, PA 17013 717/249-6720 FAX 717/249-9384

#### CUSTOM RATES: SELECTED FARMING OPERATIONS. PENNSYLVANIA, 1993

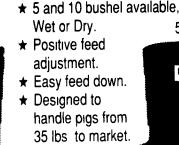
JOB	BASIS OF CHARGE	MOUNTAIN SECTION Harvest	VALLEY SECTION	STATE
Corn Picking	Acre	\$20.10	\$19.60	\$19.90
Corn Picking and Shelling	Acre	\$23.30	\$23.30	\$23.30
Corn Combining		\$24.50	\$23.30	\$23.90
Corn Drying (23 Percent)		\$ .27	\$ .30	\$ .29
Combining Small Grains		\$22.30	\$22.00	\$22.20
Compliming Sinest Grams	ACIO	\$22.30	422.00	322.20
Hay Making:				
Mowing	Acre	\$ 8.10	\$ 8.40	\$ 8.30
Mowing and Conditioning	Acre	\$ 9.80	\$10.00	\$ 9.90
Raking		\$ 5.20	\$ 5.40	\$ 5.30
Pick-up Bailing (Twine)		\$ .33	\$ .32	\$ .33
Cut, Rake, Bale and Store		\$ .87	\$ .90	\$ .89
Large Round Baler (Avg. #950 Lbs.)		\$ 5.90	\$ 5.70	\$ 5.80
Stacker-Wagon (Avg. #1700 Lbs.)		\$18.10	\$ 17.60	\$17.90
Stacker-Wagott (Mag. #1100 FD2.)	SINCK	\$10.10	\$17.00	\$17.90
Silage Making:				
Pull-Type Chopper and Tractor	Hour	\$34.00	\$36.90	\$35.50
Self-Propelled Chopper		\$55.00	\$58.50	\$56.80
Blower		\$ 6.10	\$ 6.70	\$ 6.40
1 Man, 2 Wagons, 1 Tractor		\$30.20	\$30.40	\$30.30
2 Men, 2 Wagons, 2 Tractors		\$41.00	\$43.00	\$42.00
Field Chop, Haul and Fill Silo		\$ 6.80	\$ 6.00	\$ 6.40
Turn	to Page C14		<b>4</b> 9.00	<b>3 0.40</b>
(1011	TO FAGE C14	1)		

# **COUNT ON KANE!**

For Quality Products.

# HIGH DENSITY · DURABLE · POLYETHYLENE **ROTARY FEEDERS**

304 Stainless Steel Grills/Dividers



★ Positive feed adjustment.

★ Easy feed down.

★ Designed to handle pigs from 35 lbs to market.

★ 4" deep feed pan for extra feed savings.





10 bu.

## **NURSERY FEEDERS** Single & Double Sides

★ Stainless Steel Grills

★ Top Slide Gate Adjustment

#### **BABY PIG HEAT MATS**

Save \$9.02 Per Litter Compared To 250 Watt Heat Lamp. Provides A Larger Comfort Area For Baby Pigs






#### **BABY PIG CREEP FEEDERS**

★ Mounting **Bracket** 

Feed Flow Adjustment





**MILK REPLACEMENT** 



**SCALES** 

Measure Feed **Economically** 

> Check Your Feed Intake

Save Baby

Easy Pigs (2 Sizes Fill Available)

**FEEDERS** 



TRRL-GOO CONFINEMENT SYSTEMS, INC.

608 E. Evergreen Rd., Lebanon. PA 17042

Mon -Fri 7 00 to 4 30. Ph. 717-274-3488 Sat 8 00 to 12 00



