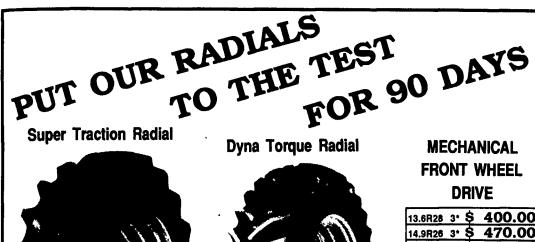
FIT IT WITH GOODYEAR

MECHANICAL FRONT WHEEL DRIVE 13.6R28 3* \$ 400.00 14.9R26 3* S 470.00 14.9R28 3* \$ 488.00 16.9R24 2* \$ 515.00 14.9R30 3* \$ 532.00 16.9R28 2* \$ 550.00 16.9R26 2* \$ 555.00 16.9R30 2* \$ 589.00 18.4R26 2* \$ 640.00 24.5R32 1* \$1090.00 30.5LR321* \$1280.00





SUPER TRACTION RADIAL NO RISK OFFER

Buy a pair of Super Traction radiats now after 90 days from day of mounting, you are not completely satisfied with the performance of these tires, we will remove them and replace them with new Goodyear Dyna Torque bias ply tires of like size and ply rating and will credit you for the difference.

SIZE		PRICE
16.9R26	2*	\$ 555.00
18.4R26	2*	\$ 640.00
23.1R26	3*	\$1280.00
28LR26	1*	\$1315.00
16.9R28	2*	\$ 550.00
16.9R30	2*	\$ 590.00
18.4R38	00	\$ 735.00
20.8R38	2*	\$ 860.00
20.8R42	2*	\$ 940.00



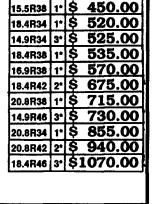
DYNA TORQUE RADIAL **NO RISK OFFER**

Buy a pair of Dyna Torque radials now. If, after 90 days from day of mounting, you are not completely satisfied with the performance of these tires, we will remove them and replace them with new Good-year Dyna Torque bias ply tires of like size and ply rating and will credit you for the difference.

• Revolutionary three-lug/pitch design improves traction and ride. Computer-designed "natural"

shape casing improves tire body life.

Radial construction provides better traction, lower fuel and overall costs.



UTILITY TIRE

OTHER SIZES

AVAILABLE

BIAS PLY REAR FARM DYNA TORQUE II



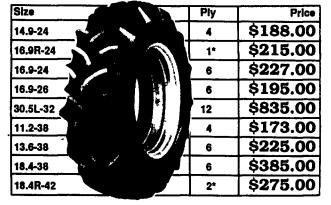
• Excellent traction with long-bar, short-bar lugs.
 Designed for improved stability and roadability, plus reduced vibration.
 High-strength polyester cord body and beauty.

duty rim shield help protect tire from damage.

8.3-24	4	\$ 95.00	16.9-34	6	\$360.00
9.5-24	4	\$130.00	18.4-34	6	\$395.00
11.2-24	4	\$140.00	12.4-38	6	\$230.00
12.4-24	4	\$180.00	13.6-38	6	\$270.00
13.6-24	4	\$235.00	15.5-38	6	\$310.00
11.2-28	4	\$170.00	16.9-38	6	\$400.00
12.4-28	4	\$190.00	18.4-38	6	\$425.00
13.6-28	6	\$230.00	20.8-38	8	\$645.00
16.9-30	6	\$310.00			



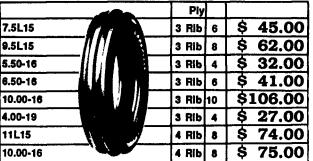
REAR FARM




LOADER-BACKHOE

11L-15	8 Ply	\$ 81.00
11L-16	10 Ply	\$ 92.00
14.9-24	8 Ply	\$222.00
16.9-24	8 Ply	\$292.00
18.4-24	12 Ply	\$415.00


FRONT FARM



FARM UTILITY







 Uniform pressure distribution form on-road mobility important for higher horsepower tractors.

Bruise-resi		cord
7.5L15	6	\$ 52.00
9.5L15	6	\$ 64.00
7.50-16	6	\$ 59.00
9.5L15	8	\$ 74.00
11L15		\$ 83.00





 Wide shoulder ribs and rugged rim shield.

Durable 3-T nylon cord body and 3-rib design assure stamina and

steering abi	lity.		
4.00-15	Ť 4	\$29.00	4.00-9
5.00-15	4	\$34.00	4.00-12
4.00-19	4	\$35.00	5.00-15
5.50-16	6	\$41.00	7.60-15
6.00-16	6	\$44.00	9.5L-15
6.50-16	6	\$47.00	9.5L-15
7.50-16	6	\$60.00	11L-15
7.50-18	6	\$70.00	12.5L-15

 High flotation · Heavy load capacity · Rugged 3-T cord body

4.00-9	4	\$22.00
4.00-12	4	\$25.00
5.00-15	4	\$38.00
7.60-15	6	\$38.00
9.51.15	6	\$43.00

10.00-16	6	\$ 85.00	6.50-16
10.00-16	8	\$ 88.00	7.50-16
11.00-16	8	\$106.00	7.50-18

.8	\$46.00	14L16.1	
8	\$45.00	4.00-18	
8	\$61.00		•

14L16.1		12	\$142.00
4.00-18		4	\$ 25.00
	•		

