
F28-Lancaster Farming, Saturday, January 4, 1992



% Days Milk

In Milk Lbs.

86.2

88.2

90.9

87.8

88.0

89.3

88.0

87.0

86.0

88.1

85.2

84.5

85.0

86.4

88.0

87.2

87.8

86.8

91.3

85.7

86.2

87.4

86.0

87.0

81.2

87.8

87.7

89.8

88.5

76.4

85.8

46.9

88.6

43.2

58.4

57.6

67.3

80.1

69.1

51.0

52.2

44.4

87.8

50 3

44.5

61.0

57.6

61.4

23.6

28.0

51.3

52.5

70.5

128.5 3

58.9 3

3 188.7

Fat

Lbs.

25,707

24,295

23,311

23.079

22,558

22,932

22,514

22,174

22,575

22,712

21,819

21,640

20,581

20,630

20,129

20,132

20,743

20,792

20,901

19,639

20,077

20,176

19.077

19.647

18,575

19,507

19,690

18,517

17.917

Protein

Lbs.

779

761

752

747

725

715

714

702

700

689

680

671

665

655

653

647

645

645

644

635

633

625

616

615

613

611

606

604

602

892

828

835

785

838

796

820

812

717

854

774

776

809

684

704

729

750

715

715

732

810

681

680

722

657

683

805

652

624

No.

Cows

3

B3

3

3

3

**B**3

3

**B**3

3

B3

3

3

3

3 165.0

B3

3

3

G3

B8

3

3

3

3

3

B3 339.9

Brd.

Smysers Richlawn Fms 3

Name

Lynn Wolf

Leonard Greek

HS & RE Fetrow

Thomas A Boyer

Edwin L Calhoun

Walk Le Holsteins

Melvin R Lehr

Wayne E Myers

**Beshore Farms** 

Dale & Darla Doll

Woodbine Farms

**B** Robert Charles

Smokey Hollow Farm

Melvin + Barb Marks

Ted+Dianne Haberland

Furnace Creek Farm

McRal Dairy Farm

RR&MR Stewart

Horace E Heindel

Leaspring Farm

Walnut Hill Farm

Applehurst Farms

Gary W Thoman

Rutters

William Myers

Jim&Holly McCaffree

Sinking Spring Fminc

Ramsey S Cooper Jr

Howard G Taylor	<b>B</b> 3	69.8	87.4	18,163	648	598
Elvin R Deiter	G3	59.6	82.5	18,902	685	597
George Innerst&Sons	<b>B3</b>	121.8	88.4	19,026	657	597
Leroy Bupp	3	110.7	87.6	18,308	5 <del>9</del> 4	595
Stump 'Acres	3	100.4	85.6	18,105	719	595
Dale E Ranck	3	44.1	88.7	18,632	656	592
Dennis J Myers	3	46. <b>9</b>	90.2	19,096	619	588
Eisenhart Bros	G8	91.8	89.5	17,832	635	585
David Gemmill	B3	96.2	87.3	18,693	685	585
Jerry A Krone	3	7.2	86.5	19,164	571	582
Hushon Farms	B3	77.1	91.2	17,987	641	582
Earl Fuhrman	3	94.7	85.0	18,984	669	581
Elvin G Molison	B3	152.3	84.4	18,263	694	580
Deal Holsteins Farm	B3	130.4	87.5	17,897	656	579
Kevin S Holtzinger	B3	259.2	87.8	18,631	669	579
T Edwin Johnson	3	104.2	83.2	17,893	665	577
Myron R Pomraning	B3	46.2	89.3	17,792	617	575
Rodman C Thompson	3	69.7	86.7	17,552	656	573
Keith A Shaffer	3	44.0	87.7	18,640	644	570
Wayshar Farm	<b>B</b> 3	73.2	86.3	18,161	653	568
John C Krone	<b>B</b> 3	43.8	86.5	18,188	608	565
David L & Chris Druck		65.2	83.1	17,810	571	564
Robt Baumgardner Jr	B3	72.7	86.0	17,059	599	562
L,	ycom	ing Cou	inty DH	A		

November, 1991 Rolling Herd Average								
	No. ows	% Days In Milk	Milk Lbs.	Fat Lbs.	Protei Lbs.			
Eugene W Hall	3	79.8	92.0	22,651	856	772		
Milton S Fuoss Jr	3	37.6	87.4	22,990	790	731		
Schon-Crest Farms	B3	47.0	91.2	22,107	733	699		
Marvin L Waltz	B3	76.0	85.7	20,474	734	659		
Benjamin E McCarty	B3	44.0	88.3	19,615	739	650		
Burbet Holsteins	B3	19.8	82.1	20,633	681	649		
Samuel & Larry Fry	3	110.2	89.7	19,923	733	643		
Cha Der Dairy	B3	26.4	84.3	18,903	732	641		
Franklin J Finck	3	99.3	89.8	19,815	732	638		
Robert C Bronson	3	56.7	88.0	19,320	677	637		
Ritter-Ridge Farm	3	94.0	90.0	19,065	657	630		
Steppe Brothers	3	73.1	88.7	19,154	738	619		
Lost Brook Farm	B3	156.7	82.0	18,971	713	618		
Steven T Ulmer	G3	54.4	85.7	19,596	686	618		
Charles F Ulmer Jr	B3	52.6	87.6	19,210	629	609		
John Snyder	3	48.0	85.9	18,713	695	608		
Mars-View Farm	<b>B</b> 3	76.0	86.0	17,699	655	607		
Willard M Breisford	<b>B</b> 3	42.1	91.8	19,900	701	604		
Jay-Linda Kreider	<b>B</b> 3	62.2	90.2	18,490	685	604		
Chas+Marianne Roge	ers B3	44.6	84.6	19,312	682	602		
E And Y Metzger	G3	48.9	84.4	19,501	673	599		
Linden-Hills Farm	3	36.0	84 1	18,454	654	597		
Edgar+William Hunte	r 3	34.4	83.9	17,819	690	594		

37.5

87.5

**B**3

Mont Will Farms

Greider Holsteins	B3	145.2	85.9	18,489	672	587
Bower Farms	G3	100.5	89.5	18,143	685	581
Vollman Dairy Farm	<b>B</b> 3	48.6	89.3	18,969	682	579
John P Leatherman	<b>B</b> 3	61.4	84.0	17,910	657	578
Fred+Scott Lovell	<b>B</b> 3	40.3	85.5	18,478	665	572
Miller & Rearick	G3	69.8	90.0	16,948	628	571
Dale F Cooley	B3	37.3	89.5	17,407	601	566
Earl L Hensler	G3	33.5	94.0	17,038	644	564
Steven C & Susan No	effB3	69.0	86.4	17,794	666	564
Burbet Jerseys	4	20.2	86.1	15,052	699	563
Frank + Barb Hartley	<b>B</b> 3	30.4	87.4	18,447	651	563

## Snyder County DHIA November 1991 Rolling Herd Average

W Dava Milk

Eat

Drotain

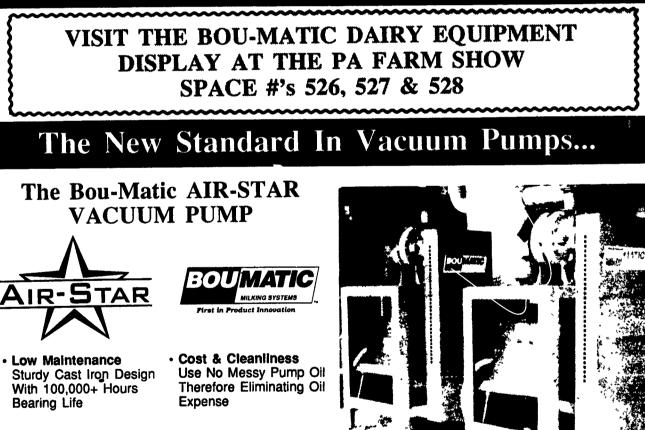
Name	Brd.	No. Cows	% Days In Mik	Milk Lbs.	Fat Lbs.	Protein Lbs.	
JL & CL S	heller	3	35.3	89.3	23.498	910	755
Sauderdale		B3	35.5 49.6	89.5	22,036	837	702
Mabarbil Fa		3	49.0 83.7	89.4	20,761	783	693
Alan R Na		3	29.6	90.1	20,763	848	691
Fisherdale		B3	68.6	89.2	20,915	766	684
Tim-Laurie			45.1	90.1	21.339	842	683
Glenn & B			53.4	86.9	21,630	800	682
Jesse J Yo		B3	76.2	88.6	20.828	774	677
Randolph /			42.8	87.1	21.044	788	676
Chriss+Tris			56.9	90.7	20,241	796	671
George Sto		3	35.6	86.7	21,164	759	671
J+G+K+J E		B3	60.0	85.4	20,643	753	655
Pasture Gr		m 3	39.5	88.3	20,454	761	654
D&N Horn		B3	27.2	90.2	20,103	707	638
Dare E La	nd	<b>B</b> 3	21.0	89.8	19,734	695	637
ER+KA Fa	rms	<b>B3</b>	56.8	83.5	20,547	677	630
Seven Oal		B3	52.0	88.1	19,403	715	630
HL Nareho	od & So	ons B3	59.3	90.1	18,922	779	611
Dennis L. H	lunsberg	jer B3	63.9	87.1	19,546	692	600
Alvie D Co	ook 🕺	B3	68.5	85.9	18,710	655	590
David App			57.8	88.9	18,668	708	589
John M Ku		<b>B</b> 3	36.5	86.7	19,087	717	589
Richard+Be			44.6	92.8	18,025	657	587
Tim+Arlene		3	36.5	91.6	18,516	706	585
Michael&M			46.7	87.5	18,913	687	584
Sheldon&S			33.0	89.1	17,858	670	580
Leire Fry &		B3	125.8	86.9	17,481	657	574
Ken + Edr			69.5	88.6	17,912	616	569
Ne-La-Le	ram	B3	47.8	87.2	16,992	650	564

## Ag Committee Meets At **Farm Show**

HARRISBURG (Dauphin Co.)- Farmers will have the chance to talk with top-level officials from both the PA Department of Agriculture and the Department of Environmental Resources at a meeting hosted by the Agricultural Advisory Committee, 9:30-11:30 a.m., Wednesday, January 15, room B of the Farm Show Complex.

"The officials at both departments develop many of the regulations and procedures which the farming community follows," said Steve Robinson, past chair of the committee. "This meeting will give farmers the opportunity to meet face-to-face with some of these officials and ask them questions."

Deputy Secretary Caren Glotfelty from DER and Deputy Secretary Walter Peetchatka from PDA will be on hand to answer questions. Other speakers and topics will include: Roger Fickes, chief of the Division of Rivers and Wetlands Conservation, on wetlands; Personnel from Bureau of Waste Management on compostresidual waste regulations; and Deputy Sec. Glotfelty on groundwater protection strategy. The Agricultural Advisory Committee advises both DER and the Department of Agriculture on regulations and policies affecting the farming community. Membership consists of representatives from the three general farm organizations, Penn State University, members of the House and Senate Ag and Rural Affairs committees and other agencies directly dealing with agriculture.




591

712

19,130

Wide Range of Sizes

Quiet Operation



Available In Sizes From 5 HP to 25 HP

Quieter Than The Typical Vane Pump

The Vacuum Pump Of The Future Is **BOUMATIC Available Today From Your** MILKING SYSTEMS Local Bou-Matic Dealer FIRST IN PRODUCT INNOVATION McNEAL FARM PRINGLE W and J **MENDENHALL** FEED STORE SERVICE DAIRY SALES DAIRY SUPPLY Towanda, PA Greenville, PA Oxford, PA Brookville, PA 717-364-5460 412-588-7950 717-529-2569 814-849-5539 **TRI-STATE GRIMES DAIRY** K&K JONES-DAIRY FARM EOUIPMENT AGRI SERVICE AUTOMATION SERVICE Genesse, PA Carlisle, PA Hagerstown, MD Medford, NJ 814-848-7466 717-249-1195 609-267-0198 301-416-7340