JD 4020 Wide Front, Dual Hydraulics, 18.4x34 Radials, Year Around Cab, Sincro Range Transmission ...... \$7,700 JD 115 Chuck Wagon w/Roof. 1065 Running Gear.....\$975

301-452-5254

LOST CREEK IMPLEMENT
Rt. 35 Oakland Mills, PA 17076
Between McAlisterville & Mifflintown 717-463-3511 463-2161



# TRACTORS

10.5% Fixed Rate Financing Available

JD 3020, 65 h.p., NF, gas, good JD 575 skid loader, 200 hrs., demo special

JD 70 skid loader, very good

JD 2020 w/Loader JD 1010, WFE, very good

JD 60, good

Case 2390, cab, 1,300 hrs., excellent IH 1066, cab, WF, good Farmall H w/Blade, Good

JD A tractor, as is, \$800

Ferguson tractor, 3 pt., good tires, \$1,800

Ford 8N, 3 pt., good Farmall Cub w/sickle bar mower, hyd., very good

### COMBINES

Interest Free Financing On All Used Combines Till June 1, 1992 Or Low Rate Financing

JD 9500 combine, 1 yr. old, 550 hrs., like

'79 JD 4400 diesel, rotary screen, ex. condition

'75 JD 4400 diesel, rotary screen, good condition

'82 JD 4420 combine 1,250 hrs, 23.1 tires, dial-Gratic, excellent condition

'83 JD 4420 combine, good condition '79 JD 6620 side hill, 2,500 hrs., excellent condition

JD 6600 Level Land, diesel, hydro, good, \$16,000

Oliver 525 w/corn head & platform, cab.

very good, \$4,500

MF 510, cab, dsl., platform, \$3,500

MF 300 combine w/platform AC L combine w/4RW corn head & platform, \$10,000

MF 63C corn head, very good

MF 44 corn head, \$1,500

(2) MF 43 corn heads, \$2,500 each

JD 444 corn head

JD 443 corn head, Low profile, exec.

MISC.

JD 1610 chisel plow, 3 pt.
(2) JD 145, 5 btm., 16", good
White 549, plow, 5 btm., 18", good cond.
JD 1450 plow, 4 btm., 18", very good
JD 210 disc, 13', like new

JD 35 harvester, good Papec Forage box w/JD running gear JD 216 forage box w/3 beater, roof NH 310 baler w/70 thrower, excellent

JD 510 round baler, good condition

NH 469 haybine, good

NH 479 haybine, good 12' Dunham Lehr, very good, \$4,500 JD 7000 cons., 4 row, liquid fert., good

th 510 drill, 21x7, good

New

**H&S Forage Wagons** And Hay Racks In Stock

### NEW COMBINES-IN STOCK

JD 4435 hydro JD 9400 maximizer

JD 9500 maximizer

# DEMO SPECIAL

JD 1600 12' Mower Conditioner, Fully Equipped, Excellent Condition, New Warranty

\$15,500

COMMERCIAL MOWERS (2) JD 930 Front Mowers w/60" Deck

### MISC. USED EQUIPMENT & TRACTORS **USED TRACTORS**

Ford 801 w/loader IH 884, 72 HP IH 284D w/5' mower IH 244 w/5' Mower IH 235 Yanmar 187 w/5' Mower Cub Cadet 1572 w/60" mower Woods 1860 Mowing Machine

Grasshopper 1622 Mowing Machine IH 140

Farmall H

IH 674 2250 Loader

### **USED EQUIPMENT**

McKee #320 snow blower for 184 Sweepster broom for 184 IH 540 Spreader

Little Giant 26' Elevator Case 1737 Skid Steer

Hydra-Mac 8C skid steer IH 475 disc, 12'

IH 35 Rake IH 800 Planter

Case IH 8520 Round Baler

Kuhn FC 200 6'7" Mower Conditioner

Kuhn GRS 24 Rake

Ford 2R Planter IH 56 Planter 6R

NH 467 Haybine

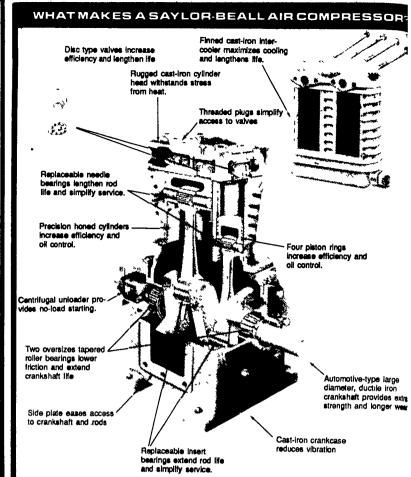
NH 270 Baler

Ford Baler w/kicker 7' King Kutter mower

### BIGGS INCORPORATED

190 Biggs Hwy. Rising Sun, MD 301-658-5531

Çəşə




ALL COMPRESSORS ARE AVAILABLE WITH EITHER SPLASH LUBRICATION OR PRESSURE LUBRICATION

# RUFUS BRUBAKER REFRIGERATION & POWER JAMES E. HORST

468 Drywells Road Quarryville, PA 17566 717-786-1617

# HAY EQUIPMEN



Sickle Mower

### **Rotary Cutter**

Available in light-duty, medium-duty and heavy-duty models, these cutters are built to take the punishment Sized from 38" to 11", all models are shear bolt or slip clutch protected. Light and medium-duty models feature a 40 HP gear box and heavy-duty models feature a 65 or 120 HP gear box with standard slip clutch PTO All models have free swinging blades mounted to a round blade carrier and have stump protection. Heavy-duty rubber tail wheels and shielded P.T.O. are standard. Medium and heavy-duty models are constructed from heavy plate steel and structural channel to ensure long life. Cutting heights from 2" to 12". Available in 3-point, pull and hay side models. Made in U.S.A.

Options: • Slip clutches • Land clearing models available

Parts for all make cutters in stock.

Many other sizes available.

3 Point Model

Size \$500 3 Ft. **\$550** 4 Ft. **\$600** 5 Ft.

**9800** 6 Ft. **\*2000** 7 Ft.

\$1920

\*2050

\*4125

**Trailer Model** 


**\$750** 4 Ft. \$850 5 Ft. \$1000 6 Ft. \$1785 7 Ft. \$2850 11 Ft.

# Pitmanless Size 6 Fi 7 Ft Disk Mower Also Available 3 Point

### Gribaldi Superior Sickle Bar Mower


7' dynabalance type mower features latest in design technology. No more broken Pitman rods to worry about. A heavy-duty power head with articulating arms drives both section bar and guard bar providing a dual cutting action. It is possible to cut with the sickle. In any inclined position. A safety release with automatic rehooking is provided to prevent damage. This mower is 3 point in design and comes standard with extra section bar.

### **Drum Mower**



### Galfre RG Series Drum Mower

Two counter rotating drums each with four cutting knives, ensure a perfect even cut without damaging crops. The main body is made from cast steel. All transmission components are enclosed in oil bath housings. Benefits of the Drum Mower include minimal maintenance and wear Because of the high velocity of the drums, faster tractor speeds can be used. Drums ride lightly on the ground and gently cut grass stems without disturbing underlying turf 3-point hitch allows attachment to most tractors. Standard equipment includes PTO shaft with slip clutch attachment. Sizes of 4½', 5½' and 6' are available.



### Galfre Hay Tedder

Only the highest quality materials are used in manufacturing. All gears are high tempered case-hardened steel. Precision ball bearings are used in assembly of the Galfre Tedder. All components housing that enclose mechanical parts are cast or stamped steel. Swivel wheels are equipped with rubber tires and mounted using double-seal ball bearings to ensure long life. Available in 3-point or pull-type models. All Tedders are easily operated. by tractors by PTO shaft 2 and 4 rotor models are available sized from 8' through 17'

Model	Type	Size	Price
C-250	3 Point	8'2"	*1140
GTS-280	• Pull	9'	*1280
GTS-420	Pull	13'6"	*2500
GTS 520	P. II	17'	83115



### Galfre AG300 Power Rake/Windrower

Advanced technology and high quality have made the Galfre Circular Windrower the latest innovation in hay making. As a result of many years of experience, Galfre developed a power windrower. The foder remains clean and free from stones and earth, maintaining maximum quality and nutritional value. The gentleness of this machine makes it ideal for raking clovers and alfalfas without defoliating. Each swath is raked completely even. Galfre Winrowers are 3-point hitch mounted and require a minimum of 20 HF

> Width 10'6"

\*1750

Optional Slip Clutch \$250

1624 Rt. 212. Pleasant Valley • Quakertown. PA 18951 FAX: (215) 346-8041 PHONE: (215) 346-7340