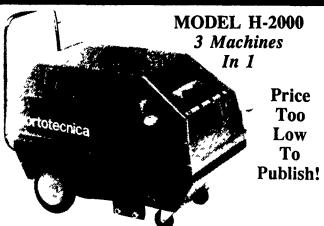
DECEMBER CASH & CARRY DAYS

You Bring The Cash - We Will Make The Deal You Can't Walk Away From!



DELUXE HOT WATER POWER WASHERS

PSI	GPM	'MOTOR	HOT or COLD
1500	3.4	3.0 HP 220 1/ph	Your Choice w/1 Machine



DELUXE COMBINATION POWER WASHER

PSI	GPM	MOTOR	HOT, COLD, STEAM
2000	4.0	5.0 HP	Your Choice
	<u> </u>	220 1/ph	w/1 Machine


PORTOTECNICA RUGGED, PORTABLE MODEL

SC-2505 You Need To See This Unit To **Appreciate** Its Heavy **Duty Quality!**

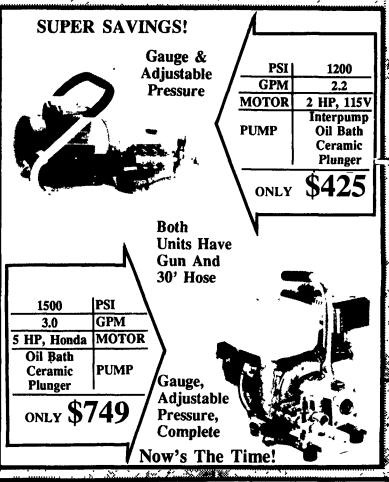
SELF-

CONTAINED PRESSURE WASHER

PSI	GPM	ENGINE	HOT or COLD
2500	5.0	Honda	Your Choice
		11 HP	l



PSI	GPM	MOTOR	STEAM
100	150 GPH	% НР 115 V	This Will Cook Your Goose!



MODEL 5325CS SPECIAL \$1,340

ECONOMIC COMBINATION MACHINE

PSI	GPM	MOTOR	HOT, COLD
1000	2.0	1½ HP 115 V	STEAM Your Choice 3-in-1



HEAVY DUTY COLD WATER WASHERS FOR OUT ON THE JOB!

GEAR DRIVEN GASOLINE COLD WATER WASHER

PSI	2200 to 3500
GPM	3.5 to 6.0
Gaso- line	Honda & Briggs

SPECIAL

List \$1,665

LINE POWER WASHER PSI |GPM|ENGINE | PUMP 3.5 5 HP

Honda I

Use With Fire Box For Hot

MODEL

G-1600HC



- Outstanding Features Rarely Found On Other Machines -

- MULTIPLE SPRAY PATTERN NOZZLE One pressure nozzle delivers all apray
- patierns from 0° up to a 60° patiern.

 FIXED NOZZLE FOR APPLYING CHEMICALS No need to change nozzlee to apply chemicale with Northeast's injector System. The System includes two lixed nozzlee-one for blasting, the other for applying chemicals.

 QUALITY THAT LASTS There simply lan't a finer power washer than those produced by Northeast Industries. We give the best price, consistent with the linest quality, service and warranty.

 PREFERABLE GEAR DRIVE Eliminate horsepower loss caused from belt
- slippage. No belts, pulleys or guards to adjust or replace. Test proven as the most efficient and economical system.

 OIL ALERT-OILGARD ENGINE PROTECTION Shuts engine off automatically when cranicase git level is low.

 DISTLESS SANDING WITH OPTIONAL WET SANDBLASTING ACCESSORY Combines bloth pressure water and send for described extended.
- EJ DUSTLESS SANUARY WITH OFTONAL WET SANDBLASTING ACCESSORY
 Combines high pressure water and sand for dramatic stripping of troubled surface
 STANDARD FEATURES HONDA CHY ENGINES WITH OIL ALERT PROTECTION ONE YEAR HONDA ENGINE WARRANTY PROTECTION TWO-YEAR
 CAT PUMP WARRANTY PROTECTION HEAT-GARD FOR PUMP
 PROTECTION

MODEL FB2900 HOT portotecnica **BOX** FIRE BOX HOT WATER MODULE

Accomodates 2900 PSI At A Flow Of 4.5 GPM Adjustable To 194° F

Make Your Cold Water Washer A Hot One!

- SALES
- SERVICE
- **PARTS**
- **ACCESSORIES**

FARM EQUIPMENT

133 Rothsville Station Road. **Lititz, PA 17543**

(717) 626-4705

Hrs: Mon.-Fri. 7 AM - 5 PM Sat. 7 AM - 11:30 AM Sunday Closed - Lord's Day