57° each

48" long made of 11/32" steel Regular prices may vary locally



\$349

ON PLASTIC BACKING 23038-047 \$4.39

23014 047 \$2.09



Pin with plastico coated pull ring and hairpin

1/2"x35/4", Wt 1/4 lbs \$2.09 94101-039 %"x51/3", Wt 1 lb 94035 039 94035 U59
34"x5½", Wt. 1½ lbs \$3.29 %"x61/2", Wt 2 lbs \$4.00



GRAIN **GATES**

All steel construction Easy to install No sticking or binding Fits any size or shape bin or grain receptacle used for the storing or transportation of small grain Made with 11/2"x1" angle guide

9"x9" Wt 9 lbs 95190-067 \$7.99 9"x18" Wt 11 lbs 9511-067 \$9.99

12"x21" Wt. 131/2 lbs \$11.99



HOG WATER NIPPLE TROJAN BRAND

\$519



Lancaster Farming Saturday, October 3, 1987-D17

TROJAN PRESSURE TYPE HOG WATER BOWL #216 020719

\$1899

UEBLER

CATTLE WATER

BOWL



4.PT. GAUCHO BARB WIRE

je of improved, high carbon wire that has a class lil mization •15½ gauge, 4 pt 5" spacing •80 rod spools

5', cauge 21⁹⁷

121/2 Gauge \$2997 C 526 99 STANDARD

HYDRAULIC

CYLINDERS

\$44.85

\$46.85

\$57.85



CATEGORY 1 3 POINT LIFT CARRIER

 Constructed of angle iron
 Attached to three point hitch of category 1 tractors Comes complete with lover link

GRADE 2 BOLTS

NUTS & FLAT

WASHERS

GRADE 5

BOLTS

\$157_{Ib.}



OUR

CEMENT MIXER

FLOATING

STOCK

TANK

DE-ICER

oHas large 3½ cu ft drum capacity •Mixer has cast iron drum base w/steel walls

 Prum locks into place while mixing
 Wheels for ease of handling 27917-038

\$20999

immersion element heats water directly Portable just plug in the 8 foot power cord Automatic thermostat control

1,000 Watt 1,500 Watts

\$2299 \$2699

1,500 Watts wt 3'4 lbs 1 000 Watts, wt 3 lbs



Designed for the truck operator, gardener and farmer Features a welded, heavy angle tool bar frame and 1"x4" shank. Fits category 1 hitches Wt 85 lbs 13537 063

Shovel 12818-001

LESS



\$8399

CENTRAL TRACTOR

WAGON GEARS

8 TON 80772-046

REG. \$479.99

\$**ДД9**97

*ADD \$69.97 FOR

KWIK-HITCH TONGUE

Replacement 13"

\$28.99



16' Silo SC16 \$899

18' Silo .. SC18 \$1099

20' Silo ..sc20 \$1299

\$11999

HEAVY DUTY BALE FEEDER Constructed out of 1%" Hi-Tensile

tubing •Three section design •8' Diameter, 46" High, Wt 175 lbs. 18076-253



These 1 door and 2 door hog feeders are made of high grade galvanized steel They are equipped with trough feed adjustment controls

HOG

FEEDER

1 DOOR 22071-176

2 DOOR 22070-176

\$**56**99 \$**40**99



6584 3x8

31/2×8

4x24

6501 017 . .

(9) SUPER **POWERED FENCER**

4X24 66076 017 \$109.75

This solid state fencer is able of charging 20 miles of properly alled fence Shocks through wet ds on contact Operates on 110 volt ver H5 * X W 7 * X D 5 * Wt 3 lbs


\$52.97 0) ECONOMY FENCER

cks through wet weeds on contact able of charging 10 miles of properly alled fence H5's x W 9 s x d 4's 3 lbs 18188 113 \$41.97

1) BATTERY FENCER solid state fencer uses either 6 or 12 battery Automotive wet cell or dy The case will withstand damage by

\$44.95 2) WEED CHOPPER ncer cuts through weeds on cercuts through weeds on contact lable of charging 5 miles of properly talled fence Operates on 110 volts

xW9 x D4 . Wt 3 > lbs \$51.97

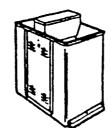


14" MOLDBOARD **PLOW**

Category 1

For 3 point lift arm spacing of 26' Hitch frame provides positive adjustment of furrow width and plow bottom position replaceable share shin landside and moldboard are made of high carbon steel Shear bolt prevents frame and moldboard damage

\$19999



HEATED CATTLE WATERER

Waterer is equipped with a preset thermostat and electric heating element. Float box and lacket are fully insulated It has a galvanized steel drinker & lid with drain plug for easier cleaning. The water

Size 16' 4" x26' 4' x30" Serves 80 cattle Wt 79 lbs 22101 176

\$199⁹⁹



High quality electrically eleded utility log or tow chain with grab hook on each end.

HI-TEST TOWING CHAIN

1/2x14 5/16x14 9 200 lb Cap 4 000 lb Cap 10751 0723 10776 072

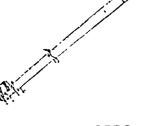
\$1899

3/8×14 5 100 lb Cap 10769 072

STANDARD 10608-072

\$5599

\$2499 \$1449



GRAIN AUGERS

Augers come complete with beld pulley spout motor mount adjustable control sleeve Elevates all grains at any angle Adjustable to fit all electric or gas motors

4"x11" \$109⁹⁷ 9387 039 4' x16' \$139⁹⁷ 9388-039 6"x16" \$199⁹⁷ 94011 039. 5"x11" \$119⁹⁷ 9389 039 5"x16" \$**149**⁹⁷

9390-039

FIELD FENCE

10 gauge of Top & Bottom Wire 47 H 6 Vertical Spacing 11 Gauge of Filler

\$109⁹⁷

10 Gauge of Top & Bottom Wire 47 H 6 Vertical Spacing 12' , Gauge of Filler

\$**89**97

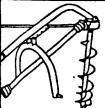
9 Gauge of Top & Bottom Wire 39"H 6 Vertical Spacing, 11 Gauge of Filler Wire

\$8997

9 Gauge of Top & Bottom Wire 39"H 6 Vertical Spacing, 121/2 Gauge of Filler

\$7497

330 Ft Roll



POST HOLE DIGGERS

point hitch hook up Boom frame are constructed of strength round tubing for best in strength to weight Heavy duty drive for Heavy duty drive for the free operation Equipped Easy tach lock for fastening actor PTO 48" digging depth

ractor PTO 48'
per 9"
rksaver
t4 157
per 12"
rksaver
51 157
Heavy Duty \$**314**99

peeco 97 157 Heavy Duty \$**374**99

Speeco 00 157

\$39999



4-WAY HYDRAULIC CONTROL VALVE

Features a pressure released detent with spring return after cylinder reaches 2000 PSI May be used on double action cylinders upto 2000 PSI 4510-008

\$4899 HYDRAULIC CONTROL

VALVE WITH DETENT The self cleaning or self-neutralizing feature means that when the control lever is released it automatically returns to a neutral or hold position Relief valves are set at 1500 PSI 28138 310

\$**79**99



3-POINT HITCH LOG SPLITTER

This log splitter is constructed of high strength wide flange steel I beam 6"x6" It is built to be used with either category 1 category 2 hitches Splitting capacity is 26" and is to be used with a 24" cylinder. The wedge is 8" high with spreader wings Unit is 72" long (Cylinder hoses and valve not included.) Wt 205 lbs

Accessories For Above Hydraulic Valve For Splitter with Detent Wt 10 lbs 28138 310

12997-279

\$7999 **Recommended Cylinder For** Tractor Pressure For: 2000 PSI 4"x24" Cylinder 66076-017

\$10975

POLYETHLENE **COVERS**



ellundreds of practical uses around the farm esun-resistant eair tight-water proof eacid proof ellow in cost eCorn crib covers estage piles estated hay covers estadt or clear

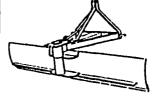


16x100\$19.99 3x100 4x100 . \$5.39 20x100525.99 6x100 . \$8.09 24x100530.99 8x100 \$9.99 28x100535.99 32x100\$39.99 10x100\$12.99 12x100\$13.99 40x100\$49.99



6 MILL THICKNESS Poly Film

10x100\$19.99 24x100\$42.99 12x100\$23.99 28x100\$54.99 16x100\$30.99 32x100\$65.99 20x100\$38.99 40x100\$75.99



3 POINT REAR TRACTOR BLADES

CATEGORY 1 6 Pt Model For Tractors Up To 35 H.P. Reversible for backloading
 Moldboard made from quality

Cutting edge 3"x%", grader quality curved and beveled, standard punch, replaceable Adjustable - 8 positions


6' BLADE 7' BLADE 20229-157 20225-127 \$159⁹⁹ \$179⁹⁹

5 PANEL STEEL GATES

high gates with panels made of heavy gauge galvanized steel Cates are 4 iter than listed to compensate for es Complete with screw hooks and list.



\$32.97 10' GATES 17686 253 \$35.97 12' GATES 17687 253 \$40.97 14' GATE 17676 253



7 BAR TUBE GATE 13/4" 7 Bar Round Tube Gate

\$35.97 4' GATE \$39.97 S' CATE \$43.97 10' GATE 17924 253 \$45.97 12 GATE 17931 253 §51.97 14' GATE 17949 253 \$56.97 16 CATE 17956 253 \$68.97

FARM & G FAMILY CENTER CENTER

Monday thru Friday 8 a.m. to 7 p.m. Sat. 8 a.m. to 4 p.m.



(on main road from Fleetwood to Topton)

R.D.#4165 FLEETWOOD, PA 19522 (215)944-7681

SERVING FARM, HOME AND INDUSTRY



Reversible



NOTE MAP NOT TO SCALE