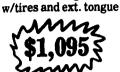
LET US HELP YOU MEET YOUR SUMMER EQUIPMENT

FROM GRAIN HANDLING:

<u>New</u> **MC CURDY** MODEL 190 BIN on 61/2 ton gear





NEW MC CURDY MODEL 325 (260 BU.) BIN on 12 ton gear w/ext. tongue & 12.5x15 tires

PTO SPEED KING **AUGERS** <u>IN STOCK:</u> 6"-8"-10"

Example -


6"x41"



UNVERFERTH **GRAIN CART**

475 Bu. Cap. * 3 year lease for under

per mo.



Compare these features:

- All Unververth grain carts feature the following:
- Low-profile design
 Slip Plate hopper coating
- Hydraulic auger lock
 Side-mounted, forward folding auger
- Axle torque bars
- Movable, 2½" drop-leg jack with 7,000 lb
- Complete coat of primer, inside and out Shear-pin equipped oscillating hitch Non-skid safety steps
- Heavy tube frame construction

- Continuous, ¼" auger flighting Interchangeable, bolt-on axles
- High speed unloading
 Continuously welded auger tube Weep hole in box members
- Twelve-inch auger with adjustable damper Center dump gate
 Spring-loaded bearing in auger to assure pre-
- cise inside alignment
- Cast iron gearbox with precision-ground gears
- Drive line slip clutch
- Rigid ½" steel mating plates at auger
- hinge point
- Hopper sight glass
- Inside stepsSafety screen over auger pit
- Durable, 3/8", high-pressure hydraulic tubing and hose to tractor

Every Unverferth grain cart is fully tested before it leaves the factory to ensure top-flight

AYRES MULTI PURPOSE • WATERTIGHT



- Axle Placement For Easy Fingertip Balance Handy Storage Tray For Tools or Ice For Cooling
- Zinc Plated Wheels and Axle
- Unique One-Piece Double-Wall Construction
- Oil-less Sealed Roller Bearings
- Heavy Steel Axle
- 32 Spoke Wheel • White Sidewall 2.25 Pneumatic Tires

Garden - Yard - Barn - Stable

Rugged one piece Polyethylene tub

IDEAL FOR...

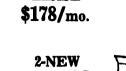
- Unique double-wall construction for added strength and durability
- Will not Rot or Rust Handy built-in tool/storage
- Fingertip balance
- Great for hauling water, fertilizer, manure and other liquids
- Heavy Steel Axle
- · Easy to clean and maintain
- 3 sizes and 4-colors

INTRODUCTORY SPECIAL...



TO BALING:

NEW OWATTONA/GEHL MODEL 590 **BIG ROLL** BALER * LEASE



MEYERS BALE WAGONS 8'x8'x18'

MAKE OFFER!



The high strength steel square tubing and our unique construction make this bale throw box the most durable and easiest to unload on the market today.



36' ZIMMERMAN BALE **ELEVATOR** NEW

HAULING **TANKS**

If you have a special truck or flotation vehicle, Husky can help to make the mounting easy.

CALL US NOW!




DON'T OVERLOOK THESE GOOD **BUYS IN CONSTRUCTION EQUIPMENT**

(2) 1981 CASE 580D's w/CAB (1) w/Air Cond.

Your Choice LEASE AT \$639 mo.*





1976 CAT 931

w/GP Bucket, Cab


LEASE AT \$639 mo.*



586D FORKLIFTS 6000 lb. lift w/ROPS, 21' Mast. 1200 Hrs. Your Choice LEASE AT




\$594 mo.*





1981 CASE 850B **6-WAY DOZER** w/ROPS & Sweeps

> LEASE AT \$796 mo.*



A.C. PFD **FORKLIFT**

w/10' Mast, Diesel, ROPS, 8,000 Lbs.

LEASE AT \$158 mo.*



1981 JD 480C **FORKLIFT**

ROPS LEASE AT

w/28' Mast,

\$543 mo.*



1980 JD 510 TLB w/CAB

LEASE AT \$626 mo.*

1979 CASE **580C w/CAB** Extend-A-Hoe, Ex. Condition LEASE AT

\$543 mo.*



* Residual Lease Subject To Credit Approval Based On 36 Monthly **Payments**

SALES PARTS SERVICE

._ - _

133 Rothsville Station Rd., Lititz, PA 17543 Located 12 Mile North of Rothsville

 $\overline{(717)}$ 626-4705

Hours Mon -Fri 7 AM - 5 PM; Sat 7 AM - 11 - 30 AM Sun Closed - Lord's Day

PARTS DEPT. MON., TUES., THURS., FRIDAY til 8 pm Emergency Parts Dept: 717-626-0885 717-933-4753 717-273-5673