DON'T OVERLOOK THESE GOOD **BUYS IN CONSTRUCTION EQUIPMENT**



1975 CASE 580B LOADER w/CAB

Rear Wt., Hoe Backet, New Rear Tires

LEASE AT \$222 mo.*



(2) 1981

CASE 580D's

w/CAB



1981 CASE 850B **6-WAY DOZER** w/ROPS &

ROPS, Canopy, Sweeps Lever Steer LEASE AT

LEASE AT \$928 mo.*

1984 JD 455D

w/GP Bucket.



1984 CASE 580 E T LB



w/ROPS, 1178 Hrs.

1984 CASE 580E

TLB w/ROPS,

1178 Hrs.

\$796 mo.*

w/New Pins & **Bushings In The** LEASE AT Track, New \$764 mo.* Sprockets

> LEASE AT \$415 mo.*

1983 JD 310B

TLB w/ROPS

LEASE AT

\$594 mo.*

1979 CASE

580C w/CAB

Extend-A-Hoe,

Ex. Condition

LEASE AT

\$543 mo.*

1973 JD 310

TLB w/ROPS

LEASE AT



1976 JD 350 6-WAY DOZER

LEASE AT \$764 mo.*



(2) 1981 CASE 586D **FORKLIFTS** w/ROPS, 21' Mast. 1200 Hrs.

> Your Choice LEASE AT \$594 mo.*



A.C. PFD FORKLIFT

w/10' Mast, Diesel, ROPS, 8,000 Lbs.

LEASE AT \$158 mo.*



1981 JD 480C **FORKLIFT**

> w/28' Mast, ROPS

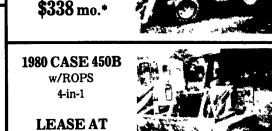
LEASE AT \$543 mo.*



1976 CAT 931

w/GP Bucket, Cab

LEASE AT **\$6**39 mo.*



1980 JD 510 TLB w/CAB

\$543 mo.*

LEASE AT \$626 mo.*

33

Spread.

fluffs for fastest

Lifts.

separates

and fluffs damp

windrows

o speed

drydown

Rakes

loose hav

into fluffy



NEW 250 BU. BRUNS

GRAVITY BIN, 8'x10'

SPECIAL ONLY .. \$675

McCURDY MODEL 190

GRAVITY BIN, 190 Cu Ft

for only..... **\$580**

Running Gears And

Side Extensions

Are Optional

Buy An American-Built Pull-Type Rake Tedder Combination... 2 in 1 MACHINE



26.5 Width to cover 9' Mower Conditioner swath

\$1,590 SPECIAL ONLY

Wheel & 12.5x16 Tires

SPECIAL \$5,750

LOOK AT THIS! BRAND NEW




LEASE AT ONLY \$130.50 mo.*

Used J.D. MODEL 400 GRINDER **MIXER** In Stock

COME & MAKE

A DEAL!



RHINO SE SERIES ROTARY CUTTERS

5 Ft Model SE5, List \$546

8 Ft. Model Also In Stock

List \$929 • 7 Ft Model SE7, List \$1,495

\$720 \$1,196

• 6 Ft Model SE6, Shear Bolt Protected



MISCELLANEOUS GOOD USED EQUIPMENT SPECIALS

• John Deere 8300 Drill, 21x7, Grain, Fertilizer, Real Good Drill John Deere 8200 Drill, 18x7, Grain, Grass, Field Ready \$3,350

SPECIAL OFFER

Ideal For Summertime Pasture Feeding ROUND BALE FEEDERS w/LOWER **FEED SAVER PANEL**

8" Dia. x 44" High w/15" Feed Saver Panel Round Feeders are rugged constructed to give years of feed saving service. Each feeder makes it possible to feed nearly 100% of your big bales to over 20 head of full grown cows. The nearly 100% Utilization of feed can more than double your feed dollars.

w/Short 4" Extension Legs To Keep Unit Above Mud

IN STOCK

\$98.50

<u>USED CASE TRACTORS</u>

1979 Case 2090, 1600 Hrs., Cab, Power Shift, UT1257 \$12,800
 Case 2290, Rops, Canopy, 500 Hrs., 8 Speed, UT 1267 . . Make Offer

 Case 1896 MFD, 1985 Model, 553 Hrs., Cab, Air, heat, 10 Wts. 18.4x38, 14.9x28 Tires Case 970, 1975 Model, 2700 Hrs., Power Shift,

Dual Remotes.... Case 430 Gas, Snow Blade, 13.6x28 Tires, UT 1340.....\$2,500
 Case 770 Diesel Tractor, 15.5x38 Tires, Standard Shift.....\$3,900 Case 1370, 1765 Hrs., 20.8x38 Firestone Radials 95%, 14Lx16.1

Front, Power Shift, Dual Remotes, 160 Plus H.P., 11 Front Wts., UT 1358.....

Case 2090, Cab, Air, heat, 2255 Hrs., 10 Wts., 20.8x38 90%



The DICKEY John Grain Moisture Tester measures moisture content automatically. You don't have to preweigh the sample. There are no meters to read no dials to set and no thermometers to lose. As soon as you pour in the grain sample the testing sequence begins. A digital readout is displayed when the proper weight of the sample has entered the test chamber. The readout is corrected for temperature at the touch of a pressure sensitive switch. Models are available with direct readouts for corn, suybeans or wheat, and adhesive conversion charts are provided for other grains.

GRAIN MODEL

List \$259


CASH \$185

Simple, four-step operation

Good Used 36 Ft. New Idea ELEVATOR w/3 H.P. Motor

Ready For Work!

NOTICE ALL BRAND NEW HUSKY 1500 GAL. VACUUM SPREADER



Features 5 Year Unconditional Axle Warrenty

Now In Stock

DISCOUNT TOW-AWAY \$5,575 PRICE ONLY LEASE AT \$127 mo.*

2400 GAL. TANDEM AXLE w/PNI0600 Pump . . .

LEASE AT \$227 mo.* * Subject to credit approval

SALES PARTS SERVICE

133 Rothsville Station Rd. Lititz, PA 17543
Located & Mile North of Rothsville

(717) 626-4705 Hours Mon -Fri 7 AM - 5 PM, Sat 7 AM - 11 30 AM Sun Closed - Lord's Day