

SPECIFICATIONS:

Axles2	Color Yellov
Brake Axles2	GVW 12,005 Lbs
Hitch 25/16" Ball	16 Ft. Model
Deck Material Oil treated	Deck Width 76
2" pine	Deck Height
Tires 8x14.5	3
Capacity 10,000 Lbs.	

Removable Bolts On Fenders Are Included In Price

List \$2,465 SALE \$1,695

• TT14 Deck Length: 14 Ft. • TT16 Deck Length: 16 Ft. List \$2,635 SALE \$1,755

EAGER BEAVER GOOSENECK

- · Pene-treated pine wood floor
- · ICC lights with Berg connector
- Dexter axles with multi-leaf spring
- hubs with 16" rims
- Chrome hubcaps Stake pockets with
- rub rail Removable hide-away ramps (fully adjust-

• 6 ton capacity



	RAKE AXLE	TYPE	DECK	DECK LENGTH	DECK HEIGHT	OVERALL LENGTH	DECK MATERIAL	TIME SIZE	CAPACITY	WEIGHT	COLOR
0 1 (4	3 le tror	3 t∺sirik Ball	11	(,	1	1	00L It	4 00 6	NITHEAST ReD

\$4,495 CASH.

INCLUDES 4 Ft. Folding Ramps

High Performance Wagon Running

GEARS



Why Settle For Less When You Could Buy The Best? **UM BINS & RUNNING GEARS**

(Less Tires)

Wt. Capactiy


High Performance Gravity Flow



Cu. F	Cu. Ft. Capacity							 CASH PRICE					
• 190	٠.			٠.				 				\$540	
												\$625	
												\$685	
								 	_	_			

Save A Trip! UM DRILL-MOUNTED **CULTI-PLANTER**

Culti-Planter mounts to the front of your grain drill/planter. It becomes an integral part of the implement so you can finish the seedbed and plant seed on the same trip through tne field.



CASH PRICE

GOOD USED SKID LOADERS IN STOCK Come And Take Your Pick!

- Just Arrived Used Case 1816B Uniloader, 1980 w/ Only 439 Hrs., 36" Bucket Only \$3,850
- Case Model W11 4 Wheel Drive Articulated Loader, Approx. 60 H.P.
- 1845 Case 45 HP Diesel, 1980 Model w/Auxiliary Hydraulics, Lights, 50% Rubber, 73" Bucket, UT 1079...\$9,500 \$8,995
- Bobcat 1978 Model 721 w/Reconditioned Duetz Diesel, UT 1078.....\$6,800
- 1845 Diesel, 45 HP, 1978 Model w/12:00x16.5 Tires & 73" Utility Bucket, UT1075...\$9,860\$8,700
- Ford CL 20 Hydrostatic Drive w/27 HP Air-Cooled Onan Engine, 48" Bucket, Manure Fork & Scraper Blade Attachment Reduced To Only \$3,850
- 1845 LP Gas Uniloader, 45 HP, 1977 Model w/Like New 12:00x16.5 Tires, Excellent For Indoor Applications, UT 1004 \$8,800

NEW MEYER'S 16 FT. 518 FORAGE BOX

10 YR. LIMITED WARRANTY ON ALUMINIZED STEEL SIDES, 3 BEATER/ROOF

Mounted on EZ Trail 10 Ton Gear w/11Lx15 Tires


COMPLETE UNIT

\$5,390

Increase The Potential Of Your Skid Steer Loader With This Versatile New Backhoe

IN STOCK KELLY MODEL BS 30C 8'6" Digging Depth, 15" Bucket

\$4,550 Plus Installation



Check These Quality Features Of The Kelly Model BS 30C

- 1 RIGID MOUNTING allows weight transfer onto the backhoe when the hydraulic stabilizers are in down position and locks the backhoe in the best possible working position for maximum 2 TWO DOUBLE ACTION SWING CYLINDERS - one pushing,
- one pulling for a powerful, smooth and controllable full 180
- 3 HYDRAULIC SWING CUSHION PROTECTION Patented swing cushion slows down and stops swing automatically, prevents "Shock Load" at end of travel
- 4 SIX SPOOL SECTIONAL CONTROL VALVE for Open Center Hydraulic systems - Power Beyond capabilities is optional kit 5 ONE MASTER RELIEF VALVE AND FOUR CIRCUIT
- RELIEFS with anti-cavitation feature standard on BS30C

 TWO LEVER CONTROL for ease of operation Operator remains stationary avoiding stress and fatigue Superb operational control with good feathering characteristics and minimum cylinder cavitation
- 7 ADJUSTABLE FOLDING SEAT to allow Skid Steer operator
- 8 HYDRAULIC PRESSURE GAUGE KIT is Standard Equip-
- ment on BS30C (optional on BS20A)
 9 A VARTIETY OF BUCKET SIZES For BS20A 9", 12", 15",
- and 18" For BS30C 12", 15", 18", and 24' 10 ALL BUCKETS have replaceable teeth and hardened side
- cutting edges
- 11 ALL PINS are locked in place and fitted for grease
 12 TRANSPORT LOCK for Boom and Swing Cylinders

AC MODEL 6060

63 HP, 528 Hrs., 4 Wheel Drive, 85% Tire Tread, Front Wts. LIKE NEW,





IH 3300B SKID LOADER 60" Bucket

Hydrostatic Drive

\$2,950



FARMALL SUPER A with Cultivator

> **Call And** Make Your Deal

GOOD USED GEHL 4600 DIESEL SKID LOADER

> Only \$6,800



LIKE NEW CASE 2090



1981 Model w/Cab. Air Heat, 1817 Hrs., 18.4x38 Rear Tires 40% Tread

·13,800


NEED 1000 RPM FOR YOUR 84 SERIES TRACTOR?...

We Have The Parts In Stock!

Just Arrived

Allis Chalmers Model 7060 Tractor w/Cab, Approx. 160 PTO HP Ready To Run Your Com Harvester ONLY '7,500

Now Is The Time To Setup Your Crib



BEHLEN CORN

Bushel plus extra capacity in roof area Model-EL - 101085

bushels plus extra capacity in roof area Model-EXL-15 1515 bushels plus extra capacity in roof area

IN STOCK

Did You Know Behlen Corn Cribs are No. 4 gauge, which is heavier than most other brands and helps to prevent bulging of sides.

Coming

CASE MODEL 1150B

Crawler Loader w/ROPS. Cab, Ripper, Good Undercarriages. UT 1097 PRICED RIGHT!

JD MODEL 450C

1980 Crawler w/6 Way Dozer, 24" Pads, 2500 Approx. Hrs., Undercarriage in Mint Condition PRICED RIGHT!

JD MODEL 410 BACKHOE

Loader Tractor w/Extend-a-hoe, Full Cab PRICED RIGHT!

SALES PARTS SERVICE

133 Rothsville Station Rd., Lititz, PA 17543 Located 1/2 Mile North of Rothsville

(717) 626-4705

Hours: Mon.-Fri. 7 AM - 5 PM; Sat. 7 AM - 11:30 AM Sun. Closed - Lord's Day