
Conveying

And

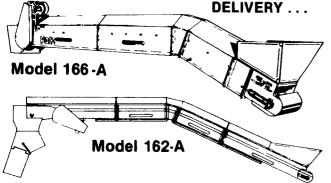
Feeding




Chain and flites for simplicity and economy ... Model 400 feeder fits straight line bunks up to 200 ft. long . . . move all types of feed smoothly around bunk without sifting or separating.

Patz **CONVEYORS**

CAPACITY ... **FAST**



Built rugged for efficient, high-volume feed handling. Economical chain-and-flite action moves feed smoothly without sifting or separating



For fast, reliable, feeding plus... easy maintenance and low investment.



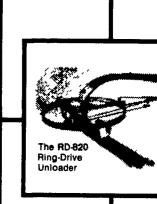
HIGH CAPACITY Performance strong as steel

> Model 262 Conveyor.


New low-cost conveyor.




- High capacity
- Lengths. Up to 25 feet.
- All-belt drive for low maintenance
- Galvanized steel, all bolted construction
- Detachable steel chain with steel-braced 21/2 in. rubber flites









New Belt Conveying Features:

Model 1600C (central-drive):

- Reversing drive can convey feed in either direction
- Drive unit can be located at various points between the ends for convenient installation
- Lengths: 10 to 200 feet

Model 1600E (end-drive):

- Motor mounts top or bottom on the end for easy installation
- Lengths: 4 to 30 feet

Quality Service (**Since 1922**



602 Main St. Bally, Pa. 19503 Phone 215-845-2261