
Conveying

And

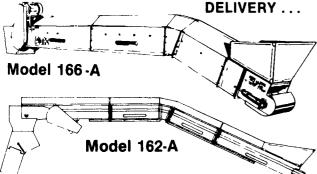
Feeding



Chain and flites for simplicity and economy ... Model 400 feeder fits straight line bunks up to 200 ft. long .. move all types of feed smoothly around bunk without sifting or separating

Patz **CONVEYORS**

CAPACITY ... **FAST**




Built rugged for efficient, high-volume feed handling. Economical chain-and-flite action moves feed smoothly without sifting or separating.



For fast, reliable, feeding plus... easy maintenance and low investment.

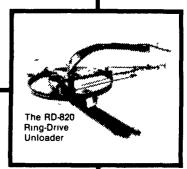


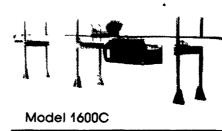
HIGH CAPACITY Performance strong as steel



New low-cost conveyor.


- High capacity
- Lengths. Up to 25 feet
- All-belt drive for low maintenance
- Galvanized steel, all bolted construction.
- Detachable steel chain with steel-braced 21/2 in rubber flites

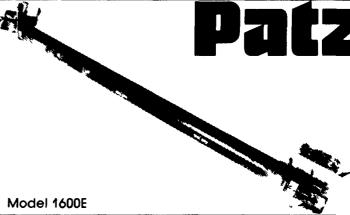




Model 262

Conveyor.





New Belt Conveying Features:

Model 1600C (central-drive):

- Reversing drive can convey feed in either direction Drive unit can be located at various points
- between the ends for convenient installation
- Lengths: 10 to 200 feet

Model 1600E (end-drive):

- Motor mounts top or bottom on the end for easy installation
- Lengths: 4 to 30 feet

Quality Service Since 1922



602 Main St. Bally, Pa. 19503 Phone 215-845-2261