



Adams County DHIA Monthly Report

Bowlder Valley	B3	64	2	91	9	15,299	576
Frank Ludwig	B3	32	6	90	6	14,921	576
Larry Holtzinger	B8	46	0	86	1	15,610	575
M J Roche	B3	31	0	92	0	15,394	571
Richard K Herr	B3	148	1	86	5	16,107	570
Buttonwood Farms	3	136	2	88	0	15,255	569
John J Hess	B3	149	4	86	1	15,636	569
Piney Lane Guernseys	2	56	6	87	3	12,044	567
Roger L Sprague	B3	56	1	88	5	15,391	558
Getty Acres	B8	187	0	83	9	15,923	542
Robert L Rohrbaugh	B8	63	1	79	5	14,683	539
Grove Bros	B3	87	2	79	6	15,374	525
Knud A Hermansen	B3	87	3	80	3	14,548	514
Richard Mills	B3	57	1	89	0	13,117	514
Pleasant Acres	B3	63	5	84	0	13,545	510
Robert & Linda Meyers	B3	84	5	85	2	13,413	497
Hubert R Brown Sr	B3	55	9	84	4	13,364	490
Shamrock Farm	B3	67	6	87	3	13,173	475
Oscar E Mehring	B8	33	3	88	0	12,534	470
H & W Farms	B3	62	6	77	6	12,066	465
GRN Manor Guernseys	2	11	8	84	5	9,759	464
James E Miller	B2	39	5	85	7	10,372	455
Rhodes Enterprises	B3	87	4	78	4	11,909	451
Terrence P Murren	2	51	4	79	1	9,282	428
Glenn & Janet Lippy	B3	95	6	87	8	10,690	411
James C Behney	B3	38	7	86	3	11,001	371

Brown Valley Farm							
Sammie	3	2-00	305	17,615	4	1	724
Penn Gate Farm							
55	3	6-00	305	26,346	3	3	878
19	3	5-02	305	17,628	4	0	708
Pennstead Farm							
Fanny 21	3	5-06	305	17,968	4	0	716
Adam F Lobaugh							
Sunbeam	3	5-04	305	22,420	3	5	788
Ernita	3	3-03	305	18,089	4	2	751
Robel Acres							
35	3	9-00	305	16,997	4	2	719
132	3	6-05	305	25,511	2	9	746
58	3	3-01	305	20,735	4	0	832
25	3	3-03	305	21,448	3	6	777
MR & CS Durboraw							
29C	3	7-04	305	20,748	4	1	847
122C	3	3-05	299	18,051	4	0	714
M J Starner & Sons							
140	3	6-03	305	21,064	4	5	942
BS	3	7-10	305	20,662	3	8	777
1	3	6-02	305	22,798	3	4	780
Red	3	5-11	235	16,213	4	3	705
194	3	4-04	305	22,167	3	9	867
12	3	4-03	305	23,480	4	1	962
Leroy Basehoar							
39	3	8-00	305	20,538	3	7	763
79	3	5-08	305	23,676	3	6	859
28	3	2-02	305	19,270	4	1	790
Kling Ayr Farms							

Lancaster Farming Saturday, March 8, 1986-D23

June	3	7-08	305	24,642	3	1	765
Lucy	3	5-11	305	20,127	3	9	785
Buttonwood Farms							
Donna	3	5-09	305	20,201	3	5	708
Gwen	3	3-10	305	18,718	3	8	720
Dixie	3	3-03	305	20,261	3	5	709
Lagging Stream Farm							
Snapper	3	6-10	305	20,861	3	9	804
Molly	3	5-02	305	19,510	4	5	876
Diamond	3	3-00	305	16,680	4	6	763
Kehr Acres							
174	3	3-00	305	19,672	3	7	735
John J Hess							
Polly	3	6-05	305	17,094	4	1	701
Jannicy	3	5-01	305	21,220	3	7	779
Ray Dutterer							
Chris	3	7-04	305	22,613	4	1	935
Megan	3	6-08	305	21,400	3	7	786
129	3	4-04	305	20,599	4	0	832
Kit-Way Farm							
Loretta	3	7-08	305	20,374	4	0	806
Speckle	3	7-09	305	25,634	3	2	822
Yellow-Buttercup Farm							
37	3	6-02	305	23,702	4	3	1016
134	3	3-11	305	24,027	3	4	805
39	3	6-04	305	22,726	4	1	925
91	3	3-03	305	19,740	4	2	822
35	3	3-02	305	21,705	3	8	831
Wayne H Rodgers							
23	3	7-10	291	21,708	3	8	822
36	3	6-05	305	19,122	3	9	750
71	3	5-08	305	22,659	3	5	800
15	3	3-06	305	17,530	4	0	700
60	3	0-00	305	20,011	4	2	834
Roger L Sprague							
Crumble	3	5-04	288	16,838	4	6	777
Pleasant Acres							
2	3	5-07	305	16,659	4	2	704
Weim Sharr Farms							
6	3	3-06	305	23,596	3	2	758
150	3	2-06	305	24,341	3	5	857
2	3	5-05	305	24,092	3	0	712
Grove Bros							
77	3	5-03	282	21,077	3	4	709
79	3	3-04	305	22,766	3	5	805
84	3	3-06	305	18,528	3	8	710
49	3	3-07	305	22,580	3	1	707
Way Brite Farms							
17	3	8-01	304	18,990	3	9	740
5	3	7-10	305	18,545	4	2	788
G39	3	6-04	305	20,135	3	8	756
Leroy Deputy							
Tammy	3	7-07	305	22,897	3	1	721
Pebbles	3	6-02	305	20,952	3	4	715
Rinker Bros							
Steff	3	6-07	301	21,115	3	6	768
Getty Acres							
385	3	5-07	295	18,143	4	0	734
Robert L Rohrbaugh							
38	3	7-01	305	21,199	3	5	733
16	3	5-06	305	22,561	3	6	817
Zeppdale Farms							
136	3	6-04	305	22,489	3	4	759
165	3	5-03	305	21,330	3	9	830
H & W Farms							
15	3	6-04	305	19,336	3	9	759
Milton R Hoffman							
27	3	4-02	305	21,707	4	0	878
Knud A Hermansen							
7	3	4-03	305	19,518	3	8	742
Fred-Chris McGillvray							
12	3	3-06	305	20,743	4	1	842
57	3	3-03	305	19,964	4	0	793

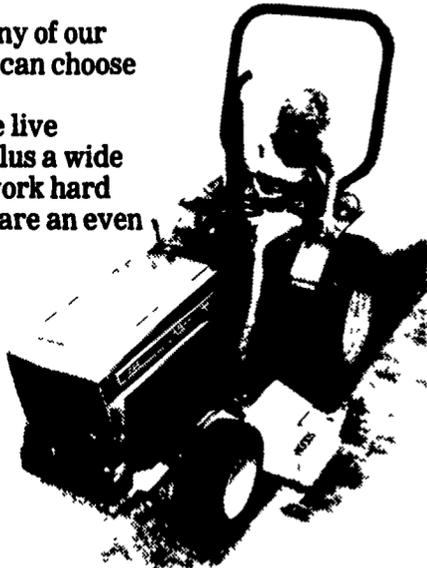
Owner	Brd.	Age	No. Cows	Days In Milk	Lbs. Milk	Lbs. Fat	
ADAMS COUNTY DHIA January, 1986							
Milton R Hoffman	3	43	1	86	4	19,281	719
Kling Ayr Farms	3	38	0	87	5	19,228	713
Kit-Way Farm	3	69	2	86	9	18,484	693
Ray Dutterer	G3	67	8	87	3	18,015	690
Roy A Weaner Jr	B3	55	4	86	2	18,062	682
Yellow-Buttercup Fm	3	150	1	88	8	17,470	675
Brown Valley Farm	3	74	9	87	5	19,256	666
Wayne H Rodgers	B3	94	6	85	7	18,140	663
Leroy Deputy	B3	134	3	85	8	17,414	657
Adam F Lobaugh	3	42	5	89	8	17,411	653
Lagging Stream Fm	B3	117	2	85	2	16,420	636
Stoner Bros Dairy	G3	74	6	89	8	18,012	634
Home Side Acres	B3	49	2	80	6	17,373	634
Penn Gate Farm	3	73	6	82	4	17,223	629
Leroy Basehoar	B3	68	4	83	6	15,701	625
M J Starner & Sons	B3	136	0	84	9	15,690	625
Ber Crk	8	64	5	83	8	17,150	623
MR & CS Durboraw	3	63	7	87	7	16,546	622
Donald Todt	B3	56	4	87	6	17,757	620
Rinker Bros	G8	40	1	85	4	16,529	616
Kehr Acres	3	80	4	84	7	16,194	607
Zeppdale Farms	B3	119	3	87	8	17,334	604
George I Lauchman	B8	42	6	84	1	16,983	604
Robel Acres	3	80	0	89	2	16,551	596
Kraybill Miller	B3	40	4	89	7	15,506	593
Weim Sharr Farms	3	74	4	87	9	18,645	591
R&K Cunningham	B3	46	9	87	8	15,636	590
Way Brite Farms	B3	132	0	86	0	15,882	589
Fred-Chris McGillvray	B3	60	4	83	8	17,116	586
Pennstead Farm	B3	43	8	90	2	14,819	583
J Howard Stiles	4	40	9	86	7	11,623	582
Robert C Hoffman	3	24	7	86	2	15,965	580

Make a good deal a good deal better.


Now's the time to make your best deal on any of our 18-24 hp* compact tractors. Because now you can choose the way you save.

The 234, 244 and 254 compact diesels feature live hydraulics, 3-pt. hitch, rear PTO and more. Plus a wide range of optional attachments that let them work hard year round. Now, these versatile workhorses are an even better value. Choose from:

\$400 OFF OR... 8.8% APR FINANCING
(234,244)
\$500 OFF
(254)
for up to 36 months



Choose the tractor that's right for you. Then choose your way to make a good deal even better. Offer good through April 30, 1986.



A real feel for the work you do.

PARTS, SALES AND SERVICE

R.S. HOLLINGER & SON, INC.

113 W. Main St.

Mountville, PA

(717) 285-4538

STORE HOURS: Mon.-Fri. 7 AM - 5 PM; Sat. 7 AM - 12 NOON



How Much Feed Do Your Hogs WASTE?



FACT 1—For each pen of 10 hogs you put about \$8,000 worth of feed through your hog feeder each year!

FACT 2—If you see any feed on the floor feed waste is a minimum of 10% (\$800.00 per year) Older feeders often waste 20 to 30%!

FACT 3—In all producer and university tests BIG WHEEL* feeders do not waste measurable amounts of feed (under 2%)!

FACT 4—BIG WHEEL* feeders have been tested since 1978 and on the market since 1981. Thousands have been sold!


FACT 5—You owe it to yourself to try a BIG WHEEL* —the feeder with proven performance!

Big Wheel is a registered trademark of Osborne Industries, Inc.
U.S. Patent No. 4,353,329

Cash in on These Added Benefits

- Self Adjusting
- Never Plugs—Self Cleaning
- Tough Fiberglass and Heavy Duty Steel
- Even Feeds High Moisture Corn with Ease

Available Now At



Coming... **OPEN HOUSE** The Week of **MARCH 31st** Details To Follow

TRI-COUNTY SWINE SYSTEMS

608 E Evergreen Rd
Lebanon, PA 17042
(717) 274-3488