Van Dale develops new silo unloader

LONG LAKE, MN - A lean new unloader that's simpler, sturdier and easier to install and service than conventional surface drive or large ring-drive silo unloaders has been introduced by Van Dale.

The new Magna-Matic 360^{R} is rotated by a compact center-drive RollerRingTM utilizing a heavyduty roller chain between two tough iron castings. This torquebalanced design assures consistent performance, even in loose and frozen materials.

Thanks to its simplicity of design and compact drive system, the Magna-Matic 360 installs faster and easier, takes up less space in the silo, requires less maintenance

and is much easier to service than traditional unloaders," says Dick Wilsey, sales manager.

Other Magna-Matic 360 features

- A rugged, precision-balanced 27-inch-diameter steel impeller with greasable ball bearings;
- Two-section impeller housing for easy access and maintenance;
- Top-mounted motor mounts for easy motor removal (3 to 10
- Dual counter-rotating 7-inch front and 8-inch rear augers to insure fast, steady delivery of materials.
- Counter-rotating cleaners;

- Grid-design cover over augers for greater operator safety;

Space-saving design that allows silo to be filled to top; increases silo capacity by several

Easy mounting to existing single-cable suspension system.



The Magna-Matic 360 silo unloader from Van Dale.

OWNERS

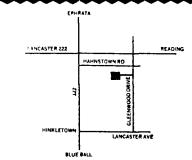
H. Ivan Sensenig **Nelson Sensenig Clifford Nolt**

GLENWOOD METAL FORMING

Glenwood Drive

R.D. 3 - Box 503A

EPHRATA, PA 717/733-9590



MANUFACTURERS OF TWIN RIB METAL ROOFING & SIDING

Save Waste - We manufacture to the size you order

Galvanize/Galvalume

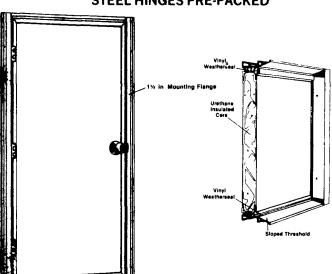
29 Gauge Steel **Plain Aluminum & Painted White Aluminum** All Aluminum is .024 gauge **Painted Galvanized Steel Colors Available:**

White * Brown * Green * Red * Tan * Blue * Gold All Painted Steel is 29 gauge.



410 STEEL INSULATED DOOR Agricultural or Commercia

> **FOUR-WAY PRE-HUNG EMBOSSED STEEL FACE** STEEL HINGES PRE-PACKED




STYLES AVAILABLE


410 FLUSH DOOR

410-B 20 x 24 Tempered Glass Specify Swing

6012 HDW Makita Cordless **Screwguns Available For** Sale or Rent



The New KLAUER - ROOFLINE RIDGOLATOR®





END FLASHING

ROOFLINE RIDGOLATOR

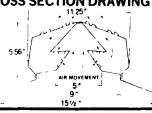
- Large opening which eliminates clogging The most weather proof Ridge Vent on
- Adjustable Flashings for various roof
- Weather proof connecting flashings for continuous coverage of ridge (full ridge coverage)
- Aerodynamically designed to produce a negative air pressure at point of ventila
- No disturbing wind rattling absolutely
- Clean Line appearance THE ROOFLINE RIDGOLATOR * as the name states blends into the roof line

MANUFACTURED OF PREPAINTED HOT **DIPPED GALVANIZED STEEL**



- Manufactured of Prepainted Hot Dipped Galvanized Steel therefore having great
- Installed with ease and rapidity
- Well protected two per carton
- Flashings packed 10 per carton Very durable design
- Assembly accomplished entirely with rivets End Caps are attached

CROSS SECTION DRAWING



200 AGRI BUILT WINDOW

Tension Sealed—Self Flashing

