


KEYSTONE AG ASSOCIATES, INC.

Manufacturers Representatives of Products & Services For The Agri Industry

PA. FARM SHOW, Dairy Barn Spaces 8 & 9




GRAIN MOISTURE TESTER Test Hay Or Silage Moisture

With The Optional Hay Probe Attachment.

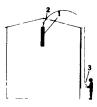


Take the guesswork out of haying with the new FARMI hay probe attachment For loose hay or silage simply push the probe into a bucket filled with a sample and note the moisture reading. Then use the handy slide rule to convert the meter reading into moisture content (Measures silage up to 70%) For baled

hay follow the same procedure except push the probe into the hay bale itself Repeat the test a couple of times to get the average of the whole lot.




3 Portable Temperature Meter: To take a reading, the meter is plugged into one extension cable at a time Simply push the button and read the temperature instantly off the dial! Use the same portable meter on all bins.



TEMP-TEST


Simple Installation — **Easy Operation** The FARMI TEMP-TEST consists of the following parts:

- 1 Sensor-Probes: The Sensor-Probe is 5 feet long and contains one heat-sensor at the tip. It can be easily pushed into the grain or removed for stirration or sweep augering. Two or more Sensor-Probes may be positioned in the same bin, in different locations.
- 2 Extension Cables: Each Sensor-Probe comes with attached extension cable. The cables are available in 6 different lengths to fit all bin sizes.

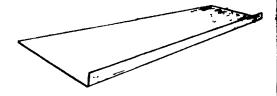


RILEYBucket Elevators

Riley standard bucket elevators are available in capacities ranging from 900 to 10,000 BPH. The Riley Galaxy Series bucket elevator is available in capacity range of 10,000 to 30,000 BPH. All are top-quality elevators built tough for a long service life.



VMYL DROPPING BOARDS



RILEY CONVEYORS



The Riley Easy-Flo Drag Conveyor is designed with #10 ga galvanized bolted sides and bottom as standard construction Other mild steel thicknesses and AR plate are optional for bottom or sides Bolted cover is constructed with #14 ga galvanized steel Models are available in sizes ranging in capacities from 3,000 to

30 000 BPH Special heavy duty welded chain and hardened rim sprockets with ½" UHMW flights are Riley features. A complete line of accessories is available for each model.



Keystone Ag Associates, Inc.

RD 6, Box 456 Manheim, PA 17545

(717) 569-6428

For name and address of	iyour nearest de	ealer/distributor	Clip & Mail
To: KEYSTONE AG ASSO	CIATES, INC R	D #6 - Box 456 - Manh	eım, Pa 17545

Name			Grain Bins
Address			Hopper Bins Feed Bins
City	State _	Zip Code	Augers Moisture Testers Bucket Elevators
Phone with Area Code		Ducket Elevators Drag Conveyors Dropping Boards	