
Conveying

And

Feeding...

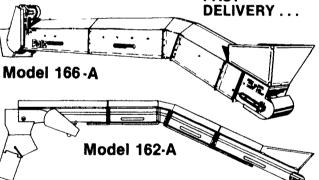
Patz



Chain and flites for simplicity and economy ... Model 400 feeder fits straight line bunks up to 200 ft. long . . . move all types of feed smoothly around bunk without sifting or separating.

Patz CONVEYORS

BIG CAPACITY . . . FAST



Built rugged for efficient, high-volume feed handling. Economical chain-and-flite action moves feed smoothly without sifting or separating.



Patz BELT FEEDER

For fast, reliable, feeding plus.. easy maintenance and low investment.



ADAPTABLE TO MANY USES HIGH CAPACITY Performance strong as steel

New Mode

New low-cost conveyor.

Pala

High capacity

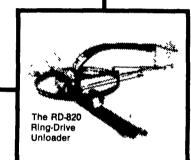
Lengths: Up to 25 feet


All-bett drive for low maintenance


All-belt drive for low maintenance
Galvanized steel, all bolted construction.

in, rubber flites

• Detachable steel chain with steel-braced 21/2







New Belt Conveying Features:

Model 1600C (central-drive):

- Reversing drive can convey feed in either direction
- Drive unit can be located at various points between the ends for convenient installation
- Lengths: 10 to 200 feet

Model 1600E (end-drive):

- Motor mounts top or bottom on the end for easy installation
- Lengths: 4 to 30 feet

Quality Service Since 1922



602 Main St. Bally, Pa. 19503 **Phone 215-845-2261**