NEW TRACTORS

3088 3288 584 R/C

384 254 w/loader 284 Diesel, 4 wheel drive

NEW EQUIPMENT

Morridge grain dryers in stock 720 automatic 5x18 btm. plow

510 5x18 420 3x16 350 10 ft. 3"

USED EQUIPMENT

510 plow 5 bottom, 16", - \$1500



LAMB'S FARM MACHINERY Thorndale, PA Phone 215-269-2676 FARM EQUIPMENT

FARM EQUIPMENT

• 40 Cows

400 Cows

- Van Dale Products
 - All New Magna-Trac Ring Drive
 - Silo Unloaders 10' 30' New & Rebuilt Bunk Feeders - Beit, Auger and Shaker
- Conveyors Auger & Single Chain
- T.M.R. Van Dale Mixer-Feeders 4 Auger
- Truck Mounts
- Trailer Mounts Stationary Units
- Liquid Manure Spreaders
- 1500 Gal. to 4500 Gal
- Soil Injectors
- Liquid Manure Pumps
 - Agitator-Filler Centrifugal
- Lagoon ■ Uebler Electric Forage & Grain Carts
- Uebler 810 Gas Cart
- Uebler TMR Forage Carts
- Red Top Stainless Steel Trough Cattle Waterers
- Sollenberger Poured Concrete Silos Top or **Bottom Unloading**
- Double Chain Wood Conveyors w/Slip Clutch & ¾" Bottom
- Taper Board Feeders & Belt Feeders
- Circle Feed Supplement Bins
- Hedlund Vaughan Chopper Pumps
- Leasing Available

Sales & Service

K & S INC.

RD 1 Quarryville, PA 17566 PH: 717-284-3111

USED EQUIPMENT

TRACTORS

JD 4240 w/cab, 400 hours JD 3020G PS

JD 3020 w/cab

JD 4230 w/cab

IH 1086 w/cab 1180 hrs. IH 460 Utility w/loader

MF 1080 Diesel

White 2-85 w/cab

COMBINES

1978 JD 6600 Sidehill 1979 JD 6620 Sidehill JD 4 and 6 Row Corn Heads 1980 MF 760 338 hrs. w/2 heads JD 45 w/2 heads

TILLAGE

JD 210 13' Disc AC 3100 10' Offset Disc

JD 1450 4x16 Plow JD 1450 5x16 Plow

JD 2700 7B On-Land Plow

JD 145 4x16 Plow

JD 145 5x16 Plow

AC 5x16 Semi Plow JD 1600 10' Chisel Plow

Selection of Used Planters including Max-Emerge.



TOBIAS EQUIPMENT CO., INC.

Halifax, PA 17032 Phone: 717-362-3132

Badger



HESSTON

USED EQUIPMENT

TRACTORS

JD 4020 IH 1256 JD 2510 Gas MF 65 Gas David Brown 990 Diesel JD 1010 Crawler w/Blade

IH 340 New Tires & Paint JD 1020 Diesel Oliver 1550 Diesel

Ford 8N Oliver 70 JD 70 Skid Loader

FORAGE EQUIPMENT NH 717 w/2 Row Head NH 880 Harvester NO

Head Gehl Forage Wagon Badger Tandem Forage Wagon

JD 2450 7 Btm. Plow JD F-145 5 Btm. Plow JD 845 3 Btm. 2 Way Plow JD 10 KBA Disk 10' Culta Packer 12' Culta Packer Ontario Grain Drill

TILLAGE EQUIPMENT

MISC EQUIPMENT

JD 146 Loader Like New JD Grapple Fork for 146 Loader

Woods 10' Rotary Woods R.M. 48 Rotary 3

Haban Corn Sheller 3 ot JD #54 Rotary Like New Sauder Loader Like New

NEW EQUIPMENT SPECIAL

Hesston 2000 100 Harvester w/2 Row Head w/Hydraulic Sharpener

\$7500

OTHER NEW EQUIPMENT

1710 11' Mulch Tiller \$5500.00 \$5150.00 Landoll 7 Shank Tiller Allied 8x51 Grain Auger

PIKEVILLE EQUIPMENT, INC.

R.D. 2, Oley, PA Phone: 215-987-6277

Berks County's Full Line John Deere Dealer-Serving the Oley Valley 46 years 1936-1982

Tandem, engine-mounted 18 4 gpm/2,538 psi (69 7 lpm/175 bar)

Cat II, with linkage stabilizers

Hydrostatic power steering

24.3 gal (92 lit) 9 qt (8 5 lit) including filter

5,732 lb (2,600 kp) at hitch point

1-2-3 double-acting valves, lever coupler

112 x 24

12 4 x 24

184 x 30

169 x 34



NEW D7807

Deutz Performance and Economy in the 70-to-80 Hp range!

Featuring the Longer stroked 913 Deutz diesel. Nonturbocharged. **Best combination for** utility tractors: more flexibility, instant power at all speeds, no turbo lag or "dead spots" in the power range. Will not "wet stack" under prolonged light loads. Longer engine life with fewer repairs.



D 7807 specifications -- a mid-size tractor that really measure's up! Deutz Transfermatic, open center

Horsepower

Engine Model

Cylinders Bore/stroke Displacement

Rated speed Clutch

Transmission

Speeds Speed range Gear synchronization Range synchronization

Brakes

Differential lock

Parking

Power-take-off Speed (at engine speed) 73 pto (manufacturer's rating)

Deutz F4L 913, direct air-cooled diesel

4 02 x 4 92 m (102 x 125 mm) 249 cu in (4085 ccm)

2,400 rpm

Dual, dry disc Deutz TW 56 20

12 forward, 4 reverse, triple range 3 to 18 6 mph (2 16 to 30 kmh) All, column-mounted shift

Mechanical, foot-operated Externally-mounted, double drum

Hydraulically-actuated expanding shoe Independent, hand-operated

Independent, dual-speed 1 1/8 in 6-spline single shaft 540 (at 2,025 rpm), 1000 (at 2,170 rpm)

Hydraulic system Pumps Flow/pressure

Remote

Three-point hitch

Lift capacity Steering

Capacities Fuel

Engine crankcase

Hydraulics

Tires Front

Optional front

Optional rear. Bare operating weight

Dimensions

Wheelbase Tread width 6,614 lb (3,000 kg) 7,429 lb (3 370 kg)

95 in (2,414 mm) 96 in (2,429 mm)

38 qt (36 lit

10 00 x 16

184 x 30

169 x 34

148 qt (14 lt)

60 to 80 in (1,520 to 2,020 mm) 78 in (1,990 mm) Overall width D 7807 features--combination of performance, convenience & value!

Take a close look at the new Deutz-Fahr D 7807 It's loaded with features you'll

like — many you'd expect to find only on a much larger tractor Some are highlighted in the photos below - Efficient mechanical transmission. It's rugged, but quiet And efficient, as only a mechanical can be Column-mounted synchromesh shifting gives

easy operation — and maneuverability, too1 B - Famous air-cooled engine. First time we've used the popular 913 senes engine (featured in bigger DX models) to power an "07" model in the mid-size range! Larger displacement for long service life Remarkable fuel economy for lowest operating cost. And exceptional lugging ability for the toughest jobs! -Practical convenience throughout. Hinged engine hood flips up and


out of the way, for all-'round access to engine area. Short turning radius makes


the D 7807 as easy to handle as many smaller tractors **D** — Mechanically-powered front-wheel drive. Like all Deutz-Fahr tractors, the D 7807 offers the popular option of four-wheel drive (D 7807A) — with efficient, mechanical drive at the front! And now, with tread width adjustable to 60 inches, you can use Deutz-Fahr four-wheel drive for all-weather, all-crop


versatility — even in 30-inch row crops E - High-capacity hydraulic system. Powered by tandem, engine-mounted. direct-driven pumps. Gives high lifting capacity and quick response over a

wide range of applications - The name is Deutz-Fahr! The new D 7807 brings our line to nine models, including those previously known as "Deutz" tractors. Now the name is Deutz-Fahr — with the same high quality, performance and fuel efficiency













SEE AND DRIVE THIS TRACTOR AT THE FOLLOWING DEALERS:

STAUFFER DIESEL INC.

312 W. Main St. New Holland, PA 17557 (717) 354-4181

DILTS FARM EQUIPMENT

RD #2 Marion Center, PA 15759 (412) 286-9606

LONGENECKER **FARM SUPPLY** Rheems, PA 17570

(717)367-3590

REICHS FORD TRUCK & TRACTOR 8016 Reichs Ford Road

(301) 662-7622

HOOBER EQUIPMENT CO.

Rt. 301 & 300 Sudlersville, MD 21668 Frederick, MD 21701 (301) 758-1212

IVAN J. ZOOK FARM EQUIP.

Box 5 Star Route Belleville, PA 17004 (717) 935-2948

J&M MACHINERY CO.

Rt. 22 & 819 Greensburg, PA 15601 (412) 668-2276