g-Industrial Equip. Co.

ALLIS-CHALMERS

SPERRY LINEW HOLLAND

KUROTA

JAVCO NEW IDEA



TRACTORS

(2) AC 5050 1 w/loader Kubota 185 w/belly mower JD 4430D Case 450 Crawler/loader Ford 4500 w/Loader

BALERS

Farmall 340

JD 14T NH 315 w/58 thrower NH 278 w/58 thrower (2) NH 268

SKID LOADERS

NH L-445 Gas (2) NH L-775 Gas NH L-778 Dsl.

WAGONS

Hesston 30 Stackhand NH 1000 Bale **NH 1010 Bale**

SPREADERS

NI 224 NI 213 NH 365 Tank

COMBINES

JD 105 w/444 C.H. and G.H. AC M2 w/4R Hd. and 15' G.H. NH TR70 w/15' G.H. and 4R C.H. AC CII w/14' Flex Hd. ACE w/10' G.H. MF 510 Dsl. 6RN

MOWER CONDITIONERS

(2) NH 479 NH 495 (2) NH 469 NI 279 NH 1495D Hydro 12' SF NH 1469 w/Ford EnSOLD Hesston 620 windrower

FORAGE HARVESTERS

NH 717 w/1 R Head NH 880 w/2RW and WPU NH 1880 SP Cat Dsl. w/new style hds., 3RN and

JD 3960 w/2 Row hd. & WPU RAKES

Brillion Stone (2) NH 260 (2) NH 258 NH 256


(1) NI Bar NI Wheel V tandem Hitch

CORN PLANTERS

AC 4R no-til w/liq. fert. AC6R no-til air w/gran. fert. AC4R ratil w/gran. fert. IH8R Cyclo IH 4R Cyclo JD 1440 no-til White 4R no-til, air International 6R no-til

MISCELLANEOUS

JD 11' Disc Bush Hog 12' Disc AC 2300 Disc AC 60" Mower JD 25A Flail Mower Woods M5 Mower JD 5' Mower NH 442 Disc Mower JD 237 Mtd. C. Ficker NI 2R #324 C. Ficker JD Stack Shredder w/Stack Mover Speed King 41' Elevator Ontario Drill JD Grain Drill



DEUTZ

90% of all multi-cylinder air-cooled diesels in service today are Deutz

3 HP to 500 HP in Sizes From 1 Cyl. to V-12 Free Application Engineering.

Stauffer Diesel Inc.

PHONE 717-354-4181

FORAGE BOXES & RUNNING GEARS

NEW HOLLAND, PA 17557

SEE OUR ENGINE DISPLAY AT AG PROGRESS DAYS

Sales Department: Call Ed Greenleaf, Bob Carroll, or Sam Siple Service: Call Terry Greenleaf 1207 Telegraph Road, Rt. 273 Rising Sun, Md 301-658-5568 301-398-6132 215-869-3542

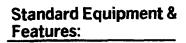
Immediate Financing Hours Mon thru, Fri. 8 to 7 Sat 8 to 4 CLOSED SUNDAY

Large Parts Inventory and Modern **Shop Facilities with Factory** trained Specialists to serve You Better.

"LOW BOTTOM LINE" SALE PRICE WHILE OUR SUPPLY LASTS

New Holland Model 8 Crop Carrier \$5000°

"TOP OF THE LINE"



- Front & Rear Unloading
- Worm Gear Drive
- Variable Speed Control
- Four Strand Steel Link Chains on Main Apron
- Wood Box
- Apron Drive-Shear Bolt
- **Protected** Safety Shutoff
- Ca 550 Roller Chain on Cross Conveyor
- Three Front End Beaters

 Wagon Box Cover (Running Gear Not Included)




New Holland Model 238 Running Gear

Standard Equipment & Features:

- 12 Ton Capacity (ASAE Rating)
- Rear Towing Hitch
- Tubular Reach with 25° Oscillation in Either Direction
- 1" Dia. Tie Rod
- Spindles 2" Reinforced
- Rear Wheel Beams Oscillate
- Independently
- Tread Width 73"
- Adjustable Wheelbase 8' to 11'
- (6" Increments)
- Adjustable Tongue • 12.5Lx15 12 Ply Tires

New Holland Model 234 Running Gear \$121700



Standard Equipment & Features:

- 8 Ton Capacity (ASAE Rating)
- Auto Steering
- Tapered Roller Bearings
- Front Spindles 2" Reinforced
- Rear Spindles 134"
- Tread Width 72"
- One-piece 1" Dia. Tie Rod
- Box Supports Adjustable for 38" & 42" Wide Beds
- Tubular Reach with 25° Oscillation in Either Direction
- Adjustable Wheelbase 8' to 11'
- (6" Increments)
- Towing Hitch for Towing Second Wagon
- Adjustable Tongue
- 11Lx15 Tires



Cross Conveyor Extension *315 Extra

SPEIRRY4> NEW HOLLAND

WAIVER OF FINANCE

UNTIL JUNE 1, 1983



ABC GROFF, INC.

STORE HOURS Mon , Tues., Wed Thurs., Fri.

Service

7-9 Sat. **Parts** 717-354-4191 717-354-4731 Sales

717-354-8004

Since 1890 110 S. Railroad Ave New Holland, PA 17557

OPEN THURSDAY AND FRIDAY UNTIL 9 P.M.

