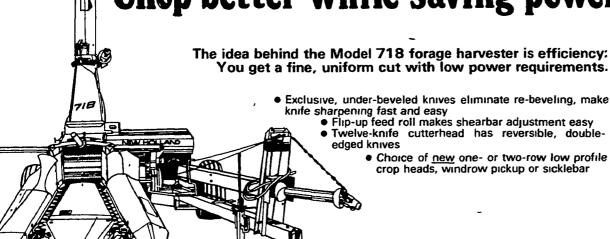
COME ON -

WE'RE READY TO DEAL ON THIS EQUIPMENT





You get a fine, uniform cut with low power requirements.

- Flip-up feed roll makes shearbar adjustment easy Twelve-knife cutterhead has reversible, double-
 - Choice of <u>new</u> one- or two-row low profile crop heads, windrow pickup or sicklebar

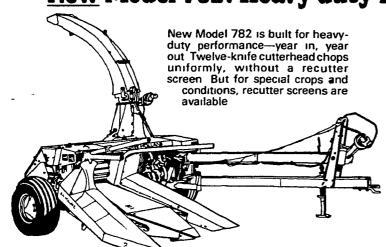
Get extra-performance features in a tractor-mounted harvester.

The Sperry New Holland Model 707 forage harvester is an economical, tractor-mounted harvester that features a rugged 9-knife cutterhead, built-in knife sharpener, extra strength all over! This highly maneuverable harvester gives

excellent traction in wet fields It's also available with windrow pickup




New Model 782: Heavy duty from hitch to spout.



Check these outstanding features:

- Exclusive under-beveled knives eliminate the need for re-beveling, make
- knife sharpening fast and easy
 Flip-up feed roll makes shearbar adjustment easy
- Choice of drivelines 540-rpm driveline that II take up to 110 PTO hp , or 1,000rpm driveline that'll handle up to 120
- Optional adjustable spout eliminates the need for spout extensions in most conditions
- Big choice of crop heads, including new one- and two-row low-profile crop heads, windrow pickup, sicklebar and one-row ear-corn snapping head

Whopper Chopper.



The Sperry New Holland Model 2100 forage harvester features a 325-hp turbocharged sixcylinder diesel engine. The 30-inch wide by 24inch diameter 12-knife cutterhead features exclusive underbeveled knives that never need rebeveling, exclusive metal detector to prevent harvester damage, and exclusive flip-up feedroll and hinged shielding for easy access. The "2100" can be ordered with a six-row cornhead or 14-ft sicklebar - both the largest in the industry. The Whopper Chopper is designed and constructed for the ultimate in capacity and durability

We've got the parts for

TWIN ROTOR

New Model 892: A real heavyweight when it comes to capacity.

The 892' is an extra-heavy-duty chopper built for big tractor horsepower It'll take up to 150 horse-power through the driveline, and can be used with tractors up to 175 horsepower

- Optional electronic metal detector—a Sperry New Holland exclusive—reduces harvester damage and can cut down on hardware disease
- Available with 12-knife or 8-knife cutterhead · Exclusive underbeveled knives never need re-
- beveling, make knife sharpening fast and easy Flip-up feed roll makes shearbar adjustment easy Big choice of crop heads, including the exclusive interchangeable 3-row crop head/windrow pick-

up, new 2-row low-profile crop head conventional windrow pickup sicklebar and ear-corn snapping heads



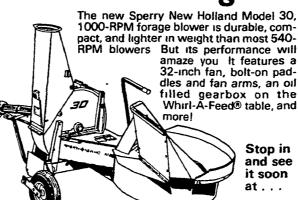
Improved reliability in a big-capacity forage blower.



The Sperry New Holland Model 28 Whirl-A-Feed® Forage Blower is designed for greater overall reliability and easier maintenance. It features:

 Heavier relubricatable bearings on the hopper drive • Easy-access lube fittings • Bolted-on fan arms . Transition clean-out door for easy fan blade adjustment and easy cleanout in case of plugging

A new dimension in silo filling.



COMBINES

5% CASH DISCOUNT ON FORAGE HARVESTER PARTS



ABC GROFF INC.

STORE HOURS Mon . Tues . Wed Thurs . Fri 7.9 Sat 7-4

Parts 717-354-4191 Sales 717-354-4731 717-354-8004

Since 1890 110 S Railroad Ave New Holland, PA 17557

OPEN THURSDAY AND FRIDAY UNTIL 9 P.M.

WAIVER of FINANCE till JAN. 1, 1982 ON NEW & USED FORAGE EQUIPMENT **ALSO INCLUDES HAY EQUIPMENT**

VISA'

17/1147

OUR TRUCKS ARE RADIO CONTROLLED