Try to find a better value baler.

310 Baler

The 14" x 18 ' Model 310 baler features 75 strokes per minute for tight, uniform bales The dependable knotter adjusts for various twine diameters Flow-Action® feeding system gives good bale shape You can choose standard or Super-Sweep pickup Trade that old baler now because we're ready to deal!

GET THE BALER YOU WANT AND CHOOSE THE TERMS TO SUIT YOUR NEEDS...

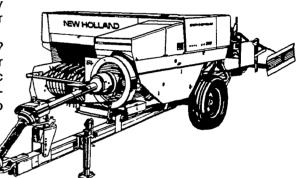
- 1. FREE FINANCE TILL JANUARY 1, 1982
- 2. 13.9% A.P.R. FOR TWO YEARS
- 3. 14.9% A.P.R. FOR THREE YEARS

Stop in and get a great deal on the Sperry New Holland Model 315 baler This 14" x 18" baler is built extra rugged to handle tough crops It's designed to work hard and give years of dependable service

Now's the time to buy because we're moving our complete stock of hay tools


Already have a new baler? Then stop in and see our Sperry New Holland automatic bale wagons and mower-conditioners They're priced to sell, too!

315 Baler



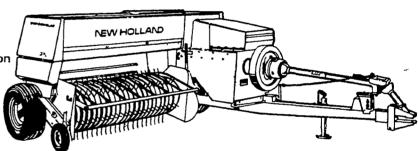
Top of the 14" x 18" line.

SEE YOUR NEAREST SPERRY NEW HOLLAND DEALER



- Designed and built for the big-volume hay growers and custom operators who -make many thousands of bales each season
- Makes ideal bales for mechanical bale handling
 Famous Super-Sweep pickup is 75 inche
- Famous Super-Sweep pickup is 75 inches wide and is offset to let today's wider tractors drive beside the windrow, not on it.
- New, improved heavy-duty knotters and twisters for trouble-free baling

The bigger the job, the happier you'll be with a Sperry New Holland baler. See the capacity of the Model 320 for yourself



Sperry New Holland Model 320 Baler.

WHEN YOU FINISH BALING, YOU'RE FINISHED LOADING.

Model 70 bale thrower

The Model 70 bale thrower fits all three 14" x 18" balers in the Sperry New Holland line It's easy to maintain and reliable in operation

And it swings up, out of the way for easy access to bale chamber, or to drop bales directly on the ground

Like all Sperry New Holland machines, the "70" is backed by a service and parts system



The new Model 75 combines reliable hydraulic drive with overall heavy-duty construction, to give you a bale thrower with unmatched durability. It fits baler Models 310, 315 and 320. It'll throw twine- or wire-tied bales that are up to 41 inches long and weigh up to 80 pounds.

For convenience, the Model 75 is equipped with an automatic wagon hitch that lets you unhitch a

full wagon without leaving your tractor seat.

And the electric control option provides fingertip bale placement control. Toggle switches
mounted on a control box next to your tractor
seat control bale direction and distance. You
have complete throwing control, even while cor-

