Tackle the toughest having conditions and come out

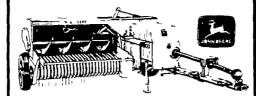
on top with a 91/4-foot **cut 1209**



Here's a mower/conditioner that's ideal when your crop and field conditions aren't The 1209 is fearless in the field because it's built strong to handle thick hay stands - yet nimble enough to float over rough terrain

JOHN DEERE 1209 MOWER/CONDITIONER

\$5843⁰⁰



JOHN DEERE 336 BALER \$4876°°

JOHN DEERE 346 BALER \$6378°°

JOHN DEERE 30 BALE EJECTOR \$1575^{\infty}

There's an 81/2-foot 660 Rake here... set up just for you



Rake all the hay laid down by a 9 foot mowe or 9 foot mower conditioner. And do a good job of it with a 660 Rake. You get five bars and rubber ball joint teeth are standard

660 RAKE W/HITCH AND JACK \$175600


660 RAKE W/FRONT GAUGE WHEEL

*1795°°

John Deere 143 Loader it can work with frontwheel-drive tractors

Ready and waiting! The veteran 143 Loader is ideally suited for the John Deere 40 and 50 hp Tractors with mechanical front wheel drive

143 LOADER with 72' **Materials Bucket**




JOHN DEERE 2040 TRACTOR 40 H.P.

\$10,725°°

JOHN DEERE

HEADQUARTERS FOR ALL YOUR FARM EQUIPMENT NEEDS

Tough soils? Ease your plowing with a light-draft John Deere



Model 2600 - 4 Bottom 18'

Spring Reset - \$6059 Model 2800 - 4 Bottom 18"

Spring Reset - *719000

Big blowing capacity for your tall silos

Send a gevser of silage to the top of 80 foot

silos with the 6500 Blower. We know you need a high capacity blower during peak storage times so we gave the 6500 a big 57-inch-diameter fan for extra blowing power

6500 FORAGE BLOWER

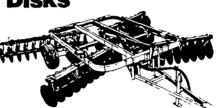
\$2016°°

How many jobs could you handle with a rear blade?



8 FT.

215 Level-Action™ Disks



Simple adjustments and tough bearings make these disks "simply tough"

MODEL 215 11'5" DEMO


\$3830°°

Meet your spring plowing needs with a 1610 Chisel Plov in stock no

Twisted shovels rip moisture absorbing grooves and blend in a soil-saving mulch to reduce runoff and resist wind

MODEL 1610 8 FT. 8 SPRING TRIP STANDARDS


550 TRAILER SPRAYER



JOHN DEERE 550 TRAILER SPRAYER 500 gallon tank - Centrifugal pump 540 RPM - 40 ft.

boom - less nozzle tips

16 A ROTARY CHOPPER



16A ROTARY CHOPPER 6 FT. CUT

415 UNIVERSAL ROTARY HOE 15'



TH448H 16' SPRING **TOOTH HARROW** 4 Section 48 Tooth



Get the fieldwork

APRIL IS DISK HARROW MONTH

RECONDITION YOUR DISK HARROW DURING THE MONTH OF APRIL AND SAVE 10% ON **PARTS & LABOR**

WITHIN 25 MILE RADIUS OF OUR STORE.

The Working Difference

John Deere parts work better because they're made for John Deere machines, not for everybody's Exactly like the originals Top quality, sure to fit no ifs, buts, or maybes See us for all your parts needs1



CALL DAVE NOW! FREE PICKUP AND DELIVERY



STORE HOURS Mon, Tues Wed Thurs Fri

Sat **Parts** Sales Service

74 717-354 4191 717 354-8004

Since 1890 110 S Railroad Ave New Holland PA 17557

717 354-4731 **OPEN THURSDAY** AND FRIDAY UNTIL 9 P.M.



ABC GROFF, INC.