## INTRODUCING THE NEW

## CHORE-TIME MEAL-TIME TM FEEDING

**STAGE I** 


**STAGE II** 

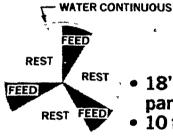
STAGE III

When they leave mother, there's no better way to get pigs started

The feeding system that keeps pace with rapidly-growing hogs

Where feed efficiency proves that programmed feeding pays off





24 HOURS

Patent Pending

• 18" diameter feed pan


• 10 feeding spaces per pan

 20 pigs per unit
 Water constantly available (from separate waterers)

• 3 feeding periods per day, 2 hours each

Water delivered into pan before feed

Use feed ration of your choice





24 HOURS


• 24" diameter feed pan

• 10 feeding spaces per pan

 20 pigs per unit
 3 feeding/watering periods per day, 2 hours each

Watering period between feeding periods

Use feed ration of your choice



per pan
24 HOURS

• 20 hogs per unit

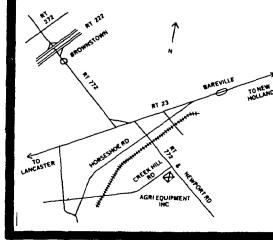
 2 feeding/watering periods per day, 3 hours each

Watering period between feeding periods

Use feed ration of your choice

## STOP IN TODAY AND SEE THE DISPLAY IN OUR SHOW ROOM

Chore-Time's MEALTIME Hog Feeding Facts and Recommendations			
Stage	I	11	111
Age (wks)	3-6	6-12	12-24
Age (wks) maximum range	2-9	5-15	9-28
Weight (lbs )	12-30	30-85	80-240
Weight (lbs ) maximum range	10-50	25-125	50-280
Space (sq. ft /pig)	15	3.0	7.0
Meals per day	3	3	2
Pan Diameter (inches)	18	24	30
Feed spaces	10	10	10
Pigs per feeder	20-25	20-25	20-25
Waterers per feeder	0	5	5
Environmental Temperature	80°-90°	70°-80°	60°-70°
Ration Protein %	20	16	13



AGRI-ÉQUIPMENT, INC. OFFERS COMPLETE SALES . INSTALLATION . SERVICE



CATTLE - HOG - POULTRY EQUIPMENT SERVING PA, NJ, NY

2754 CREEK HILL ROAD LEOLA, PA 17540 PHONE 717-656-4151

HOURS: Mon.-Fri. 7:30 AM to 4:30 PM Sat. 7:30 AM to 11:30 AM Parts Only