
Save fuel, time, moisture and soil with John Deere's Max-Emerge[™] **Conservation Planter**




John Deere's Max-Emerge Conservation Planters, available in 4-row adjustable (30- to 40-inch rows), 6-row narrow or wide, and 8-row narrow models, give you a rugged planter you can rely on in conditions like sod or stubble

Heavy-duty springs help transfer weight from the 7x7-inch frame to each planting unit to keep coulters in the ground. The coulter, fluted or ripple, cuts in a path ahead of the Tru-VeeTM opener with the cutting depth of both controlled by the depth-gauging wheels. Optional castiron firming wheels firm soil around seed in extra-tough conditions

Whether you would like to try minimum- or no tillage planting, stop in for more information on the Conservation Planters from John Deere

130-hp 4440



A beefy response to your long-term needs

The 4440 is indeed a powerful performer. But just as important, it has the strength to back up that power in the field From stem to stern, it's beefier than its predecessor. There's a bigger-displacement engine, new engine cooling system, bigger transmission/hydraulic oil cooling system, multi-pinion differential, wider final drives, and bigger drive axles These are just a few of the points we'd like to cover when you stop by the store and ask for more information on the 4440

A.B.C. GROFF, INC.

New Holland PA 717-354-4191

ADAMSTOWN EQUIPMENT INC.

Mohnton R D 2, PA (near Adamstown) 215-484-4391

CHAPMAN **EQUIPMENT CENTER**

Agway Inc Chapman, PA 215 398 2553

CLUGSTON IMPLEMENT, INC.

Chambersburg, PA 717 263-4103

J.S. COVERT & SONS

Neshanic Station, NJ 201 369 5241

OXFORD GREENLINE

Oxford, PA 215-932-2753 215-932 2754

EVERGREEN TRACTOR CO., INC.

Lebanon, PA 717 272 4641

FOSTER EQUIPMENT

SALES Elmer NJ

609 769 1535 H.R. GUTSHALL

& SONS, INC. Carlisle PA 717 249-2313

ROBERT G. HAMPTON, INC.

Shiloh, NJ 609-451 9520

The Long Green Line™



Nothing runs like a Deere®

I.G. SALES Silverdale PA 215-257 5136

DON CHESKE BROTHERS, INC. Hackettstown, NJ 201-852-4488

KERMIT K. KISTLER INC.

Lynnport, PA 215-298-2011

LANDIS BROS. INC.

Lancaster, PA 717-291-1046

ROBERT E. LITTLE INC.

Zieglerville, PA 215-287-9643

PIKEVILLE EQUIPMENT INC.

Oyster Dale Road Oley RD2 PA 215 987-6277

GEORGE V. SEIPLE & SON

Easton, PA 215 258-7146

SHOTZBERGER'S EQUIPMENT

Elm, PA 717-665-2141

TOBIAS EQUIPMENT CO., INC.

Halifax, PA 717-362-3132

WENGER IMPLEMENT, INC.

The Buck-Quarryville, PA 717-284-4141

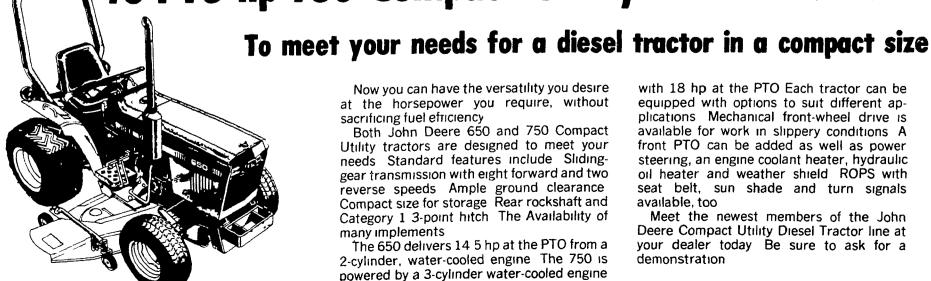
WOODHULL EQUIPMENT.

INC. Medford, NJ 609-654-2011

M.S. YEARSLEY & SONS

West Chester PA 215-696-2990

John Deere introduces the 14.5 - PTO - hp 650 and 18-PTO-hp 750 Compact Utility Diesel Tractors



Now you can have the versatility you desire at the horsepower you require, without

sacrificing fuel efficiency Both John Deere 650 and 750 Compact Utility tractors are designed to meet your needs Standard features include Slidinggear transmission with eight forward and two reverse speeds Ample ground clearance Compact size for storage Rear rockshaft and Category 1 3-point hitch The Availability of many implements

The 650 delivers 14 5 hp at the PTO from a 2-cylinder, water-cooled engine The 750 is powered by a 3-cylinder water-cooled engine

with 18 hp at the PTO Each tractor can be equipped with options to suit different applications Mechanical front-wheel drive is available for work in slippery conditions. A front PTO can be added as well as power steering, an engine coolant heater, hydraulic oil heater and weather shield ROPS with seat belt, sun shade and turn signals available, too

Meet the newest members of the John Deere Compact Utility Diesel Tractor line at your dealer today. Be sure to ask for a demonstration